


THE PROVINCE OF GAUTENG



DIE PROVINSIE GAUTENG

Provincial Gazette Extraordinary Buitengewone Provinsiale Koerant

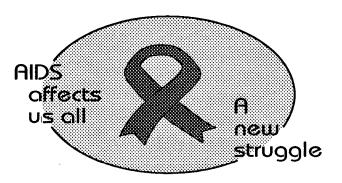
Selling price · Verkoopprys: R2,50 Other countries • Buitelands: R3,25

Vol. 8

PRETORIA, 20 SEPTEMBER 2002

No. 305

We all have the power to prevent AIDS



Prevention is the cure

AIDS HELPUNE

0800 012 322

DEPARTMENT OF HEALTH



CONTENTS

No.		Page No.	Gazette No.
	GENERAL NOTICES		
2584	Hospitals Ordinance (14/1958): Amendment: Regulations and Tariffs relating to Ambulances, 2002	. 3	305
2585	do.: Hospital Mortuary Amendment Regulations, 2002	. 9	305
2586	do.: Amendment: Regulations: Classification of and Fees Payable by Patients at Provincial Hospitals, 2002	. 13	305

GENERAL NOTICES

NOTICE 2584 OF 2002 GAUTENG PROVINCE

GENERAL EXPLANATORY NOTE:

[1	Words in bold type in square brackets indicate omissions from existing regulations.
		Words underlined with a solid line indicate insertions in existing regulations.

DEPARTMENT OF HEALTH

HOSPITALS ORDINANCE NO.14 OF 1958

AMENDMENT REGULATIONS AND TARIFFS RELATING TO **AMBULANCES, 2002**

In terms of the provisions of section 76 of the Hospitals Ordinance, 1958 (Ordinance No. 14 of 1958), the member of the Executive Council for Health hereby —

- (a) makes the following regulations; and
- (b) repeals Notice No. 7560 of 19 November 1999 with effect from 1 December 1999.

Definitions

1. In these regulations, unless the context otherwise indicates, "the Regulations" means the Regulations and tariffs relating to ambulances, promulgated by Administrator's Notice No. 646 of 29 August 1958, as amended by:

Administrator's Notice No. 907 of 15 December 1959; Administrator's Notice No. 855 of 21 August 1968;

Administrator's Notice No. 790 of 14 May 1975;

Proclamation No. 113 of 30 May 1984;

Administrator's Notice No. 906 of 1 May 1985;

Administrator's Notice No. 515 of 12 July 1989;

Administrator's Notice No. 169 of 27 March 1991; [and]

Administrator's Notice No. 69 of 6 May 1992; and

Administrator's Notice No. 252 of 16 June 1993.

Amendment of regulation 1 of the Regulations

- 2. Regulation 1 of the Regulations is hereby amended
 - (a) by inserting, before the definition of 'ambulance', the following definitions:
 - " 'advanced life support' means patient assessment, treatment, interventions and subsequent monitoring falling within the scope of practise of a registered paramedic:

'air ambulance' means an aircraft specially equipped for the care of sick or injured patients who are transported therein:

'allied health practitioner', for the purpose of the uniform patient fee schedule, means a person registered in terms of the provisions of —

- (a) the Health Professions Act, 1974 (Act 56 of 1974), as
 - (i) a clinical psychologist,
 - (ii) a physiotherapist.
 - (iii) an occupational therapist.
 - (iv) a speech and hearing therapist.
 - (v) a paramedic, or
 - (vi) other supplementary health professional, and
- (b) the Social Service Professions Act, 1978 (Act 110 of 1978), as
 - (i) a social worker:"
- (b) by inserting, after the definition of 'ambulance', the following definitions:

 " 'ambulance emergency assistant' means a person registered in terms of the provisions of the Health Professions Act. 1974 (Act 56 of 1974), as an ambulance emergency assistant:

'basic ambulance assistant' means a person registered in terms of the provisions of the Health Professions Act, 1974 (Act 56 of 1974), as a basic ambulance assistant:

'basic life support' means patient assessment, treatment, interventions and subsequent monitoring falling within the scope of practise of a registered basic ambulance assistant:

<u>'emergency medical service vehicle'</u> means a dedicated vehicle utilized in the care of a sick or injured person:"

- (c) by the substitution for the definition of 'ambulance standby service' of the following definition:
 - "'[ambulance] emergency standby service' means a service [according to] which is rendered when an [ambulance] emergency medical service yehicle and its crew are, on request, [provided available to be present] placed on standby at a specific place for the duration of any event;"
- (d) by inserting, after the definition of 'emergency standby service', the following definitions:
 - " 'externally funded patient' means a patient
 - (a) contemplated in section 32(1) of the Ordinance.
 - (b) who is a member of a medical scheme, or
 - (c) whose treatment is for the account of a national or provincial department, local authority, foreign government or an employer:

'facility fee' means the fee reflecting the overhead costs of providing the facilities in which the healthcare service is rendered:

'healthcare professional', for the purpose of the uniform patient fee schedule, means—

(a) a medical practitioner.

(b) a nursing practitioner, or

(c) an allied health practitioner:

<u>'intermediate life support'</u> means patient assessment, treatment, interventions and subsequent monitoring falling within the scope of practise of a registered ambulance emergency assistant:

'medical rescue service' means the release and/or extrication of a person requiring, or who may require, medical attention or treatment from a confined position or from a position of entrapment or other situation which threatens the health of an individual or community.

'nursing practitioner'. for the purpose of the uniform patient fee schedule, means a person registered or enrolled in terms of the provisions of the Nursing Act, 1978 (Act 50 of 1978), as—

(a) a registered nurse.

(b) a midwife.

(c) an enrolled nurse, or

(d) a nursina auxiliary:

'Ordinance' means the Hospitals Ordinance, 1958 (Ordinance No. 14 of 1958);"

- (e) by inserting, after the definition of 'patient transport vehicle', the following definitions and wording:
 - " 'professional fee' means the fee reflecting the cost of the healthcare professional rendering the healthcare service, who is on duty in the service of the hospital;

<u>'supplementary health professional'</u>, for the purpose of the uniform patient fee schedule, means a person who is registered to practise a profession referred to in —

(a) the Health Professions Act, 1974 (Act 56 of 1974),

(b) the Social Service Professions Act, 1978 (Act 110 of 1978), and

(c) the Chiropractors, Homeopaths and Allied Health Service Professions Act. 1982 (Act 63 of 1982).

other than a medical practitioner or an allied health practitioner:

<u>'uniform patient fee schedule'</u> means the schedule of patient fees developed and maintained by the Department of Health for use by all provincial departments of health, and 'UPFS' has a corresponding meaning:

'UPFS code' means the code referred to in the first column of the uniform patient fee schedule:

and any other word or expression shall have the meaning assigned thereto in section 1(1) of the Ordinance."

Substitution of regulation 8 of the Regulations

- 3. Regulation 8 of the Regulations is hereby amended by the substitution thereof of the following regulation:
 - "8. The tariff of fees for the transport of patients in an ambulance, air ambulance or any other patient transport vehicle or for an [ambulance] emergency standby service or medical rescue service [,fixed with reference to] is based on the applicable classification and tariff category [as determined] referred to in regulation 5 of the Regulations relating to the [C] classification of[,] and [F] fees payable[,] by [P] patients at [P] provincial [H] hospitals, promulgated by Administrator's Notice No. 616 of 12 June 1968, as amended, [with effect from 1 May 1993] and shall with effect from 1 November 2000, be as follows:

A. PROVINCIAL AMBULANCE AND OTHER PATIENT TRANSPORT VEHICLE

		Tariff	<u>Tariffs</u>		
Servic e	Tariff category	Ambulance per 50km or part	Patient transport vehicle per 100km		
		thereof per patient	or part thereof, per patient		
,		loaded, to the	nt where the patient wa e point where the patier		
			was off-loaded		
	HW	R110,00	R80,00		
	PH	R110,00	R80,00		
	P	R110,00	R80,00		
Patient	НЗ	R 39,00	R25,00		
Transport	H2	R 26,00	R16,00		
•	н1	R 13,00	R 8,00		
B. PROVINCIA	L AIR AMBULANCE TRANSPO	ORT			
			Tariff per patient		
	Tariff category		per flying hour or part thereof		
H1		••••	R 55,00		
H 2		***************************************	R 110,00		
13	***************************************		R 220,00		
P, P/H and HV	V	••••••	R2 200,00		
C. AMBULAN	CE STANDBY SERVICE				
R110.00 pe	r ambulance per hour or p	art thereof.			

(i) Patient transport vehicle

Per 100km or part thereof, per patient, calculated from the point where the patient is collected to the destination.

Classification	Facility fee	UPFS
category		code
HG	Free	_
HW	R80,00	<u> </u>
H1	R8,00	_
H2	R16,00	_
H3	R25,00	_
PG	Free)
P and PH (excluding externally funded patients)	R80,00	_
P and PH (externally funded patients)	R150,00	1410

(2) Ambulance transport

Per 50km or part thereof, per patient, calculated from the point where the patient is collected to the destination.

Classification category	Facility fee	UPFS code
HG	Free	
HW	R110,00	_
H1	R13,00	
H2	R26,00	
H3	R39,00	
PG	Free ·	_ [
P and PH (excluding externally funded patients) P and PH (externally funded patients):	R110,00	_
Basic life support	R242,50	1420
Intermediate life support	R300,00	1430
Advanced life support	R385,00	1440

(3) Air ambulance transport

Per flying hour or part thereof, per patient, calculated from the time of departure from to the time of arrival at base.

Classification category	Facility fee	UPFS code
HG	Free	
HW	R2 200,00	— , l
HI	R55,00	 ·
H2	R110,00	
НЗ	R220,00	
PG	Free	
P and PH (excluding externally funded patients)	R2 200,00	_
P and PH (externally funded patients)	R2 200,00	

(4) Emergency standby service

Per hour or part thereof, calculated from the time of arrival at to the time of departure from the point of standby service.

Service	Facility fee	Professional fee	UPFS code
Emergency standby Additional charge for service provided by —	R43,86		1450
general medical practitioner specialist medical practitioner		R175,44 R263,16	1451 1452
nursing practitionerallied health practitioner		R116,96 R116,96	1453 1454

(5) Medical rescue service

Per incident.

Service	Facility fee	Professional fee	UPFS code
Medical Rescue	R438,60	R657,89 R986,84 R438,62 R438,62	1460 1461 1462 1463 1464"

Substitution of regulation 9 of the Regulations.

- 4. Regulation 9 of the Regulations is hereby amended by the substitution thereof of the following regulation:
 - "9. [Ambulances] An ambulance shall be used for no other purpose than the conveyance of a sick or injured person and his <u>or her</u> relatives or friends [needed] whose presence, according to the ambulance staff, is essential for his <u>or her</u> care."

Short title and commencement

5. These regulations shall be called the amendment regulations and tariffs relating to ambulances, and shall be deemed to have come into operation on 1 November 2000.

NOTICE 2585 OF 2002

GAUTENG PROVINCE

GENERAL EXPLANATORY NOTE:

[]	Words in bold type in square brackets indicate omissions from existing regulations.
		Words underlined with a solid line indicate insertions in existing regulations.

DEPARTMENT OF HEALTH

HOSPITALS ORDINANCE NO.14 OF 1958

HOSPITAL MORTUARY AMENDMENT REGULATIONS, 2002

In terms of the provisions of sections 9 and 76 of the Hospitals Ordinance, 1958 (Ordinance No. 14 of 1958), the Member of the Executive Council for Health hereby makes the following regulations.

Definitions

 In these regulations, unless the context otherwise indicates, "the Regulations" means the Hospital Mortuary Regulations promulgated by Administrator's Notice No. 372 of 3 April 1968, as amended by:

Administrator's Notice No. 343 of 1 August 1990; Administrator's Notice No. 42 of 23 January 1991; Administrator's Notice No. 170 of 27 March 1991; [and] Administrator's Notice No. 70 of 6 May 1992; and Administrator's Notice No. 251 of 16 June 1993.

Substitution of regulation 1 of the Regulations

- 2. Regulation 1 of the Regulations is hereby amended by the substitution thereof of the following regulation:
 - "1. In these regulations, unless the context otherwise indicates [,every word and expression has the meaning assigned thereto in subsection (1) of section one of the Hospitals Ordinance, 1958 (Ordinance No. 14 of 1958).] —

'externally funded patient' means a patient —

- (a) contemplated in section 32(1) of the Ordinance.
- (b) who is a member of a medical scheme, or
- (c) whose treatment is for the account of a national or provincial department.

 local authority, foreign government or an employer:

'level 1 hospital' means a hospital where no specialist services are rendered but basic diagnostic and therapeutic facilities are available:

<u>'level 2 hospital'</u> means a hospital which meets the criteria for a level 1 hospital and which has a general surgeon and at least one of the following basic specialities: Internal Medicine, Paediatrics and Gynaecology and Obstetrics:

<u>'level 3 hospital'</u> means a hospital which meets the criteria for a level 2 hospital and which has five or more sub-specialities or less common specialities:

'Ordinance' means the Hospitals Ordinance, 1958 (Ordinance No. 14 of 1958):

'uniform patient fee schedule' means the schedule of patient fees developed and maintained by the Department of Health for use by all provincial departments of health, and 'UPFS' has a corresponding meaning:

<u>'UPFS code'</u> means the code referred to in the first column of the uniform patient fee schedule:

and any other word or expression shall have the meaning assigned thereto in section 1(1) of the Ordinance."

Substitution of regulation 2 of the Regulations

- 3. Regulation 2 of the Regulations is hereby amended by the substitution thereof of the following regulation:
 - "2. The corpse of a person who did not die in a provincial hospital, may be admitted to the mortuary of a provincial hospital in which there are refrigeration facilities for corpses, if such admission will not, in the opinion of the [superintendent] chief executive officer of such hospital, infringe on the requirements of such hospital with regard to the accommodation of the [corpse] corpses of persons who die in such hospital."

Substitution of regulation 3 of the Regulations

- 4. Regulation 3 of the Regulations is hereby amended by the substitution thereof of the following regulation:
 - "3. [(a)(i)] [11] [In the case where] When a person who was admitted to a provincial hospital and classified as a private or private hospital patient [contemplated in Schedule A] in terms of regulation 5 of the Regulations[,] relating to the [C] classification of [,] and [F] fees payable by [,P] patients at [P] provincial [H] hospitals, promulgated by Administrator's Notice No. 616 of 12 June 1968, as amended, dies in that hospital and that corpse is accommodated in the mortuary of that hospital for longer than 24 hours after a medical certificate in respect of death [/] or still birth has been issued or a [post mortem] post-mortem examination has been carried out, [an amount equal to the tariff in terms of regulation 9, read with Schedule B, of the aforesaid Regulations, applicable to a private out-patient at a regional or academic hospital] fees shall be [recovered] levied by the superintendent-aeneral for each 24 hours or part thereof [by the Deputy Director-General] for such accommodation longer than 24 hours, as follows:
 - (a) The corpse of a private and private hospital patient, excluding an externally funded patient: an amount equal to the amount payable by a private outpatient at a level 3 hospital in terms of regulation 9 of the aforementioned regulations; and
 - (b) the corpse of an externally funded patient at a level 1 and level 2 hospital: R70,18 (UPFS code 0710); and (ii) level 3 hospital: R84.21 (UPFS code 0710).
 - [(ii)][2] For the purposes of subregulation [(a)(i)] [1] the medical certificate in respect of death [/] or still birth, or [post mortem] post-mortem examination of such person who died on a public holiday or the preceding day, or on a Friday, Saturday or Sunday shall be deemed to have been issued or carried out, as the case may be, at 07:00, on the day immediately following that public holiday or Sunday.
 - [(b)](3) In the case of the corpse of a person contemplated in regulation 2, the following fees shall be levied by the [Deputy Director-General] superintendent-aeneral:
 - [(i)](a) [An amount equal to the amount payable by a private out-patient at a regional or academic hospital in terms of regulation 9 of the Regulations relating to, and Fees payable by, Patients at Provincial Hospitals, in respect of For each 24 hours or part thereof that the corpse is accommodated in the mortuary of a [provincial hospital] ___
 - level 1 and level 2 hospital: R70,18(UPFS code 0710); and
 - level 3 hospital: R84,21 (UPFS code 0710). (ii)

[(ii)](b) An amount equal to the amount referred to in [subregulation (b)(i)] paragraph (a)(i) or (ii), as the case may be, in respect of the performance of a [post mortem] post-mortem examination."

Insertion of regulation 4 of the regulations

- 5. The following regulation is hereby inserted in the regulations after regulation 3:
 - "4. The following fees shall be levied by the superintendent-general when a cremation certificate is issued:
 - (1) In the case of the corpse of a patient classified in terms of regulation 5 of the regulations referred to in regulation 3(1) as—
 - (a) a hospital patient, a private or private hospital patient, excluding an externally funded patient: an amount equal to the amount payable by a private outpatient at a level 3 hospital; and
 - (b) an externally funded patient at a
 - (ii) level 1 and level 2 hospital : R70,18 (UPFS code 0720); and (iii) level 3 hospital : R84,21 (UPFS code 0720).
 - (2) In the case of the corpse of a person contemplated in regulation 2: an amount equal to the amount referred to in subregulation 1(b)(i) or (ii), as the case may be."

Short title and commencement

6. These regulations shall be called the Hospital Mortuary Amendment Regulations, and shall be deemed to have come into operation on 1 November 2000.

NOTICE 2586 OF 2002

GAUTENG PROVINCE

GENERAL EXPLANATORY NOTE:

1]	Words in bold type in square brackets indicate omissions from existing regulations.
	_	Words underlined with a solid line indicate insertions in existing regulations.

DEPARTMENT OF HEALTH

HOSPITALS ORDINANCE NO.14 OF 1958

AMENDMENT REGULATIONS RELATING TO THE CLASSIFICATION OF AND FEES PAYABLE BY PATIENTS AT PROVINCIAL HOSPITALS, 2002

In terms of the provisions of sections 9, 29, 36, 38 and 76 of the Hospitals Ordinance, 1958 (Ordinance No. 14 of 1958), the Member of the Executive Council for Health hereby —

- (a) makes the following regulations; and
- (b) repeals -
 - (i) Notice No. 3210 of 21 May 1999 with effect from 21 May 1999;
 - (ii) Notice No. 7560 of 19 November 1999 with effect from 1 December 1999; and
 - (iii) Notice No. 7867 of 13 November 2000 with effect from 1 November 2000.

Definitions

1. In these regulations, unless the context otherwise indicates, "the Regulations" means the Regulations relating to the classification of and fees payable by patients at provincial hospitals, promulgated by Administrator's Notice No. 616 of 12 June 1968, as amended by:

Administrator's Notice No. 1008 of 25 September 1968;

Administrator's Notice No. 853 of 6 August 1969;

Administrator's Notice No. 929 of 26 June 1973;

Administrator's Notice No. 341 of 17 March 1976;

Administrator's Notice No. 725 of 18 June 1980;

Administrator's Notice No. 767 of 1 July 1981;

Administrator's Notice No. 342 of 17 March 1982;

Administrator's Notice No. 490 of 21 March 1984;

Administrator's Notice No. 936 of 13 June 1984;

Administrator's Notice No. 1009 of 27 June 1984;

Administrator's Notice No. 1147 of 11 July 1984;

Administrator's Notice No. 454 of 27 February 1985;

Administrator's Notice No. 653 of 27 March 1985;

Administrator's Notice No. 415 of 26 February 1986;

Administrator's Notice No. 996 of 1 July 1987;

Administrator's Notice No. 1979 of 30 December 1987;

Administrator's Notice No. 646 of 1 June 1988:

Administrator's Notice No. 502 of 28 June 1989;

Administrator's Notice No. 44 of 31 January 1990;

Administrator's Notice No. 344 of 1 August 1990;

Administrator's Notice No. 171 of 27 March 1991;

Administrator's Notice No. 71 of 6 May 1992:

Administrator's Notice No. 250 of 16 June 1993; [and]

Administrator's Notice No. 551 of 22 December 1993; and

Notice No. 233 of 10 September 1996:

Amendment of regulation 1 of the Regulations

- 2. Regulation 1 of the Regulations is hereby amended
 - (a) by inserting, after the definition of 'admitting officer', the following definitions:
 - " <u>'allied health practitioner'</u>, for the purpose of the uniform patient fee schedule, means a person registered in terms of the provisions of —
 - (a) the Health Professions Act, 1974 (Act 56 of 1974), as
 - (i) a clinical psychologist,
 - (ii) a physiotherapist.
 - (iii) an occupational therapist.
 - (iv) a speech and hearing therapist.
 - (v) a paramedic, or
 - (vi) other supplementary health professional, and
 - (b) the Social Service Professions Act, 1978 (Act 110 of 1978), as—
 (ii) a social worker:

<u>'ambulatory procedure'</u> means a procedure perfomed by a healthcare professional in a procedure room:

'Ana Grp' means anaesthetic aroup:"

- (b) by inserting, after the definition of 'applicant', the following definition:
 "boarder', in relation to an externally funded patient, means a resident child, a lodger or a patient companion;"
- (c) by inserting, after the definition of 'exempted patient', the following definitions:
 - " 'externally funded patient' means a patient --
 - (a) contemplated in section 32(1) of the Ordinance.
 - (b) who is a member of a medical scheme, or
 - (c) whose treatment is for the account of a national or provincial department, local authority, foreign government or an employer:

'facility fee' means the fee reflecting the overhead costs of providing the facilities in which the healthcare service is rendered:"

- (d) by the substitution for the definition of 'foreign patient' of the following definition:
 - " 'foreign patient' means a person from outside the borders of the Republic of South Africa including <u>a</u> foreign tourist[s] or an employee of a

foreign [company] employer visiting the [RSA] Republic of South Africa but excluding [the following:] =

- [(i) citizens of TBVC countries;]
- [(ii)] (a) an immigrant[s] permanently resident in the [RSA] Republic of South Africa, but who [have] has not attained citizenship;
- [(iii)] (b) a foreigner[s] with a temporary residence or work permit[s]; and
- (c) a citizen of a member country of the Southern African Development Community, namely Angola, Botswana, Democratic Republic of Congo. Lesotho, Malawi, Mauritius, Mozambiaue, Namibia, Sevchelles, Swaziland, Tanzania, Zambia and Zimbabwe, who enters the Republic of South Africa illeaally;"
- (e) by inserting, after the definition of 'foreign patient', the following definition:
 - " 'healthcare professional', for the purpose of the uniform patient fee schedule, means —
 - (a) a medical practitioner.
 - (b) a nursina practitioner, or
 - (c) an allied health practitioner:"
- by inserting, after the definition of 'hospital patient', the following definition: " <u>'Image Grp' means imaaina aroup:</u>"
- (g) by the substitution for the definition of 'medical scheme' of the following definition:
 - " 'medical scheme' means any medical scheme [as defined] reaistered in terms of section [1] 24(1) of the Medical Schemes Act, [1967(Act 72 of 1967)] 1998 (Act 131 of 1998);"
- (h) by inserting, after the definition of 'month', the following definitions:
 - 'nursing practitioner', for the purpose of the uniform patient fee schedule. means a person registered or enrolled in terms of the provisions of the Nursing Act. 1978 (Act 50 of 1978), as —

(a) a reaistered nurse.

(b) a midwife.

(c) an enrolled nurse, or

(d) a nursina auxiliary:

'Oral Grp' means oral health procedure group:"

- by the substitution for the definition of 'patient companion' of the following definition:
 - " 'patient companion' means a family member or an acquaintance of a patient who accompanies that patient without any reason to a hospital and requires accommodation because he or she has no other refuge;"
- by inserting, after the definition of 'private patient', the following definitions:
 - " 'procedure room' means a facility where simple procedures requiring limited instrumentation and drapery, minimum nursing input and no general angesthetic are carried out, no sophisticated monitoring is required but resuscitation equipment must be available:

'Proc Grp' means ambulatory and theatre procedure aroup:

'professional fee' means the fee reflecting the cost of the healthcare professional rendering the healthcare service, who is on duty in the service of the hospital;"

- (k) by the substitution for the definition of 'scale of benefits' of the following definition:

 "'scale of benefits' means the tariffs determined by the [Representative association of Medical Schemes]

 Board of Healthcare Funders of Southern

 Africa [In terms of the Medical Schemes Act, 1967];"
- (I) by inserting, after the definition of 'scale of benefits', the following definitions:
 - "supplementary health professional", for the purpose of the uniform patient fee schedule, means a person who is registered to practise a profession referred to in—
 - (a) the Health Professions Act, 1974 (Act 56 of 1974).
 - (b) the Social Service Professions Act, 1978 (Act 110 of 1978), and
 - (c) the Chiropractors, Homeopaths and Allied Health Service Professions Act, 1982 (Act 63 of 1982).
 - other than a medical practitioner or an allied health practitioner:

<u>'supplementary health treatment'</u> means treatment given by an allied health practitioner:"

(m) by inserting, after the definition of 'theatre', the following definition and wording: "uniform patient fee schedule' means the schedule of patient fees developed and maintained by the Department of Health for use by all provincial departments of health, and 'UPFS' has a corresponding meaning:

and any other word or expression shall have the meaning assigned thereto in section 1(1) of the Ordinance."

Amendment of regulation 9 of the Regulations

- 3. Regulation 9 of the Regulations is hereby amended
 - (1) by the substitution for subregulation(1) of the following subregulation:
 - "(1) Subject to regulation 5 (3) fees shall be levied at the tariffs [according to the scale of benefits, or as determined by the Premier, and as] prescribed in Schedule B hereto, and shall be charged and collected by the superintendent-general in respect of every patient at, in or from a hospital and shall be paid before or at the commencement of such treatment, except fees
 - (a) prescribed at a daily tariff, excluding an amount referred to in regulation [(4)] 4 (1) (b) (ii); and
 - (b) in respect of an [out-patient] <u>outpatient</u> who has been classified as a full-paying patient in terms of section 32 of the Ordinance and regulation 5: Provided that, if the admitting officer, after due inquiry, is satisfied that the patient concerned, or in the case of a dependant, the person upon whom he <u>or she</u> is dependant, is unable to make such payment before or at the commencement of the treatment and that, in the best interest of the patient, the treatment should not be deferred, the admitting officer shall authorize payment to be made after the commencement of the treatment."

- (2) by the substitution for subregulation (2) of the following subregulation:
 - " (2) The tariffs of fees referred to in subregulation (1), are inclusive, except the supply
 - (a) to a private patient, including an externally funded private patient, admitted to a hospital, including an academic hospital [—], of any
 - (i) [of any] medical or dental service;
 - (ii) **lof anyl** blood transfusion service:
 - (iii) [of any] pathological examination or service;
 - (iv) [of any such] medicine, dressing, orthopaedic or surgical appliance, prosthesis, non-pharmaceutical item or any supplementary health service which has not been made available by the superintendent-general for supply to that patient;
 - (b) to a private hospital patient, excluding an externally funded private hospital patient, admitted to an academic hospital [—], of any
 - (i) [of any] blood transfusion service;
 - (ii) [of any] pathological examination or service;
 - (iii) **[of any]** medicine, dressing, orthopaedic or surgical appliance, prosthesis, non-pharmaceutical item**[s]** or any supplementary health service which has not been made available by the superintendent-general for supply to that patient;
 - (iv) [of any] professional services;
 - - (i) [of any] blood transfusion service;
 - (ii) [of any] pathological examination or service;
 - (iii) **[of any]** medicine, dressing, orthopaedic or surgical appliance, prosthesis, non-pharmaceutical item or any supplementary health service which has not been made available by the superintendent-general for supply to that patient;
 - (d) to an externally funded private hospital patient admitted to a hospital, including an academic hospital, of any—
 - (i) blood transfusion service:
 - (ii) pathological examination or service:
 - (iii) medicine, dressing, orthopaedic or surgical appliance, prosthesis, non-pharmaceutical item or any supplementary health service which has not been made available by the superintendent-general for supply to that patient:
 - (iv) professional services:
 - [(d)][e) to a private, private hospital and a hospital patient, of orthotic or [prothetic] prosthetic aids which [has] have not been made available by the superintendent-general for supply to [those] that patient[s]; and
 - [(e)][f] to a <u>South African National</u> Defence Force patient [(HW)] <u>referred</u> to in regulation 5(3), of services which have not been made available by the superintendent-general for supply to that patient."

- (3) by the substitution for subregulation (3) of the following subregulation:
 - "(3) The minimum charge per day for [an] a private and private hospital inpatient shall [be equal to the tariff for a full day: Provided that:]
 - (a) [the day of admission and the day of discharge together shall be reckoned as one day; and] in the case of
 - (i) an externally funded patient who is admitted to a ward other than a high care or intensive care ward, and
 (ii) a patient who is not an externally funded patient.

be equal to the applicable tariff for a full day: Provided that the day of admission and the day of discharge shall together be reckoned as one day: and

- (b) in the case of an externally funded patient who is admitted to a high care or intensive care ward, be equal to the applicable tariff for twelve hours.
- [(b)](c) [if] If a patient referred to in paragraph (a) and (b) is hospitalized in different wards on the same day, the [day fees] fee shall be calculated according to the tariff applicable to the ward [where] in which [that] the patient [is at 23:59 on] spent the greater part of [the] that day [in question]."
- (4) by the substitution for subregulation (4) of the following subregulation:
 - " (4) In Schedule B to these Regulations, unless the context otherwise indicates
 - (a) 'level 1 hospital' means a hospital where no specialist services are rendered but basic diagnostic and therapeutic facilities are available:
 - [(a)](b) '[community] level 2 hospital' means a hospital [where a continuous specialist service is not rendered in the main medical disciplines,] which meets the criteria for a level 1 hospital and which has a general surgeon and at least one of the following basic specialities: Internal Medicine, [Surgery,] [Pediatrics] Paediatrics[,] [Orthopaedics] and Gynaecology and Obstetrics;
 - [(b)](c) '[regional] level 3 hospital' means a hospital [where a continuous specialist service in the main medical disciplines referred to in paragraph (a) is rendered, or those specialist services determined by the superintendent-general] which meets the criteria for a level 2 hospital, and which has five or more sub-specialities or less common specialities."

Amendment of Schedule A to the Regulations

4. Schedule A to the Regulations is hereby amended by the substitution thereof of the following schedule:

"SCHEDULE A

CLASSIFICATION AND TARIFF CATEGORIES BASED ON INCOME AND STATUS

Status			Hospital patients	s		Private patients			
	Exempted		Pa	rt-paying		Exempted	Private	Private Hospital	
l	HG	HW	H1	H2	H3	PG	P	PH	
		regulation 5 (3)	has a yearly income of —	of more than —	contemplated in regulation 3 (4) (a) or an applicant who has a yearly income of more than —	An exempted patient (classified in terms of section 36 of the Ordinance)	1. An applicant who is treated by a private medical practitioner, irrespective of his/her income or assets 2. An externally funded patient who is treated by a private medical practitioner 3. An applicant contemplated in regulation 3 (4) (b) or 4 who is treated by a private medical practitioner 4. A foreign patient, excluding an externally funded foreign patient, who is treated by a private medical practitioner 5. An applicant who has a yearly income of more than —	1. An applicant who is classified as a private patient at an academic hospital in terms of paragraph 5 of category P who is treated by a medical practitioner in the service of that hospital 2. An externally funded patient who is treated by a medical practitioner in the service of that hospital 3. An applicant contemplated in regulation 3 (4) (b) or 4 who is treated by a medical practitioner in the service of that hospital 4. A foreign patient, excluding an externally funded foreign patient, who is classified as a private patient in terms of paragraph 4 of category P who is treated by a medical practitioner in the service of that hospital	
Individual			Not more than R20 000 or with assets of not more than R84 000	R20 000 but not more than R26 000 or with assets of more than R84 000 but not more than R116 000	R26 000 but not more than R39 000 or with assets of more than R116 000 but not more than R175 000		R39 000 or with assets of more than R175 000		
Family Unit			than R148 000	R32 000 but not more than R45 000 or with assets of more than R148 000 but not more than R213 000	R45 000 but not more than R60 000 or with assets of more than R213 000 but not more than R287 000		R60 000 or with assets of more than R287 000*	·	

Amendment of Schedule B to the Regulations

5. Schedule B to the Regulations is hereby amended by the substitution thereof of the following schedule:

"SCHEDULE B

TARIFF OF FEES

CLASSIFICATION CATEGORY	TARIFF CATEGORY							OTHER COSTS		
		IN-PATIENTS			OUTPATIENTS					
-	Level 1 Hospital	Level 2 Hospital	Level 3 Hospital	Level 1 Hospital	Level 2 Hospital	Level 3 Hospital	Community Health Centre	Primary Health Care Clinic	Mobile Clinic, temporary visiting point and house calls	All Hospitals
HG	Exempted	Exempted	Exempted	Exempted	Exempted	Exempted	Exempted	Exempted	Exempted	Exempted
HW		In accorda	nce with the tarif	is agreed upon	between the So	outh African Nati	onal Defence Force and t	he Gauteng Provincial Gov	emment in terms of regulation	on 5(3)
H1	R21 per admission	R21 per admission	R26 per admission	R8 per visit	R8 per visit	R13 per visit	Free	Free	Free	As per item 7 (e) and (j) of annexure 2 to this Schedule
H2	R101 per admission	R101 per admission	R129 per admission	R16 per visit	R16 per visit	R26 per visit	Free	Free	Free	
Н3	R152 per admission	R152 per admission	R194 per admission	R25 per visit	R25 per visit	R39 per visit	Free	Free	Free	Journal of the state of the sta
PG	Exempted	Exempted	Exempted	Exempted	Exempted	Exempted	Exempted	Exempted	Exempted	Exempted
and PH (excluding externally funded eattents)	R292 per day	R292 per day	R373 per day	R40 per visit	R40 per visit	R55 per visit	Free	Free	Free	As per item 1 to 9 of Annexure 2 to this Schedule
P and PH (externally funded patients)			In accor	dance with the	tariffs in the Un	iform Patient Fed	e Schedule (Annexure 1 t	o this Schedule)		As per item 6, 7(c), 7(e) and 9 of Annexure 2 to this schedule

NOTE:

- (a) Outpatient fees in respect of outpatients, excluding externally funded outpatients, receiving certain therapeutic exercises / group therapy are payable once per month, irrespective of the number of attendances at double the outpatient tariff for a level 3 hospital.
- (b) Private patients, excluding externally funded patients, who are specifically referred for one or more special services as determined by the superintendent-general from time to time, are exempted from the payment of the outpatient fee if no further treatment/examination is received at the hospital. Only the services must be paid for, except in the case of after-hours visits, where 50% of the outpatient tariff is payable additional to the service.
- (c) The admission fee applicable to hospital patients is payable per 30 days or part thereof.
- (d) Only South African citizens are entitled to free primary health care services, with the exception of -
 - (I) members of medical schemes and their registered dependants; and
 - (ii) persons who prefer to be treated by a medical practitioner of their choice instead of a medical practitioner in the service of that health care facility."

INSERTION OF ANNEXURE 1 TO SCHEDULE B

6. Annexure 1 to Schedule B is hereby inserted after Schedule B.

"ANNEXURE 1 TO SCHEDULE B

UPFS 2000 FEE SCHEDULE

Code	Description	Basis	Professional Fee		Facility Fee	
		BO312		Level 1	level 2	Level 3
01	Anaesthetics		·	†	 	·
0111	Anaesthetics, Ana Grp A - General medical practitioner	Procedure	R 84.85			
0112	Anaesthetics, Ana Grp A - Specialist medical practitioner	Procedure	R 127.27			
0121	Anaesthetics, Ana Grp B - General medical practitioner	Procedure	R 143.89			
0122	Anaesthetics, Ana Grp B - Specialist medical practitioner	Procedure	R 215.83			
0131	Anaesthetics, Ana Grp C - General medical practitioner	Procedure	R 419.98			
0132	Anaesthetics, Ana Grp C - Specialist medical practitioner	Procedure	R 629.97			
02	Confinement					-
0210	Confinement - Facility Fee	Incident		R 2535.61	R 2 535.61	R 3 042.74
0211	Confinement - General medical practitioner	Incident	R 886.05			
0212	Confinement - Specialist medical practitioner	Incident	R 1 134.47			
0213	Confinement - Nursing practitioner	Incident	R 896.32			
03	Dialysis					
0310	Haemodialysis - Facility Fee	Day	·	R 570.18	R 570.18	R 684.21
0311	Haemodialysis - General medical practitioner	Day	R 463.68			
0312	Haemodialysis - Specialist medical practitioner	Day	R 695.61			
0320	Peritoneal dialysis - Facility Fee	Day		R 114.04	R 114.04	R 136.84
0321	Peritoneal dialysis - General medical practitioner	Day	R 136.67			
0322	Peritoneal dialysis - Specialist medical practitioner	Day	R 136.67			
04	Examinations					
0410	Examination - Facility Fee	Report		R 53.73	R 53.73	R 64.47
0411	Examination - General medical practitioner	Report	R 102.36			
0412	Examination - Specialist medical practitioner	Report	R 153.51			
05	lmaging					
0510	Radiology, Image Grp A - Facility Fee	Procedure		R 28.83	R 28.83	R 34.60
0511	Radiology, Image Grp A - General medical practitioner	Procedure	R 46.51			

Code	Description	Basis	Professional Fee	Facility Fee		
	Padiology Image Cm A			level l	Level 2	Level 3
0512	Radiology, Image Grp A - Specialist medical practitioner	Procedure	R 67.46	· · · · · · · · · · · · · · · · · · ·		<u> </u>
0514	Radiology, Image Grp A - Allied health practitioner	Procedure	R 33.73			
0520	Radiology, Image Grp B - Facility Fee	Procedure		R 71.63	R 71.63	R 85.96
0521	Radiology, Image Grp B - General medical practitioner	Procedure	R 113.27			
0522	Radiology, Image Grp B - Specialist medical practitioner	Procedure	R 166.25			
0524	Radiology, Image Grp B - Allied health practitioner	Procedure	R 83.12			
0530	Radiology, Image Grp C - Facility Fee	Procedure		R 226.64	R 226.64	R 271.97
0531	Radiology, Image Grp C - General medical practitioner	Procedure	R 205.45			
0532	Radiology, Image Grp C - Specialist medical practitioner	Procedure	R 453.83			
0540	Radiology, Image Grp D - Facility Fee	Procedure		R 662.60	R 662.60	R 795.12
0541	Radiology, Image Grp D - General medical practitioner	Procedure	R 1 141.54			
0542	Radiology, Image Grp D – Specialist medical practitioner	Procedure	R 1 472.86			
06	In-patients					
0610	In-patient General ward - Facility Fee	Day		R 530.02	R 530.02	R 636.02
0611	In-patient General ward - General medical practitioner	Day	R 62.16			
0612	In-patient General ward - Specialist medical practitioner	Day	R 79.53			
0620	In-patient High care - Facility Fee	12 hours		R 644.58	R 644.58	R 773.49
0621	In-patient High care - General medical practitioner	.12 hours	R 31.08			
0622	In-patient High care - Specialist medical practitioner	12 hours	R 39.76			
0630	In-patient Intensive care - Facility Fee	12 hours		R 1 216.64	R 1 216.64	R 1 459.97
0631	In-patient Intensive care - General medical practitioner	12 hours	R 31.08			
0632	In-patient Intensive care - Specialist medical practitioner	12 hours	R 39.76			
0640	In-patient Chronic care - Facility Fee	Day		R 427.02	R 427.02	R 512.42
0641	In-patient Chronic care - General medical practitioner	Day	R 62.16			
0642	In-patient Chronic care - Specialist medical practitioner	Day	R 79.53			
0643	In-patient Chronic care - Nursing practitioner	Day	R 42.46			
0650	Day patient ward - Facility Fee	Day		R 251.84	R 251.84	R 302.21
0651	Day patient ward - General medical practitioner	Day	R 62.16			

Code	Description	Basis	Professional Fee		Facility Fee	
	Day patient ward - Specialist			Level 1	Level 2	Level 3
0652	medical practitioner	Day	R 79.53			
0653	Day patient ward - Nursing practitioner	Day	R 42.46	···		
0660	In-patient Boarder - Facility Fee	Day		R 282.11	R 282.11	R 338.53
0663	In-patient Boarder - Nursing practitioner	Day	R 42.46			
07	Mortuary					
0710	Mortuary - Facility Fee	Day				
0720	Cremation certificate - Facility Fee	Certificate	See Administrat	or's Notice No	. 372 of 3 April 1	1968
08	Pharmaceutical					
0810	Medication fee - Facility Fee	Prescription		R 15.00	R 15.00	R 18.00
0815	Item fee	Item	Fees as prescribed for Health	d by the Meml	oer of the Exec	utive Council
09	Oral Health					
0910	Oral Care, Oral Grp A - Facility Fee	Procedure		R 25.97	R 25.97	R 31.17
0911	Oral Care, Oral Grp A - General medical practitioner	Procedure	R 32.47			
0912	Oral Care, Oral Grp A - Specialist medical practitioner	Procedure	R 48.23			
0914	Oral Care, Oral Grp A - Allied health practitioner	Procedure	R 25.98			
0920	Oral Care, Oral Grp B - Facility Fee	Procedure		R 148.11	R 148.11	R 177.74
0921	Oral Care, Oral Grp B - General medical practitioner	Procedure	R 189.39			
0922	Oral Care, Oral Grp B - Specialist medical practitioner	Procedu re	R 275.07			
0930	Oral Care, Oral Grp C - Facility Fee	Procedure		R 632.07	R 632.07	R 758.48
0931	Oral Care, Oral Grp C - General medical practitioner	Procedure	R 571.87			
0932	Oral Care, Oral Grp C - Specialist medical practitioner	Procedure	R 1 173.84			
0940	Oral Care, Oral Grp D - Facility Fee	Procedure		R 2 417.64	R 2 417.64	R 2 901.17
0941	Oral Care, Oral Grp D - General medical practitioner	Procedure	R 2 187.39			
0942	Oral Care, Oral Grp D - Specialist medical practitioner	Procedure	R 4 489.90			
10	Consultations					
1010	Outpatient Consultation - Facility Fee	Visit		R 27.66	R 27.66	R 33.20
1011	Outpatient Consultation - General medical practitioner	Visit	R 62.16			
1012	Outpatient Consultation - Specialist medical practitioner	Visit	R 79.53			····
1013	Outpatient Consultation - Nursing practitioner	Visit	R 42.46			2012

Code	Description	Basis	Professional Fee	Facility Fee		
				Level 1	Level 2	Level 3
1014	Outpatient Consultation - Allied health practitioner	Visit	R 54.11			
1020	Emergency Consultation - Facility Fee	Visit		R 41.50	R 41.50	R 49.80
1021	Emergency Consultation - General medical practitioner	Visit	R 93.25			
1022	Emergency Consultation - Specialist medical practitioner	Visit	R 119.29	***		<u>.</u>
1023	Emergency Consultation - Nursing practitioner	Visit	R 63.68			
1024	Emergency Consultation - Allied health practitioner	Visit	R 81.17			
11	Ambulatory procedures					
1110	Ambulatory Procedure, Proc Grp A - Facility Fee	Procedure		R 165.61	R 165.61	R 198.74
1111	Ambulatory Procedure, Proc Grp A - General medical practitioner	Procedure	R 108.18			
1112	Ambulatory Procedure, Proc Grp A - Specialist medical practitioner	Procedure	R 108.97			
1113	Ambulatory Procedure, Proc Grp A - Nursing practitioner	Procedure	R 73.90			
1120	Ambulatory Procedure, Proc Grp B - Facility Fee	Procedure		R 165.61	R 165.61	R 198.74
1121	Ambulatory Procedure, Proc Grp B - General medical practitioner	Procedure	R 278.74			
1122	Ambulatory Procedure, Proc Grp B - Specialist medical practitioner	Procedure	R 378.98			
1130	Ambulatory Procedure, Proc Grp C - Facility Fee	Procedure		R 165.61	R 165.61	R 198.74
1131	Ambulatory Procedure, Proc Grp C - General medical practitioner	Procedure	R 531.75			
1132	Ambulatory Procedure, Proc Grp C - Specialist medical practitioner	Procedure	R 797.40			
1140	Ambulatory Procedure, Proc Grp D - Facility Fee	Procedure		R 165.61	R 165.61	R 198.74
1141	Ambulatory Procedure, Proc Grp D - General medical practitioner	Procedure	R 1 253.21			
1142	Ambulatory Procedure, Proc Grp D - Specialist medical practitioner	Procedure	R 1 874.02			
1150	Ambulatory procedure for cosmetic reasons – Facility Fee	Procedure		R 165.61	R 165.61	R 198.74
1151	Ambulatory procedure for cosmetic reasons - General medical practitioner	Procedure	R 1 253.21			····
1152	Ambulatory procedure for cosmetic reasons - Specialist medical practitioner	Procedure	R 1 874.02			
12	Theatre procedures					
1210	Theatre Procedure, Proc Grp A - Facility Fee	Procedure		R 791.05	R 791.05	R 949.26
1211	Theatre Procedure, Proc Grp A - General medical practitioner	Procedure	R 108.18			

Code	Description	Racie	Professional Fee		Facility Fee	
Code	Pescipion -	Basis	ree	Level 1	Level 2	Level 3
1212	Theatre Procedure, Proc Grp A - Specialist medical practitioner	Procedure	R 108.97			
1220	Theatre Procedure, Proc Grp B - Facility Fee	Procedure		R 1 147.56	R 1 147.56	R 1 377.07
1221	Theatre Procedure, Proc Grp B - General medical practitioner	Procedure	R 278.74			
1222	Theatre Procedure, Proc Grp B - Specialist medical practitioner	Procedure	R 378.98			
1230	Theatre Procedure, Proc Grp C - Facility Fee	Procedure		R 2 054.10	R 2 054.10	R 2 464.92
1231	Theatre Procedure, Proc Grp C - General medical practitioner	Procedure	R 531.75			
1232	Theatre Procedure, Proc Grp C - Specialist medical practitioner	Procedure	R 797.40			
1240	Theatre Procedure, Proc Grp D - Facility Fee	Procedure		R 5 081.03	R 5 081.03	R 6 097.24
1241	Theatre Procedure, Proc Grp D - General medical practitioner	Procedure	R 1 253.21			
1242	Theatre Procedure, Proc Grp D - Specialist medical practitioner	Procedure	R 1 874.02			
1250	Theatre Procedure for cosmetic reasons - Facility Fee	Procedure		R 5 081.03	R 5 081.03	R 6 097.24
1251	Theatre Procedure for cosmetic reasons - General medical practitioner	Procedure	R 1 253.21			
1252	Theatre Procedure for cosmetic reasons - Specialist medical practitioner	Procedure	R 1 874.02			
13	Treatments_					
1310	Supplementary Health Treatment - Facility Fee	Contact		R 21.10	R 21.10	R 25.32
1314	Supplementary Health Treatment - Allied health practitioner	Contact	R 39.19			
14	Emergency Medical Service	S				
1410	Patient transport service - Facility Fee	100km				
1420	Basic life support - Facility Fee	50km				
1430	Intermediate life support - Facility Fee	50km				
1440	Advanced life support - Facility Fee	50km				
1450	Emergency standby service - Facility Fee	Hour	See Adm	inistrator's Not	ice No. 646 of 2	00
1451	Emergency standby service - General medical practitioner	Hour	August 19		110. 040 01 2	-
1452	Emergency standby service - Specialist medical practitioner	Hour				
1453	Emergency standby service - Nursing practitioner	Hour				
1454	Emergency standby service - Allied health practitioner	Hour				
1460	Medical rescue service - Facility Fee	Incident				

Code	Description	Basis	Professional Facility Fee Level 3				
1461	Medical rescue service - General medical practitioner	Incident					
1462	Medical rescue service - Specialist medical practitioner	Incident	See Administrator's Notice No. 646 of 29 August				
1463	Medical rescue service - Nursing practitioner	Incident	1958				
1464	Medical rescue service - Allied health practitioner	Incident					
15	15 Assistive devices and prostheses						
1510	Item Fee	Item	Fees as prescribed by the Member of the Executive council for Health				

Anaesthetic Groups

	-		
Intralesio	nal injection into areas of pathology e.g. keloids	Ana Grp	Proc Grp
Intralesio	nal injection into areas of pathology e.g. keloids		
00227	Special treatment of severe acne cases, including draining of cysts, expressing of comedones and/or steaming, abrasive cleaning of skin and UVR per session	Α	Α
Biopsy wi	thout suturing		
00233	First lesion	Α	Α
00234	Subsequent lesions, each.	Α	Α
00235	Maximum for multiple additional lesions.	Α	Α
00237	Deep skin biopsy by surgical incision with local anaesthetic and suturing.	Α	Α
Treatment	t of benign skin lesion by chemo-cryotherapy		
00241		A	A
00242	Subsequent lesions, each.	A	A A
00243 00244	Maximum for multiple additional lesions.	A A	Ä
	Repair of nail bed. of benign lesion by curetting under local or general anaesthesia followed by diathermy and curetting		^
or electro			
00245	First Lesion.	A	A
00246	Subsequent lesions, each	Α	Α
Removal	of malignant lesions by curetting under local or general anaesthesia followed by electrocautery		
00251	First Lesion.	A	A
00252	Subsequent lesions, each.	A	A
00255	Drainage of subcutaneous abscess onychia, paronychia, pulp space or avulsion of nail.	Α	A
00257	Drainage of major hand or foot infection: drainage of major abscess with necrosis of tissue, involving deep fascia or requiring debridement, complete excision of pilonidal cyst or sinus	Α	B .
00259	Removal of foreign body superficial to deep deep fascia (except hands).	A	A
00261	Removal of foreign body deep to deep fascia (except hands).	Α	Α
	ning for acne scarring	_	_
00271	Whole face .	В	C B
00273	Extensive.	B B	A
00275 00277	Limited . Subsequent planing of whole face within 12 months	В	В
00277	Surgical treatment for axillary hyperhidrosis.	В	В
	tment for small skin lesions		
00280	First lesion.	Α	Α
00281	Subsequent lesions (each).	A	A
00282	Maximum for multiple additional lesions.	A	Α
Laser trea	tment for large skin lesions		
00283	Limited area.	Α	Α
00284	Extensive area,	Α	В
00285	Whole face or other areas of equivalent size or larger	Α	С
Major plas	etic repair		
00289	Large skin grafts, composite skin grafts, large full thickness free skin grafts.	C	C
00290	Reconstructive procedures (including all stages) and skingraft by myocutaneous or fasciocutaneous flap	C	D
00291	Reconstructive procedures (including all stages) grafting by microvascular reanastomosis.	C	D
00292	Distant flaps: First stage.	C	C C
00293 00294	Contour grafts (excluding cost of material) Vascularised bone graft with or without soft tissue with one or more sets microvascular anastomoses	c	Đ
00294	Local skin flaps (large, complicated).	c	Č
,		-	-

Major plas	tic repair	Ana Grp	Proc Grp
00296	Other procedures of major technical nature.	С	С
00297	Subsequent major procedures for repair of same lesion.	С	В
00298	Lower abdominal dermo lipectomy.	С	С
00299	Major abdominal lipectomy with repositioning of umbilicus.	С	D
Stitching	of soft-tissue injuries		
00300	Stitching of wound (with or without local anaesthesia): Including normal after-care	Α	Α
00301	Additional wounds stitched at same session (each)	Α	Α
00302	Deep laceration involving limited muscle damage	В	В
00303	Deep laceration involving extensive muscle damage	В	В
00304	Major debridement of wound, sloughectomy or secondary suture	В	Α
00305	Needle biopsy - soft tissue	Α	Α
00307	Excision and repair by direct suture; excision nail fold or other minor procedures of similar magnitude	Α	A
00308	Each additional small procedure done at the same time	Α .	Α
00310	Radical excision of nailbed	Α	Α
00311	Excision of large benign turnour (more than5 cm).	Α	Α
00313	Extensive resection for malignant soft tissue tumour including muscle	В	В
00314	Requiring repair by large skin graft or large local flap or other procedures of similar magnitude	С	В
00315	Requiring repair by small skin graft or small local flap or other procedures of similar magnitude	С	Α
Breasts			
00317	Aspiration of cyst or tumour.	Α	Α
00319	Mastotomy with exploration, drainage of abscess or removal of mammary implant	Α	Α
00321	Biopsy or excision of cyst, benign tumour, aberrant breast tissue, duct papilloma.	Α	В
00323	Subareola cone excision of ducts or wedge excision of breast	A	В
00324	Wedge excision of breast and axillary dissection.	С	С
00325	Total mastectomy.	C	C
00327	Total mastectomy with axillary gland biopsy.	С	С
00329	Total mastectomy with axillary gland dissection.	С	D
00330	Nipple and areola reconstruction	В	В
Subcutan	eous mastectomy for disease of breast; including reconstruction but excluding cost of prosthesis		
00331	Unitateral.	С	C
00333	Bilateral.	C	Ð
00334	Removal of breast implant by means of capsulectomy: Per breast	C	С
00335	Implantation of internal subpectoral mammary prosthesis in post mastectomy patients.	С	C
Reduction	: mammoplasty for pathological hypertrophy		
00337	Unilateral.	C	С
00339	Bilateral.	С	D
Gynaecon	nastia nastia		
00341	Unilateral.	Α	В
00343	Bilateral.	В	C
Burns	•		
00351	Major Burns: Resuscitation (including supervision and intravenous therapy - first 48 hours).	В	D
00353	Tangential excision and grafting: Small.	В	В
00354	Tangential excision and grafting: Large.	Ç	С
Hands (sk			
00355	Skin flap in acute hand injuries where a flap is taken from a site remote from the injured finger or in cases of advancement flap	С	В
7000	e.g. Cutler	-	
00357	Small skin graft in acute hand injury.	C	Α
00359	Release of extensive skin contracture and or excision of scar tissue with major skin graft resurfacing	С	С
00361	Z-plasty.	В	В

Hands (sk		Ana Grp	Proc Grp			
00363	Local flap and skin graft.	В	C			
00365	Cross finger flap (all stages).	В	C C			
00367	Palmar flap (all stages).	В В	C			
00369	Distant flap: First stage.	A	В			
00371	Distant flap: Subsequent stage (not subject to general modifier 0007)	В	Č			
00373	Transfer neurovascular island flap.	В	C			
00374	Syndactyly: Separation of, including skin graft for one web. Sometime	J	Ü			
00375	Fasciotomy.	Α	Α			
00375	Fasciectomy.	A	С			
	(reduction under general anaesthetic)					
	•	Α				
00383	Scapula.	Â				
00387	Clavicle.	A	В			
00389	Humerus. Radius and/or Uina.	A	В			
0039 1 00392	Open reduction of both radius and ulna (Modifier 0051 not applicable)	A	С			
00392	Carpal bone.	Α	В			
00402	Bennett's fracture-dislocation	Α	Α			
00405	Metacarpal: Simple.	Α	Α			
	alanx: distal					
00409	Simple.	Α				
00411	Compound.	Α	Α			
Proximal	•					
00413	Simple.	Α	Α			
00415	Compound.	Α	В			
Pelvis						
00417	Closed.	В				
00417	Operative reduction and fixation.	В	D			
00413	Femur; Neck or Shaft.	Α	Ç			
00425	Patella.	Α	Α			
00429	Tibia with or without fibula.	Α	В			
00433	Fibula shaft.	Α				
00435	Malleolus of ankle.	Α	Α			
00437	Fracture-dislocation of ankle.	Α	В			
00439	Tarsal bones and Os calcis.	Α	8			
Toe phala	nx					
00443	Distal; Simple.	A	_			
00445	Compound.	Α	Α			
Other						
00447	Simple.	Α	Α			
00449	Compound.	Α	Α			
Sternum a	and/or ribs					
00451	Closed.	С				
00452	Open reduction and fixation of multiple fractured ribs for flail chest	С	С			
Spine: with or without paralysis						
00455	Cervical.	C				
00456	Rest.	С				
	sion fracture					
00461	Cervical.	С				
00101						

Compression fracture Ana Srg Poce Grg 00462 Rest C C 5pinous or transverse processes C C 00463 Cervical. C C 00464 Rest C C 00475 Percutament or Fractures C D 00473 Percutament involving large joints (includes the item for the relative brone) (this item may not be used as a modifier) C D 00473 Percutament in several place joints (includes the item for the relative brone), the several place in th		•	-		
Spinous or transverse processes	Compres	sion fracture	Ana Grp	Proc Grp	
00453 Cenvical. C C C C C C C C C			С		
Object Product Produ	Spinous	or transverse processes			
Contained Cont	00463	Cervical.	С		
00465	00464	Rest.	С		
D0473	Operatio	ns for fractures			
Part	00465	Fractures involving large joints (includes the item for the relative bone) (this item may not be used as a modifier)	С	D	
00475 Femuir, Tible, Humenus, Radius and Ulna. C C 00479 Other bones. C C 00497 Resection of bone or lumour with or without grafting. C D 00497 Resection of bone or lumour with or without grafting. C D 00498 Large bones. B C 00501 Small bones. B B 00505 Stantil bones. B C 00505 Cardiage graft. B C 00507 Removal of autogenous bone for grafting (not subject to general modifier 0005) A A Acute or chronic osteomyelitis B C 00517 Stemum: sequestrectomy and drainage: Including six weeks after-care A B 0512 Stemum: Repair of pectus excavatum. B D 00514 Stemum: Repair of pectus excavatum. B D 00515 Pelvác. B D 00521 Framuir. Proximal. B D Noes periodion. C B D	00473	, , , , , , , , , , , , , , , , , , ,	В	Α	
00475 Femur, Tible, Humenus, Redius and Ulna. C C 00479 Other bones. C C 00497 Resection of bone or lumour with or without grafting. C D 00497 Resection of bone or lumour with or without grafting. C D 00498 Large bones. B C 00501 Small bones. B C 00505 Stantil bones. B C 00505 Cardiage graft. B C 00507 Removal of autogenous bone for grafting (not subject to general modifier 0005) A A Acute or chronic osteomyelitis B C 00517 Stemum sequestrectomy and drainage: Including six weeks after-care A B Ostatotomy B D 00514 Stemum: Repair of pectus excavatum. B D 00515 Stemum: Repair of pectus excavatum. B D 00521 Enternal: Proximal. B D Nose of Pelvic. B D 00521 Chi	Bonegra	fting or internal fixation for mal- or non-union			
Other bones C C C	-		С	D	
Content Cont					
Content Cont	Bone gra	offina '			
Grafts to cysts 8 C 00439 Large bones. 8 B C 00501 Small bones. 8 B B 00503 Carlilage graft. 8 C 00505 Inter-metacarpal bone graft 8 C 00507 Removal of autogenous bone for grafting (not subject to general modifier 0005) A A Acute or chronic osteomyelitis 8 B 00512 Sternum sequestrectomy and drainage: including six weeks after-care A B Osteotomy B D 0514 Sternum: Repair of pectus excavatum. B D 00515 Sternum: Repair of pectus carinatum. B D 00516 Pekkt. B D 00521 Femoral: Proximal. B D Knee region B D 00521 Femoral: Proximal. B D Knee region B D 00521 Femoral: Proximal. B D Knee region C B 00522 Femoral: Proximal. B D Knee region C B 00523 Children. B B B 00527 Adults. B D 00528 Discossion Stephalam: Corrective for mal-union or rotation C B 00532 Rotation casteomises of the Radius, Ulna or Hum			С	D	
Content			•	_	
			R	C	
Cartilage graft		· · · · · · · · · · · · · · · · · · ·			
Inter-metacarpal bone graft					
Acute or chronic osteomyelitis 00512 Stemum sequestrectomy and drainage: Including six weeks after-care A B Osteotomy Stemum: Repair of pectus excavatum. B D 00515 Stemum: Repair of pectus excavatum. B D 00516 Pelvic. B D 00517 Pervic. B D 00521 Femoral: Proximal. B B D Neeregion C C B B D 05227 Adults. B D		· · · · · · · · · · · · · · · · · · ·	В	C	
O0512 Stemum sequestrectomy and drainage: Including six weeks after-care A B Ostetotomy O0514 Stemum: Repair of pectus excavatum. B D O0515 Stemum: Repair of pectus carinatum. B D O0521 Femoral: Proximal. B D Knee region O5232 Children B B D Knee region B B D Coliging of Children B B D Coliging of Children B B D Cological Children C B B D Cological Children C C C C C C C C C C C C C <th colspan<="" td=""><td>00507</td><td>Removal of autogenous bone for grafting (not subject to general modifier 0005)</td><td>Α</td><td>Α</td></th>	<td>00507</td> <td>Removal of autogenous bone for grafting (not subject to general modifier 0005)</td> <td>Α</td> <td>Α</td>	00507	Removal of autogenous bone for grafting (not subject to general modifier 0005)	Α	Α
Osteotomy 00514 Stemum: Repair of pectus excavatum. B D 00515 Stemum: Repair of pectus carinatum. B D 00516 Pelvic. B D 00521 Femoral: Proximal. B D Kree region 00523 Children. B B 00527 Adults. B D 00528 Os Calcis (Dwyer operation). C B 00530 Metacarpal and phalanx: Corrective for mal-union or rotation C B 00531 Multiple metalarsal C C C 00532 Rotation osleotomies of the Radius, Ulna or Humerus C C C 00533 Osteotomy, single metalarsal A A A 00534 Multiple metalarsal osteotomies. B C Exostosis Exostosis: Excision: Readily accessible sites. A A 00535 Exostosis: Excision: Less accessible sites. A A 00537 Exostosis: Excision: Less acces	Acute or	chronic osteomyelitis			
00514 Stemum: Repair of pectus excavatum. B D 00515 Stemum: Repair of pectus carinatum. B D 00516 Pelvlc. B D 00521 Femoral: Proximal. B D Kree region 00523 Children. B B 00527 Adults. B D 00528 Os Calcis (Dwyer operation). C C B 00530 Metacarpal and phalanax: Corrective for mal-union or rotation C B O C C B 00531 Rotation osteotomies of the Radius, Ulna or Humerus C	00512	Stemum sequestrectomy and drainage: Including six weeks after-care	Α	В	
00515 Stemum: Repair of pectus carinatum. B D 00516 Pelvic. B D 00521 Femorat: Proximal. B D Knee region- 00527 Adults. B B 00527 Adults. B D 00528 Os Calcis (Dwyer operation). C B 00530 Metacarpal and phalanx: Corrective for mal-union or rotation C B 00531 Potation osteotomies of the Radius, Ulna or Humerus C C C 00532 Rotation osteotomies of the Radius, Ulna or Humerus C C C 00533 Osteotorny, single metatarsal A A A 00534 Multiple metatarsal osteotomies. B C Exostosis: Exostosis: Excision: Readily accessible sites. A A 00537 Exostosis: Excision: Readily accessible sites. A B Blopsy Ostoric Readily accessible sites. A A 00539 Needle Biopsy: Other sites (no after-care), modifier	Osteotor	ny			
00515 Stermum: Repair of pectus carinatum. B D 00516 Pelvic. B D 00521 Femorat: Proximal. B D Knee region 00523 Children. B B 00527 Adults. B D 00528 Os Calcis (Dwyer operation). C B 00530 Metacarpal and phalanx: Corrective for mal-union or rotation C B 00531 Retation csteotomies of the Radius, Ulna or Humerus C C C 00532 Rotation csteotomies of the Radius, Ulna or Humerus C C C 00533 Osteotomy, single metatarsal A A A 00534 Multiple metatarsal osteotomies. B C Exostosis: Excision: Readily accessible sites. A A 00535 Exostosis: Excision: Readily accessible sites. A B 00537 Exostosis: Excision: Readily accessible sites. A A 00539 Needle Biopsy: Other sites (no after-care), modifier 000	00514	Stemum: Repair of pectus excavatum.	В	D	
No. No.	00515		В	D	
Knee region 00523 Children. B B 00527 Adults. B D 00528 Os Calcis (Dwyer operation). C B 00529 Metacarpal and phalanx: Corrective for mal-union or rotation C B 00530 Metacarpal and phalanx: Corrective for mal-union or rotation C C 00531 Rotation osteotomias of the Radius, Ulna or Humerus C C 00532 Scateotomy, single metatarsal A A 00534 Multiple metatarsal osteotomies. B C Exostosis: Excision: Readily accessible sites. A A 00537 Exostosis: Excision: Less accessible sites. A A 00539 Needle Biopsy: Spine (no after-care), modifier 0005 not applicable. A A 00540 Needle Biopsy: Other sites (no after-care), modifier 0005 not applicable. A A Dislocations 00547 Clavicle: either end. A A 00548 Shoulder. A A 00550<	00516	Pelvic.	В	D	
Children	00521	Femoral: Proximal.	В	D	
00527 Adults. Adults. B D 00528 Os Calcis (Dwyer operation). C B 00530 Metacarpal and phalanx: Corrective for mal-union or rotation C B 00532 Rotation osteotomies of the Radius, Ulna or Humerus C C 00533 Osteotomy, single metatarsal A A 00534 Multiple metatarsal osteotomies. B C Exostosis: Excision: Readily accessible sites. A A 00535 Exostosis: Excision: Less accessible sites. A B Biopsy Biopsy Needle Biopsy: Spine (no after-care), modifier 0005 not applicable. A A Obstocations Dislocation A A Obstocation:	Knee reg	ion			
00528 Os Calcis (Dwyer operation). C B 00530 Metacarpal and phalanx: Corrective for mal-union or rotation C B 00532 Rotation osteotomies of the Radius, Ulna or Humerus C C 00533 Osteotomy, single metatarsal A A 00534 Multiple metatarsal osteotomies. B C Exostosis 00535 Exostosis: Excision: Readily accessible sites. A A 00537 Exostosis: Excision: Less accessible sites. A B Biopsy 00539 Needle Biopsy: Spine (no after-care), modifier 0005 not applicable. A A 00540 Needle Biopsy: Other sites (no after-care), modifier 0005 not applicable. A A Distocation O0547 Clavicle: either end. A A 00549 Shoulder. A A 00551 Elbow. A A 00552 Wrifet. A B 00553 Perilurar trans-scaphold fracture dislocation A	00523	Children.	-		
00530 Metacarpal and phalanx: Corrective for mal-union or rotation C B 00532 Rotation osteotomies of the Radius, Ulna or Humerus C C 00533 Osteotomy, single metatarsal A A 00534 Multiple metatarsal osteotomies. B C Exostosis: Exostosis: Exostosis: Excision: Readily accessible sites. A A 00537 Exostosis: Excision: Less accessible sites. A B Biopsy 00539 Needle Biopsy: Spine (no after-care), modifier 0005 not applicable. A A 00541 Needle Biopsy: Other sites (no after-care), modifier 0005 not applicable. A A Dislocation 00547 Clavicle: either end. A A 00547 Clavicle: either end. A A 00555 Shoulder. A A 00551 Eibow. A B 00552 Wrist. A B 00555 Lunate. A B 00556 Carpo-m					
00532 Rotation osteotomies of the Radius, Ulna or Humerus C C 00533 Osteotomy, single metatarsal A A 00534 Multiple metatarsal osteotomies. B C Exostosis Exostosis: Excision: Readily accessible sites. A A 00537 Exostosis: Excision: Less accessible sites. A B Biopsy O0539 Needle Biopsy: Spine (no after-care), modifier 0005 not applicable. A A 00541 Needle Biopsy: Other sites (no after-care), modifier 0005 not applicable. A A Dislocations 00547 Clavicle: either end. A A 00549 Shoulder. A A 00551 Elbow. A A 00552 Wrist. A B 00553 Perillunar trans-scaphold fracture dislocation A B 00555 Lunate. A A 00556 Carpo-metacarpo dislocation A A			_		
00533 Osteotorry, single metatarsal A A 00534 Multiple metatarsal osteotomies. B C Exostosis: Excision: Readily accessible sites. 00535 Exostosis: Excision: Less accessible sites. A A 00537 Exostosis: Excision: Less accessible sites. A B Biopsy 00539 Needle Biopsy: Spine (no after-care), modifier 0005 not applicable. A A 00541 Needle Biopsy: Other sites (no after-care), modifier 0005 not applicable. A A Dislocations 00547 Clavicle: either end. A A 00548 Shoulder. A A 00551 Eibow. A A 00552 Wrist. A B 00553 Perilunar trans-scaphold fracture dislocation A B 00555 Lunate. A B 00556 Carpo-metacarpo dislocation A A		·	=		
Multiple metatarsal osteotomies.BCExostosis:Exostosis: Excision: Readily accessible sites.AA00537Exostosis: Excision: Less accessible sites.ABBiopsy00539Needle Biopsy: Spine (no after-care), modifier 0005 not applicable.AA00541Needle Biopsy: Other sites (no after-care), modifier 0005 not applicable.AADislocations00547Clavicle: either end.AA00549Shoulder.AA00551Elbow.AA00552Wrist.AB00553Perilunar trans-scaphold fracture dislocationAB00555Lunate.AB00556Carpo-metacarpo dislocationAA					
Exostosis: Excision: Readily accessible sites. A A 00537 Exostosis: Excision: Less accessible sites. A B Biopsy 00539 Needle Biopsy: Spine (no after-care), modifier 0005 not applicable. A A 00541 Needle Biopsy: Other sites (no after-care), modifier 0005 not applicable. A A Dislocations 00547 Clavicle: either end. A A 00549 Shoulder. A A 00551 Eibow. A A 00552 Wrist. A B 00553 Perilunar trans-scaphold fracture dislocation A B 00555 Lunate. A B 00556 Carpo-metacarpo dislocation A A					
00535 Exostosis: Excision: Readily accessible sites. A A 00537 Exostosis: Excision: Less accessible sites. A B Biopsy 00539 Needle Biopsy: Spine (no after-care), modifier 0005 not applicable. A A 00541 Needle Biopsy: Other sites (no after-care), modifier 0005 not applicable. A A Dislocations 00547 Clavicle: either end. A A 00549 Shoulder. A A 00551 Elbow. A A 00552 Wrist. A B 00553 Perilunar trans-scaphold fracture dislocation A B 00555 Lunate. A B 00556 Carpo-metacarpo dislocation A A					
District Clavicle: either end. A A A			Α	A	
Biopsy 00539 Needle Biopsy: Spine (no after-care), modifier 0005 not applicable. A A 00541 Needle Biopsy: Other sites (no after-care), modifier 0005 not applicable. A A Disiocations 00547 Clavicle: either end. A A 00549 Shoulder. A A 00551 Elbow. A A 00552 Wrist. A B 00553 Perilunar trans-scaphold fracture dislocation A B 00555 Lunate. A B 00556 Carpo-metacarpo dislocation A A		,			
Needle Biopsy: Spine (no after-care), modifier 0005 not applicable. Needle Biopsy: Other sites (no after-care), modifier 0005 not applicable. A A Distocations O0547 Clavicle: either end. A A O0549 Shoulder. O0551 Elbow. A A O0552 Wrist. O0553 Perilunar trans-scaphold fracture dislocation A B O0555 Lunate. O0556 Carpo-metacarpo dislocation A A A					
00541 Needle Biopsy: Other sites (no after-care), modifier 0005 not applicable. A A Disiocations 00547 Clavicle: either end. A A 00549 Shoulder. A A 00551 Eibow. A A 00552 Wrist. A B 00553 Perilunar trans-scaphold fracture dislocation A B 00555 Lunate. A B 00556 Carpo-metacarpo dislocation A A		Needle Bionsy: Soine (no after-care), modifier 0005 not applicable.	Α	Α	
Disiocations 00547 Clavicle: either end. A A 00549 Shoulder. A A 00551 Eibow. A A 00552 Wrist. A B 00553 Perillunar trans-scaphold fracture dislocation A B 00555 Lunate. A B 00556 Carpo-metacarpo dislocation A A					
00549 Shoulder. A A 00551 Elbow. A A 00552 Wrist. A B 00553 Perilunar trans-scaphold fracture dislocation A B 00555 Lunate. A B 00556 Carpo-metacarpo dislocation A A		ons			
00549 Shoulder. A A 00551 Elbow. A A 00552 Wrist. A B 00553 Perilunar trans-scaphoid fracture dislocation A B 00555 Lunate. A B 00556 Carpo-metacarpo dislocation A A	00547	Clavicle: either end.	Α	Α	
00552 Wrist. A B 00553 Perilunar trans-scaphold fracture dislocation A B 00555 Lunate. A B 00556 Carpo-metacarpo dislocation A A				Α	
00553 Perilunar trans-scaphold fracture dislocation A B 00555 Lunate. A B 00556 Carpo-metacarpo dislocation A A		Elbow.	Α		
00555 Lunate. A B 00556 Carpo-metacarpo dislocation A A					
00556 Carpo-metacarpo dislocation A A		·			
• • • • • • • • • • • • • • • • • • • •					
υυσον inveracerpo-printerigear and interprintering		· · · · · · · · · · · · · · · · · · ·			
	00001	metacatpo-pharatyeat and interpharatyeat (namo)		••	

		A = 0 C==	Dree Crm
Dislocation	ns ·	Ana Grp	Proc Grp
00559	Hip.	A	В
00561	Knee.	A	В
00563	Patella.	A	A
00565	Ankle.	A	В
00567	Sub-Talar dislocation.	A	В
00569	Intertarsal or Tarsometatarsal or Midtarsal.	A	В
00571	Metatarsophalangeal and interphalangeal joints (foot)	Α	Α
Operation	s for dislocations	_	•
00578	Recurrent dislocation of shoulder	В	C
00579	Recurrent dislocation of all other joints.	В	С
Capsular o			
00582	Capsulotomy or arthrotomy or biopsy or drainage of joint: Small joint (including three weeks after-care)	A	Α
00583	Capsulotomy or arthrotomy or biopsy or drainage of joint: Large joint (including three weeks after-care).	Α	В
00585	Capsulectomy digital joint.	Α	В
00586	Multiple percutaneous capsulotomies of metacarpophalangeal joints.	A	В
00587	Release of digital joint contracture.	В	В
Synovecto	omy		
00589	Digital joint.	В	В
00592	Large joint.	C	C
00593	Tendon synovectomy.	С	В
Arthrodes	is		
00597	Shoulder.	С	C
00598	Eibow.	C	C
00599	Wrist	С	C
00600	Digital joint.	C	В
00601	Hip.	C	D
00602	Knee.	С	C
00603	Ankle.	C	C
00604	Sub-talar.	C	В
00605	Stabilization of foot (triple-arthrodesis).	C	C
00607	Mid-tarsal wedge resection	С	С
Arthropla	sty	_	_
00614	Debridement large joints	В	C
00615	Excision medial or lateral end of clavicle.	В	В
00617	Shoulder: Acromioplasty.	В	C
00619	Shoulder: Partial replacement	C	D D
00620	Shoulder: Total replacement.	C B	В
00621	Elbow: Excision head of radius.	Č	C
00622	Elbow: Excision.	c	C
00623	Elbow: Partial replacement	Ċ	D
00624	Elbow: Total replacement.	В	В
00625	Wrist Excision distal end of ulna.	В	В
00626	Wrist: Excision single bone	В	Č
00627	Wrist Excision proximal row	Ċ	Č
00631	Wrist: Total replacement.	č	č
00635	Digital Joint: Total replacement. Hip: Total replacement	Č	D
006 37 006 39	Hip: Total replacement	C	D
00641	Hip: Prosthetic replacement of femoral head.	С	D
00041	Tip. 1 Tourious reputerment or remove research		

Comparison Com	Arthropia	sty	Ana Grp	Proc Grp
00545 Koise: Parliat replacement	00643	Hip: Girdlestone.	C	n
00648				
O0569 Ankle: Total replacement C C C C C Miscellane-cous (joints) O0561 Aspiration of pint or intra-articular injection (not including after-care), modifier 0005 not applicable. A A A Mutitiple Intra-articular injections for rheumatoid arthritis O0563 Firsi join. O0565 Additional (each). O0566 Additional (each). O0567 Ankleroscopy (excluding after-care), modifiers 0005 and 0013 not applicable. O0567 Ankleroscopy (excluding after-care), modifiers 0005 and opticable. Hip A A A O05670 Ankleroscopy (excluding after-care), modifiers 0005 not applicable. Hip A A A O05670 The consultation fee only should be charged when maniputation of a large joint is performed with or without local ansesthetic . A Double of the consultation fee only should be charged when maniputation of a large joint is performed with or without local ansesthetic . B B C C O0577 Knet: Collateral. D0675 Almic Collateral. B C C O0577 Knet: Collateral. B C C O0578 Knee: Collateral. B C C O0579 Knee: Collateral. B C C C D C C C C C C C C C C C C C C C				
Miscellaneous (joints) Miscellaneous (join		•		
Miscellaneous (joints) Multiple Intra-articular injections for rheumatoid arthritis Multiple Intra-articular injections for rheumatoid arthritis Multiple Intra-articular injections for rheumatoid arthritis A A A (10065 Additional (each). A A (10065 Additional (each). A A A (10066 Additional (each). A A A (10066 Additional (each). A A (10066 Additional (each). A A (10066 Additional (each). A A (10067 Additional eagle joint under general anaesthetic (not including after-care), modifier 0005 not applicable. A A (10067 Additional long big intra-care), modifier 0005 not applicable. A A (10067 Additional long big intra-care), modifier 0005 not applicable. A A (10067 Additional long big intra-care), modifier 0005 not applicable. A A (10067 Additional long big intra-care), modifier 0005 not applicable. A A (10067 Additional long big intra-care), modifier 0005 not applicable. A A (10067 Additional long big intra-care), modifier 0005 not applicable. A A (10067 Additional long big intra-care), modifier 0005 not applicable. A A (10067 Additional long big intra-care), modifier 0005 not applicable. A A (10067 Additional long big intra-care), modifier 0005 not applicable. A A (10067 Additional long big intra-care), modifier 0005 not applicable. A A (10067 Additional long big intra-care), modifier 0005 not applicable. A A (10067 Additional long big intra-care), modifier 0005 not applicable. A A (10067 Additional long big intra-care), modifier 0005 not applicable. A A (10067 Additional long big intra-care), modifier 0005 not applicable. A B B (10067 Additional long big intra-care), modifier 0005 not applicable. A B B (10067 Additional long big intra-care), modifier 0005 not applicable. A B B (10067 Additional long big intra-care), modifier 0005 not applicable. A A B B (10067 Additional long big intra-care), modifier 0005 not applicable. A A A				
Multiple intra-articular injections for rheumatoid arthritis 0663 Fiel pint A A A A A A A A A A A A A A A A A A			ь	, C
Multiple intra-articular injections for rheumatoid arthritis 0063 Fist joint. A A A C 00657 Althroscopy (excluding after-care), modifiers 0005 and 0013 not applicable. A A A C 00667 Althroscopy (excluding after-care), modifiers 0005 and 0013 not applicable. A A A 00670 The consultation fee only should be charged when maniputation of a large joint is performed with or without local anaesthetic: A B 00670 The consultation fee only should be charged when maniputation of a large joint is performed with or without local anaesthetic: A B 00673 Memiscectomy or operation for other internal derangement of knee. 9 Joint ligament reconstruction or suture 00675 Ankie: Collateral. B B C C 00677 Knee: Collateral. B C C 00677 Knee: Collateral. B B C C 00678 Knee: Collateral. B B C C 00679 Ligament augmentation procedure of knee. B D 00680 Digital joint ligament. B B B B B B B B B B B B B B B B B B B			Α	Α
00665 Additional (each). A A 00667 Arthroscopy (excluding after-care), modifiers 0005 and 0013 not applicable. A A 00670 The consultation fee only should be charged when manipulation of a large joint is performed with or without local anaesthetic: A 00673 Meniscoctory or operation for other Internal derangement of knee. B B 00675 Ankiec, Collateral. B C 00675 Ankiec, Collateral. B C 00676 Knee: Cruciale. B C 00677 Knee: Cruciale. B C 00678 Knee: Cruciale. B C 00679 Ligament augmentation procedure of knee. B D 00680 Digital joint ligament. B B Specific amputations C D 00681 Disparation of fore-arm. C D 00682 Fore-quarter amputation. C D 00683 Upper arm of ron-arm. B B 00683 Upper arm of fore-arm. A A 00683 Through thigh B C <td></td> <td></td> <td>••</td> <td>• • • • • • • • • • • • • • • • • • • •</td>			••	• • • • • • • • • • • • • • • • • • • •
00665 Additional (each). A A 00667 Arthroscopy (excluding after-care), modifiers 0005 and 0013 not applicable. A A 00670 The consultation fee only should be charged when manipulation of a large joint is performed with or without local anaesthetic: A 00673 Meniscoctory or operation for other Internal derangement of knee. B B 00675 Ankiec, Collateral. B C 00675 Ankiec, Collateral. B C 00676 Knee: Cruciale. B C 00677 Knee: Cruciale. B C 00678 Knee: Cruciale. B C 00679 Ligament augmentation procedure of knee. B D 00680 Digital joint ligament. B B Specific amputations C D 00681 Disparation of fore-arm. C D 00682 Fore-quarter amputation. C D 00683 Upper arm of ron-arm. B B 00683 Upper arm of fore-arm. A A 00683 Through thigh B C <td>00663</td> <td>First joint</td> <td>Δ</td> <td>٨</td>	00663	First joint	Δ	٨
A				
6066969 Manipulation lagoe [pint under general anaesthetic; (not including after-care), modifier 0005 not applicable: Hip		• •		
06670 The consultation fee only should be charged when manipulation of a large joint is performed with or without local anaesthetic: A 00675 Analise coloriny or operation for other internal derangement of knee. C 00675 Analke: Collateral. B C 00677 Knee: Collateral. B C 00678 Knee: Collateral. B C 00679 Ligament augmentation procedure of knee. B C 00670 Digital pint ligament. B C Specific = "purputations" C D 00682 Fore-quarter amputation. C D 00683 Through shoulder. B C 00685 Through shoulder. B B 00687 Partial amputation of the hand: One ray. A B 00688 Through thigh B C 00693 Through thigh pinit region. B C 00693 Through thigh pinit region. B C 00709 Toc. One ray. A B 007		· · · · · · · · · · · · · · · · · · ·		
06073 Meniscectoriny or operation for other internal derangement of knee. Joint ligament reconstruction or suture 06075 Ankie: Collateral. B C 00577 Knee: Collateral. B C 00578 Knee: Collateral. B C 00579 Ligament augmentation procedure of knee. B D 00580 Digital join fligament. B C Specifica amputations C D 00582 Fore-quarter amputation. C D 00583 Through shoulder. B C 00585 Upper arm or fore-arm. B B 00587 Through shoulder. A B 00589 Part of or whole of finger. A A 00581 Part of or whole of finger. A A 00583 Principh high intergon. B C 00589 Through shiph B C 00589 Through shiph B C 00701 Too. Every. A				^
Name				ъ.
00675 Ankle: Collateral. B C 00677 Knee: Collateral. B C 00678 Knee: Collateral. B C 00670 Ligament augmentation procedure of knee. B D 00680 Digital joint figament. B D Specific: arruptations Upper arm or fore-quarter amputation. C D 00683 Fore-quarter amputation. B C 00685 Upper arm or fore-arm. B C 00687 Part of or whole of finger. A A 00689 Part of or whole of finger. A A 00693 Through flighing. B C 00693 Through fligh new, through knee or Syme. B C 00703 Foe: One ray. A B 00703 Foe: One ray. A B 00704 Trans metatasial or trans tarsal. A B 00703 Foe: Cheeray. A B 00704			ь	В
00677 Knee: Culateral. B C 00678 Knee: Culater. B C 00679 Ugament augmentation procedure of knee. B D 00680 Digital joint ligament. B B Specific armutations 00682 Fore-quarter amputation. C D 00683 Through shoulder. B C 00685 Upper arm or fore-arm. B B 00685 Upper arm or fore-arm. B B 00685 Partial amputation of the hand: One ray. A B 00897 Partial amputation of the hand: One ray. A B 00893 Hindquarter amputation. B C 00695 Through hip joint region. B C 00697 Through hip joint region. B B 00698 Below knee, through knee or Syme. B B 00701 Trans metalasals or trans tarsal. A B 00705 Toe. A B Post-amputation reconstruction C C 00705 Toe. A B 00707 Knikenberg reconstruction C C 00708 Metacarpal bransfer. C D 00712 Toe to thumb transfer. C D 00712 Toe to thumb transfer. C D 00713 Electrical examilation	Joint liga			
00678 Concisite	00675	Ankle: Collateral.	В	С
Digital pint ligament. Digital pint ligam	00677	Knee: Collateral.	В	C
	00678	Knee: Cruciate.	₿	С
Name	00679	Ligament augmentation procedure of knee.	В	D
00682 Fore-quarter amputation. C D 00683 Through shoulder. B C 00685 Upper arm or fore-arm. A B 00687 Partal amputation of the hand: One ray. A A 00691 Part of or whole of finger. A A 00693 Hindquarter amputation. B D 00695 Through hip joint region. B C 00697 Through hip joint region. B B 00699 Below knee, through knee or Syme. B C 00701 Trans metatasal or trans tarsal. A B 00703 Foot: One ray. A A 00705 Toe. A A Post-amputation reconstruction C C 00706 Skin flap taken from a site remote from the injured finger or in cases of an advanced flap e.g. Cutler A B 00707 Krutenberg reconstruction C C C 00708 Skin flap taken from a site remote from the injured finger or in cases of an advanced flap	00680	Digital joint ligament.	В	В
00682 Fore-quarter amputation. C D 00683 Through shoulder. B C 00685 Upper arm or fore-arm. A B 00687 Partal amputation of the hand: One ray. A A 00691 Part of or whole of finger. A A 00693 Hindquarter amputation. B D 00695 Through hip joint region. B C 00697 Through hip joint region. B B 00699 Below knee, through knee or Syme. B C 00701 Trans metatasal or trans tarsal. A B 00703 Foot: One ray. A A 00705 Toe. A A Post-amputation reconstruction C C 00706 Skin flap taken from a site remote from the injured finger or in cases of an advanced flap e.g. Cutler A B 00707 Krutenberg reconstruction C C C 00708 Skin flap taken from a site remote from the injured finger or in cases of an advanced flap	Specific a			
No No No No No No No No			C	D
Note		• •		
Partial amputation of the hand: One ray. A B 00691 Part of or whole of finger. A A A 00693 Hindquarter amputation. B D 00695 Through hip joint region. B C 00697 Through thigh B B B B B B B B B B B B B B B B B B B	-	· ·		
Part of or whole of finger. A A		· · · · · · · · · · · · · · · · · · ·		
Note		·		
00695 Through hip joint region. B C 00697 Through high B B 00699 Below knee, through knee or Syme. B C 00701 Trans metatarsal or trans tarsal. A B 00703 Foot: One ray. A A 00705 Toe. A A Post-amputation reconstruction 00706 Skin flap taken from a site remote from the injured finger or in cases of an advanced flap e.g. Cutter A B 00707 Krukenberg reconstruction C C 00709 Metacarpal transfer. B C 00711 Politicization of the finger (to include all stages). C D 00712 Toe to thumb transfer. C D 00713 Electromyography. A B 00714 Electromyographic neuromuscular junctional study, including edrophonium response. A A 00715 Strength duration curve per session. A A 00721 Voltage integration during isometric contraction A <td></td> <td></td> <td>-</td> <td></td>			-	
00697 Through thigh B B 00699 Below knee, through knee or Syme. B C 00701 Trans metatarsal or trans tarsal. A B 00703 Foot: One ray. A B 00705 Toe. A A Post-amputation reconstruction 00706 Skin flap taken from a site remote from the injured finger or in cases of an advanced flap e.g. Cutler A B 00707 Krukenberg reconstruction C C 00709 Metacarpal transfer. B C 00711 Pollicization of the finger (to include all stages). C D 00712 Toe to thumb transfer. C D Investigations: 00712 Electromyographic neuromuscular junctional study, including edrophonium response. A A 00714 Electromyographic neuromuscular junctional study, including edrophonium response. A A 00715 Strength duration curve per session. A A 00717 Electromyographic neuromuscular junctional study, including edroph		·		
Below knee, through knee or Syme. 00701 Trans metatarsal or trans tarsal. 00703 Foot: One ray. 00705 Toe. Post-amputation reconstruction 00706 Skin flap taken from a site remote from the injured finger or in cases of an advanced flap e.g. Cutler 00707 Krukenberg reconstruction C C 00709 Metacarpal transfer. B C 00711 Policization of the finger (to include all stages). C D Investigations: 00713 Electromyography. 00714 Electromyography. 00715 Strength duration curve per session. 00717 Electrical examination of single nerve or muscle. 00721 Voltage integration during isometric contraction 00722 Isometric tension studies with edrophonium. Cranial reflex study (both early and late responses) supra occulofacial or corneo-facial or flabellofacial				
00701Trans metatarsal or trans tarsal.AB00703Foot: One ray.AA00705Toe.AAPost-amputation reconstruction00706Skin flap taken from a site remote from the injured finger or in cases of an advanced flap e.g. CutlerAB00707Krukenberg reconstructionCC00709Metacarpal transfer.BC00711Policization of the finger (to include all stages).CD00712Toe to thurnb transfer.CDInvestigations:00713Electromyography.AB00714Electromyographic neuromuscular junctional study, including edrophonium response.AA00715Strength duration curve per session.AA00717Electrical examination of single nerve or muscle.AA00721Voltage integration during isometric contractionAA00723Tonometry with edrophoniumAA00725Isometric tension studies with edrophonium.AACranial reflex study (both early and late responses) supra occulofacial or corneo-facial or flabellofacial				
Carailal reflex study (both early and late responses) supra occulofacial or flabellofacial				
Note				
Post-amputation reconstruction O0706 Skin flap taken from a site remote from the injured finger or in cases of an advanced flap e.g. Cutler CCC O0707 Krukenberg reconstruction CCCC O0709 Metacarpal transfer. BC O0711 Policization of the finger (to include all stages). CCD O0712 To to thumb transfer. CD Investigations: O0713 Electromyography. ABB O0714 Electromyographic neuromuscular junctional study, including edrophonium response. ABB O0715 Strength duration curve per session. ABB O0717 Electrical examination of single nerve or muscle. ABBBBBBBBBBBBBBBBBBBBBBBBBBBBBBBBBBBB		·		
00706 Skin flap taken from a site remote from the injured finger or in cases of an advanced flap e.g. Cutler A B 00707 Krukenberg reconstruction C C 00709 Metacarpal transfer. B C 00711 Politicization of the finger (to include all stages). C D 00712 To to thumb transfer. C D Investigations: 00713 Electromyography. A B 00714 Electromyographic neuromuscular junctional study, including edrophonium response. A A 00715 Strength duration curve per session. A A 00717 Electrical examination of single nerve or muscle. A A 00721 Voltage integration during isometric contraction A A 00723 Tonometry with edrophonium. A A Cranial reflex study (both early and late responses) supra occulofacial or corneo-facial or flabellofacial			A	А
00707Krukenberg reconstructionCC00709Metacarpal transfer.BC00711Pollicization of the finger (to include all stages).CD00712Toe to thumb transfer.CDInvestigations:00713Electromyography.AB00714Electromyographic neuromuscular junctional study, including edrophonium response.AA00715Strength duration curve per session.AA00717Electrical examination of single nerve or muscle.AA00721Voltage integration during isometric contractionAA00723Tonometry with edrophonium.AACranial reflex study (both early and late responses) supra occulofacial or corneo-facial or flabellofacial	-	•	_	_
00709 Metacarpal transfer. 00711 Pollicization of the finger (to include all stages). 00712 Toe to thumb transfer. 00713 Efectromyography. 00714 Electromyographic neuromuscular junctional study, including edrophonium response. 00715 Strength duration curve per session. 00716 Electrical examination of single nerve or muscle. 00717 Voltage integration during isometric contraction 00721 Voltage integration during isometric contraction 00723 Tonometry with edrophonium A A A 00725 Isometric tension studies with edrophonium. Cranial reflex study (both early and late responses) supra occulofacial or corneo-facial or flabellofacial				
00711 Pollicization of the finger (to include all stages). C D 00712 Toe to thumb transfer. C D Investigations: 00713 Electromyography. A B 00714 Electromyographic neuromuscular junctional study, including edrophonium response. A A 00715 Strength duration curve per session. A A 00717 Electrical examination of single nerve or muscle. A A 00721 Voltage integration during isometric contraction A A 00723 Tonometry with edrophonium A A 00725 Isometric tension studies with edrophonium. A A Cranial reflex study (both early and late responses) supra occulofacial or corneo-facial or flabellofacial S			_	
Tota to thumb transfer. C D Investigations: 00713 Electromyography. A B 00714 Electromyographic neuromuscular junctional study, including edrophonium response. A A 00715 Strength duration curve per session. A A 00717 Electrical examination of single nerve or muscle. A A 00721 Voltage integration during isometric contraction A A 00723 Tonometry with edrophonium A A 00725 Isometric tension studies with edrophonium. A A Cranial reflex study (both early and late responses) supra occulofacial or corneo-facial or flabellofacial S				
Investigations: 00713 Electromyography. Electromyographic neuromuscular junctional study, including edrophonium response. A A A A A A A A A A A A A A A A A A A				
60713 Electromyography. 60714 Electromyographic neuromuscular junctional study, including edrophonium response. 60715 Strength duration curve per session. 60717 Electrical examination of single nerve or muscle. 60721 Voltage integration during isometric contraction 60723 Tonometry with edrophonium 60725 Isometric tension studies with edrophonium. 60726 Cranial reflex study (both early and late responses) supra occulofacial or corneo-facial or flabellofacial	00712	Toe to thumb transfer.	C.	D
00714 Electromyographic neuromuscular junctional study, including edrophonium response. 00715 Strength duration curve per session. 00717 Electrical examination of single nerve or muscle. 00721 Voltage integration during isometric contraction 00723 Tonometry with edrophonium 10725 Isometric tension studies with edrophonium. Cranial reflex study (both early and late responses) supra occulofacial or corneo-facial or flabellofacial	Investigat	ions:		
00715 Strength duration curve per session. 00717 Electrical examination of single nerve or muscle. 00721 Voltage integration during isometric contraction 00723 Tonormetry with edrophonium 00725 Isometric tension studies with edrophonium. Cranial reflex study (both early and late responses) supra occulofacial or corneo-facial or flabellofacial	00713	Electromyography.	Α	В
00717 Electrical examination of single nerve or muscle. 00721 Voltage integration during isometric contraction 00723 Tonometry with edrophonium 00725 Isometric tension studies with edrophonium. Cranial reflex study (both early and late responses) supra occulofacial or corneo-facial or flabellofacial	00714	Electromyographic neuromuscular junctional study, including edrophonium response.	Α	Α
00717 Electrical examination of single nerve or muscle. 00721 Voltage integration during isometric contraction 00723 Tonometry with edrophonium 00725 Isometric tension studies with edrophonium. Cranial reflex study (both early and late responses) supra occulofacial or corneo-facial or flabellofacial			Α	Α
00721 Voltage integration during isometric contraction 00723 Tonometry with edrophonium 00725 Isometric tension studies with edrophonium. Cranial reflex study (both early and late responses) supra occulofacial or corneo-facial or flabellofacial			Α	Α
00723 Tonometry with edrophonium A A A O0725 Isometric tension studies with edrophonium. A A A Cranial reflex study (both early and late responses) supra occulofacial or corneo-facial or flabellofacial		-	Α	Α
00725 Isometric tension studies with edrophonium. A A Cranial reflex study (both early and late responses) supra occulofacial or corneo-facial or flabellofacial				_
Cranial reflex study (both early and late responses) supra occulofacial or corneo-facial or flabellofacial				
OU/2/ Othatelar.			Λ	Λ
	UU121	Ulliateral.	^	^

-			
Cranial ref	flex study (both early and late responses) supra occulofacial or corneo-facial or flabellofacial	Ana Grp	Proc Grp
00728	Bilateral.	Α	Α
00729	Tendon reflex time.	Α	Α
00735	Examinations of sensory nerve conduction by sweep averages (single nerve).	Α	A
00737	Biopsy for motor nerve terminals and end plates.	A	A
00739	Combined muscle biopsy with end plates and nerve terminal biopsy.	В	A
00740	Muscle fatigue studies.	A	A
00741	Muscle biopsy.	В	Α
=	ession operations		_
00743	Major compartmental decompression.	A	В
00744	Fasciotomy only.	Α	Α
Muscle an	d tendon repair		
00745	Biceps humeri.	В	В
00746	Removal of calcification in Rotator cuff.	A	В
00747	Rotator cuff.	В	В
00755	Infrapatellar or quadriceps tendon	В	В
00757	Achilles tendon.	В	В
00759	Other single tendon.	A	В
00763	Tendon or ligament injection	Α	Α
Flexor ten	don suture		
00767	Primary (per tendon).	A	В
00769	Secondary (per tendon)	Α	С
Extensor	tendon suture		
00771	Primary (per tendon).	Α	В
00773	Secondary (per tendon).	Α	В
00774	Repair of Boutonniere deformity or Mallet finger.	В	В
Tendon g	raft		
00775	Free tendon graft.	С	С
00776	Reconstruction of pulley for flexor tendon.	В	Α
Finger			
00777	Flexor.	С	С
00779	Extensor.	С	В
00780	Two stage flexor tendon graft using silastic rod.	С	С
Tenolysis	·		
00781	Tendon freeing operation, except where specified elsewhere	В	В
00782	Carpal tunnel syndrome.	В	В
00783	De Quervain.	В	Α
00784	Trigger finger.	В	A
00785	Flexor tendon freeing operation following free tendon graft or suture.	В	C
00787	Extensor tendon freeing operation following graft or suture	В	В
00788	Intrinsic tendon release per finger.	В	В
00789	Central tendon tenotomy for Boutonniere deformity	В	В
Tenodesis			
007 90	Digital joint.	Α	В
Muscle tendon and fascia transfer			_
00791	Single tendon transfer.	В	В
00792	Multiple tendon transfer.	C	В
00793	Hamstring to quadriceps transfer.	C	В
00794	Pectoralis major or Latissimus dorsi transfer to biceps tendon	C	D B
00795	Tendon transfer at elbow	U	

Muscle te	ndon and fascia transfer	Ana Grp	Proc Grp
00796	lliopsoas at hip.	С	C
00797	Knee (Eggers).	c	В
Hand tend		Ü	
00803	Single tendon transfer (first)	В	В
00809	Substitution for intrinsic paralysis of hand.	C	C
00811	Opponens transfers.	Č	В
Muscle si	ide operations and tendon lengthening	·	
00812 Percutaneous Tenotomy: All sites.			
00813	Torticollis.	A B	A B
00815	Scalenotomy.	В	В
00817	Scalenotomy with excision of first rib.	В	Č
00821	Tennis elbow.	Ċ	В
00823	Excision or slide for Volkmann's Contracture.	С	С
00825	Hip: Open muscle release.	С	В
00829	Knee: Quadricepsplasty.	В	С
00831	Knee: Open tenotomy.	В	В
00835	Calf.	В	В
00837	Open elongation tendon Achilles.	В	В
00845	Foot: Plantar fasciotomy.	A	В
00846	Foot: Postero-medial release for club-foot.	С	С
Excision		_	, _
00847	Semimembranosus.	В	В
00849	Prepatellar.	A	A
00851	Olecranon.	A	A
00853	Small bursa or ganglion.	A	A
00855 00857	Compound palmar ganglion or synovectomy.	A A	В
	Aspiration or injection (no after-care), modifier 0005 not applicable isation and congenital hips and feet	^	Α
00859		•	ъ.
00861	Leg shortening. Leg tengthening.	C C	D D
00863	Epiphysiodesis at one level.	C	В
	-operative reduction and application of plastercast		b
00865	One hip.	Α	В
00867	Two hips.	Ä	C
00868	Open reduction of congenital dislocation of the hip	Ĉ	Č
	ion and plaster	•	_
00873	One foot.	Α	Α
	of internal fixatives or prosthesis	.,	
	Late removal of infected total joint replacement prosthesis (including six weeks after-care). Fee for total joint replacement of the specific joint plus 64,00 units (general practitioner 42,00 units)	С	
Plasters (e	exclusive of after-care)		
00887	Limb cast (excluding after-care) (modifier 0005 not applicable).	A	Α
00889	Spica, plaster jacket or hinged cast brace (excluding after-care).	В	Ä
00891	Tumbuckle cast (excluding after-care).	В	A
00893	Adjustment or repair of tumbuckle cast (excluding after-care).	Α	Α
Toes: multiple claw toes: radical operation			
00897	One foot.	С	В
00901	Tenotomy extensor tendons	C	Α
00903	Hammer toe or overlapping toe	С	Α

Toes: mul	tiple claw toes: radical operation	Ana Grp	Proc Grp
00905	Filleting toe or syndactyly.	С	Α
Big toe			
00906	Arthrodesis Hallux.	В	В
00907	Hallux Valgus: Bunionectomy	В	В
00909	Excision arthroplasty.	В	В
00910	Prosthetic replacement big toe.	В	С
00911	Osteotomy first metatarsal including bunionectomy.	В	В
Reimplant	ations		
00912	Replant of amputated upper limb proximal to wrist joint	С	D
00913	Replantation of thumb.	С	D
00914	Replantation of a single digit (to be motivated), for multiple digits, modifier 0005 applicable.	С	D
00915	Replantation operation through the palm.	С	D
Tumours			
00919	Epidermoid cysts.	Α	Α
009 20	Ganglion or fibroma.	Α	Α
00921	Nodular synovitis (Giant cell turnour of tendon sheath)	Α	В
Removal	of foreign bodies requiring incision		
00922	Under local anaesthetic.	Α	Α
00923	Under general or regional anaesthetic.	Α	Α
Crushed I	nand injuries		
00924	Initial extensive soft tissue toilet under general anaesthetic (sliding scale).	Α	Α
00925	Subsequent dressing changes under general anaesthetic	В	Α
Spine			
00927	Excision of one vertebral body, for a lesion within the body (no decompression)	С	С
00928	Excision of each additional vertebral segment for a lesion within the body (no decompression)	C	С
00929	Manupilation of spine under general anaesthetic: (no after-care), modifier 0005 not applicable.	В	Α
00930	Posterior osteotomy of spine: One vertebral segment	С	D
00931	Posterior spinal fusion: One level.	С	D
00932	Posterior osteotomy of spine: Each additional vertebral segment	С	D
00933	Anterior spinal osteotomy with disc removal: One vertebral segment	С	D
00934	Spinal fusion: Multiple levels	С	D
00935	Occipito-cervical fusion.	С	D
00936	Anterior spinal osteotomy with disc removal: Each additional vertebral segment	С	D
00937	Sacro-iliac fusion.	C	C
00938	Anterior fusion base of skull to C2	C	D
00939	Trans-abdominal anterior exposure of the spine for spinal fusion only if done by a second surgeon	В	C
00940	Trans-thoracic anterior exposure of the spine if done by a second surgeon	В	C
00941	Anterior interbody fusion: One level	C	D D
00942	Anterior interbody fusion: Each additional level	C ·	D
00944	Posterior fusion: Occiput to C2	C	C
00945	Lumbar discectomy: Multiple levels on both sides.	Ċ	D
00946	Posterior spinal fusion: Each additional level	č	Č
00947	Surgical removal cervical or thoracic disc: One level	Č	Ď
00948	Posterior interbody lumbar fusion: One level	C	D
00949	Surgical removal cervical or thoracic disc: Multiple levels Posterior interbody lumbar fusion: Each additional interspace	č	D
0095 0 00951	Removal disc plus spinal fusion: One level.	Č	Ď
00953	Removal disc plus spinal fusion: Multiple levels.	Č	Ď
00959	Excision of coccyx.	В	В
50303	andidon a dadajin		

Spine		Ana Grp	Proc Grp
00961	Costo-transversectomy.	В	С
00963	Antero-lateral decompression of spinal cord or anterior debridement	Č	Ď
Spinal de			-
00952	Posterior fusion for spinal deformity: Up to 6 levels	Α	D
00954	Posterior fusion for spinal deformity: 7 to 12 levels	Α	D
00955	Posterior fusion for spinal deformity: 13 or more levels	Α	D
00956	Anterior fusion for spinal deformity 2 or 3 levels	Α	Œ
00957	Anterior fusion for spinal deformity: 4 to 7 levels	Α	D
00958	Anterior fusion for spinal deformity: 8 or more levels	Α	D
00973	Spinal fusion,	С	D
00975	Internal mechanical fixation and spinal fusion	Ċ	D
00976	Internal mechanical fixation by using Harrington/Zielke/or similar procedure and spinal fusion with sub-laminal wires	C	Ď
00977	Cotrel-Dubboiset/or similar procedure (8 to 10 hooks) and spinal fusion	C	D
00978	Internal mechanical fixation without fusion.	Ċ	Ď
00979	Revision of fusion and repair of pseudo-arthrosis at one or more levels: Posterior approach	Ċ	Ď,
00981	Osteotomy of posterior elements and fusion.	Ċ	D
00983	Osteotomy, excision or release of anterior spinal elements	С	D
00984	Dwyer type of procedure.	·C	D
00985	Removal of internal mechanical fixation.	С	В
00986	Removal of internal mechanical fixation: Multiple levels	С	В
All spinal	problems		
00943	Laminectomy with decompression of nerve roots and disc removal: One level.	C	С
00960	Posterior non-segmental instrumentation	В	С
00962	Posterior segmental instrumentation : 2 to 6 vertebrae	В	С
00964	Posterior segmental instrumentation: 7 to 12 vertebrae	В	С
00966	Posterior segmental instrumentation: 13 or more vertebrae	8	С
00968	Anterior instrumentation: 2 to 3 vertebrae	В	C
00 970	Anterior instrumentation: 4 to 7 vertebrae	В	С
00972	Anterior instrumentation: 8 or more vertebrae	В	С
00974	Additional pelvic fixation of instrumentation other than sacrum	В	В
05750	Reinsertion of instrumentation	В	D
05751	Removal of posterior non-segmental instrumentation	В	С
05752	Removal of posterior segmental instrumentation	В	С
05753	Removal of anterior instrumentation	В	С
05755	Laminectomy for spinal stenosis (exclude diskectomy, foraminotomy and spondylolisthesis): One or two levels	Α	D
05756	Laminectomy with full decompression for spondylolisthesis (Gill procedure)	Α	D
05757	Laminectomy for decompression without foraminotomy or diskectomy more than two levels	Α	, D
05758	Laminectomy with decompression of nerve roots and disc removal; Each additional level	· A	D
05759	Laminectomy for decompression diskectomy etc., revision operation	В	D
05760	Laminectomy, facetectomy, decompression for lateral recess stenosis plus spinal stenosis: One level	A	D
05761	Laminectomy, facetectomy, decompression for lateral recess stenosis plus spinal stenosis: Each additional level	A	D
05763	Anterior disc removal and spinal decompression cervical: One level	A	D
05764	Anterior disc removal and spinal decompression cervical: Each additional level	Α	D
05765	Vertebral corpectomy for spinal decompression: One level	Α	Ð
05766	Vertebral corpectomy for spinal decompression: Each additional level	Α	D
Facial bone procedures			
00987	Repair of orbital floor (blowout fracture).	С	С
00988	Geniopiasty.	Ċ	Č
	• •		

Open red	uction and fixation of central mid-third facial fracture with displacement	Ana Grp	Proc Grp
•	uction and fixation of central mid-third facial fracture with displacement		,
00989	Le Fort I.	В	С
00990	Le Fort II.	C	D
00991	Le Fort III.	Č	D
00992	Le Fort I Osteotomy.	Č	D
00993	Palatal Osteotomy.	Č	Ď
00994	Le Fort II Osteotomy (team fee).	Č	Đ
00995	Le Fort III Osteotomy (team fee).	Č	D
	fractured nose and zygoma	-	_
00997	Open reduction and fixation.	С	D
00999	Closed reduction by Inter-maxillary fixation.	Č	Ċ
01001	Temporo-mandibular joint: Reconstruction for dysfunction	Č	Č
01003	Manipulation: Immobilisation and follow-up of fractured nose.	Α	Α
01007	Mandibulectomy.	С	D
01009	Maxillectomy	С	D
01011	Bone graft to mandible.	С	С
01012	Adjustment of occlusion by ramisection.	С	С
01015	Fracture of arch of zygoma with displacement requiring operative manipulation but not including associated fractures, recent	С	В
	fractures (within four weeks)	_	С
01017	Fracture of arch of zygoma with displacement requiring operative manipulation but not including associated fractures; (after four weeks)	С	C
Nose and	,		
01020	Septum perforation repair, by any method.	С	В
01020	Functional reconstruction of nasal septum.	Č	В
01024	Insertion of sitastic obturator into nasal septum perforation (excluding material)	В	A
01025	Intranasal antrostomy, uni- or bilateral.	В	Α
01027	Dacrocystorhinostomy.	В	С
01029	Turbinectomy, uni- or bilateral	В	Α
01030	Endoscopic turbinectomy: laser or microdebrider	В	В
01033	Removal of multiple polyps in hospital under general anaesthetic	В	Α
01034	Autogenous nasal bone transplant: Bone removal included	С	В
01035	Functional endoscopic sinus surgery: Unilateral	C	В
01036	Bilateral functional endoscopic sinus surgery.	С	С
Diathermy	to nose or pharynx exclusive of consultation fee, uni- or bilateral		
01039	Under general anaesthetic	В	Α
Severe ep	istaxis, requiring hospitalisation		
01041	Anterior plugging (including after-care).	В	Α
01043	Anterior and posterior plugging (including after-care)	В	Α
01045	Ligation anterior ethmoidal artery.	В	Α
01047	Caldwell-Luc operation (unilateral).	В	В
01049	Ligation internal maxillary artery.	В	В
01050	Vidian neurectomy (transantral or transnasal).	В	В
01051	Removal nasopharyngeal fibroma.	C	D
01052	Instrumental examination of the nasopharynx including biopsy under general anaesthetic.	В	A
01053	Frontal sinus drainage only	В	В
01055	External frontal ethmoidectomy	C	C
01057	External ethmoidectomy and/or sphenoidectomy	C	C
01058	Sublabial transceptal sphenoidotomy.	С В	B C
01059	Frontal osteomyelitis.	В	C
01060	Obliteration of frontal sinus.	U	O

Severe ep	oistaxis, requiring hospitalisation	Ana Grp	Proc Gro
01061	Lateral rhinotomy,		
01065	Removal of foreign body from nose under general anaesthetic	C	C
01067	Proof puncture at rooms (unitatetal).	A	A
01069	Proof puncture, uni- or bilateral under general anaesthetic	A	A
01079	Septum abscess, under general anaesthetic.	A A	A A
01081	Oro-antral fistula (without Caldwell-Luc).	В	В
01083	Choanal atresia: Intranasel approach.	8	- B
01084	Choanal atresia: Transpalatal approach.	Č	C
01085	Total reconstruction of the nose: including reconstruction of nasal septum (septumplasty) nasal pyramid (osteotomies) and nose	č	Q
01087	Sub-total reconstruction consisting of any two of the following: septumplasty, osteotomies, nasal tip reconstruction	В	C
Forehead	rhinoplasty (all stages)	Ü	C
01089	Total.	С	Ð
01091	Partial.	Č	D
01093	Rhinophyma without skin graft	В	В
01095	Full nasal reconstruction for secondary cleft lip deformity	Č	D
01097	Partial nasal reconstruction for cleft lip deformity	В	Č
01099	Columella reconstruction or lengthening.	В	В
Throat	· · · · · · · · · · · · · · · · · · ·	J	J
01101	Tonsillectomy (dissection of tonsils)	В	В
01102	Laser tonsillectomy	В	B
01105	Removal of adenoids	В	Α
01106	Laser assisted functional reconstruction of palate and uvula: In the rooms (+ item 3201 for hire of laser) (a 25% reduction in applicable should further follow-up operations be performed by the same surgeon)	В	В
01107	Opening of quinsy - at rooms.	В	A
01108	Laser assisted functional reconstruction of palate and uvula: In rooms (+ item 3201 for hire of laser): Follow-up operation performed by the same surgeon	Α .	В
01109	Opening of quinsy under general anaesthetic	В	A
01110	Ludwig's Angina: Drainage.	B	A
01111	Post tonsillectomy or adenoidectomy haemorrhage	В	A
01112	Pharyngeal pouch operation.	C ·	C
01113	Retropharyngeal abscess internal approach.	В	Α
01115	Retropharyngeal abscess external approach.	B	В
01116	Functional reconstruction of palate and uvula	C	В
Larynx			
01118	Laryngeal stroboscopy with video capture	В	Α
Laryngect	omy		
01119	Laryngectomy without block dissection of the neck.	C	Ð
01125	Endolaryngeal operations (with full details of the procedure performed)	В	Α
01126	Post laryngectomy for voice restoration.	С	В
01127	Tracheotomy.	8	В
01128	Endolaryngeal operations using a laser.	В	В
01129	External laryngeal operation e.g. laryngeal stenosis, laryngocele, abductor paralysis, laryngo- fissure.	С	С
Direct lary	ngoscopy		
01130	Diagnostic laryngoscopy including biopsy (also to be applied when a flexible fibre-optic laryngoscope was used)	В	Α
01131	Plus foreign body removal	В	В
Bronchose	сору		
01132	Diagnostic bronchoscopy	В	В
01133	With removal of foreign body.	B	В
01134	Bronchoscopy with use of laser.	В	В
01135	With bronchography.	В	В

Bronchos	сору	Ana Grp	Proc Grp
01136	Nebulisation (in rooms)	Α	Α
01137	Bronchial lavage.	В	
01138	Thoracotomy: for broncho-pleural fistula(including ruptured bronchus, any cause)	Ċ	D
Pleura	The posterny. To station a product meaning reported at an arrange of a station of a	_	_
			_
01139	Pleural needle biopsy: (no after-care), modifier 0005 not applicable	A	A
01141	Insertion of intercostal catheter (under water drainage)	В	A
01142	Intra-pleural block.	В	A
01143	Paracentesis chest: Diagnostic.	A	A
01145	Paracentesis chest: Therapeutic.	A	A
01149	Pleurectomy.	C	C
01151	Decortication of lung.	C	D
01153	Chemical pleurodesis (instillation silver nitrate, tetracycline, talc, etc)	Α	Α
Surgical			
01155	Needle biopsy lung: (no after-care) modifier 0005 not applicable	Α	Α
01157	Pneumonectomy.	С	Ð
01159	Pulmonary lobectomy.	С	D
01161	Segmental lobectomy.	С	D
Excision 1	tracheal stenosis		
01163	Cervical.	С	D
01164	Intra thoracic.	С	D
01167	Thoracoplasty associated with lung resection or done by the same surgeon within 6 weeks.	С	С
01168	Thoracoplasty: Complete.	С	С
01169	Thoracoplasty: Limited/osteoplastic.	С	С
01171	Drainage empyema (including six weeks after treatment)	C	С
01173	Drainage of lung abscess (including six weeks after treatment)	С	С
01175	Thoracotomy (limited): For lung or pleural biopsy.	С	В
01177	Major: Diagnostic, as for Inoperable carcinoma	С	С
01179	Thoracoscopy.	C	В
01181	Unilateral lung transplant.	С	D
01182	Harvesting donor lung: Unilateral.	В	В
Excision of	or plication of emphysematous cyst		
01183	Unileteral.	С	С
01184	Bilateral synchronous (Median sternotomy).	С	D
01185	Re-exploration following sternal dehiscence.	C	В
	y function tests		
·		В	۸
01186	Flow volume test: Inspiration/expiration.	В	A A
01188	Flow volume test: Inspiration/expiration pre- and post bronchodilator (to be charged for only with first consultation - thereafter item 1186 applies)	ь	^
01189	Forced expirogram only	Α	Α
01191	N2 single breath distribution	Α	Α
01192	Peak expiratory flow only.	Α	Α
01193	Closed circuit or body plethysmograph determination of F.R.C.	В	Α
01195	Airway resistance, body plethysmograph.	В	Α
01196	Airway resistance, body plethysmograph: pre- and post bronchodilator (to be charged for only with first consultation - thereafter item 1195 applies)	В	Α
.01197	Compliance and resistance, using oesophageal balloon	В	Α
01198	Histamine/metacholine inhalation test.	В	Α
01199	Cardio-respiratory exercise test (treadmill or cycle to be charged for separately) with recording of V.E., V.O2, H.R., R.R., ECG and oximetry	В	Α
01200	C.O. diffusion test, single breath or steady state.	В	Α
01201	Maximum inspiratory/expiratory pressure.	Α	Α

Neonatal procedures 01202 Insertion of central veneous catheter via peripheral vein in neonates. Ventilation 01215 Insertion of arterial pressure cannula. 01216 Insertion of Swan Ganz catheter for haemodynamic monitoring. 01217 Insertion of central venous line via peripheral vein. 01218 Insertion of central venous line via subclavian or jugular veins. 01221 Professional fee for managing a patient-controlled analgesic pump: Once off charge per patient. Mediastinal procedures 01222 Mediastinal tumours. 01223 Mediastinocopy. 01225 Excision of malignant chest wall tumours involving stemum and multiple ribs. 01226 Removal of single rib with a lesion. General 01227 Prolonged neonatal resuscitation. Electrocardiogram 01245 Angiography cerebral: First two series. 01246 Angiography cerebral: First two series. 01247 Cardioversion for arrhythmias (any method) with doctor in attendance 01248 Paracentesis of pericardium. Cardiac catheterisation 01249 Right and left cardiac catheterisation without coronary angio-graphy (with or without biopsy). 01250 Endomyocardial biopsy. 01251 Transseptial puncture. 01252 Left heart catheterisation with coronary angiography (with or without biopsy). 01253 Right heart catheterisation with coronary angiography (with or without biopsy). 01256 Ventricular stimulation study. 01257 Full electrophysiological study Pacemakers	В АВААВ СВССС В ВВВ	A AAAA DBBDD AA
Ventilation 01215 Insertion of arterial pressure cannula. 01216 Insertion of Swan Ganz catheter for haemodynamic monitoring . 01217 Insertion of central venous line via peripheral vein . 01218 Insertion of central venous line via subclavian or jugular veins. 01221 Professional fee for managing a patient-controlled analgesic pump: Once off charge per patient . Mediastinal procedures 01222 Mediastinal turnours. 01223 Mediastinotomy. 01224 Mediastinotomy. 01225 Excision of malignant chest wall turnours involving stemum and multiple ribs. 01226 Removal of single rib with a lesion. General 01227 Prolonged neonatal resuscitation. Electrocardiogram 01245 Angiography cerebral: First two series. 01246 Angiography peripheral: Per limb. 01247 Cardioversion for arrhythmilas (any method) with doctor in attendance 01248 Paracentesis of pericardium. Cardiac catheterisation 01249 Right and left cardiac catheterisation without coronary angio-graphy (with or without biopsy). 01250 Endomyocardial biopsy. 01251 Left heart catheterisation with coronary angiography (with or without biopsy). 01252 Catheterisation of coronary artery bypass grafts and/or internal mammary grafts. Electrophysiological study 01255 Ventricular stimulation study. Full electrophysiological study	АВААВ СВССС В ВВ	A A A A D B B D D A
O1215 Insertion of arterial pressure cannule.	BAAAB CBCCC B	A A A D B B D D A
O1216 Insertion of Swan Ganz catheter for haemodynamic monitoring O1217 Insertion of central venous line via peripheral vein Insertion of central venous line via subclavian or jugular veins. O1221 Professional fee for managing a patient-controlled analgesic pump: Once off charge per patient O1221 Mediastinal tumours Mediastinal tumours Mediastinal tumours Mediastinotomy	BAAAB CBCCC B	A A A D B B D D A
Insertion of central venous line via peripheral vein	A A B C B C C C B B B B	A A D B B D D
01211 Insertion of central venous line via subclavian or jugular veins. 01221 Professional fee for managing a patient-controlled analgesic pump: Once off charge per patient. Mediastinal procedures 01222 Mediastinal turnours. 01223 Mediastinoscopy. 01224 Mediastinoscopy. 01225 Excision of malignant chest wall turnours involving sternum and multiple ribs. 01226 Removal of single rib with a lesion. General 01227 Prolonged neonatal resuscitation. Electrocardiogram 01245 Angiography cerebral: First two series. 01246 Angiography peripheral: Per limb. 01247 Cardioversion for arrhythmias (any method) with doctor in attendance 01248 Paracentesis of pericardium. Cardiac catheterisation 01249 Right and left cardiac catheterisation without coronary angio-graphy (with or without biopsy). 01250 Endomyocardial biopsy. 01251 Transseptal puncture. 01252 Left heart catheterisation with coronary angiography (with or without biopsy). 01253 Right heart catheterisation (with or without biopsy) 01254 Catheterisation of coronary artery bypass grafts and/or internal mammary grafts. Electrophysiological study 01256 Ventricular stimulation study. Full electrophysiological study	A B C B C C C B B B B	A D B B D D
Mediastinal procedures 01222 Mediastinal tumours. 01223 Mediastinoscopy. 01224 Mediastinoscopy. 01225 Excision of malgnant chest wall tumours involving stemum and multiple ribs. 01226 Removal of single rib with a lesion. General 01227 Prolonged neonatal resuscitation. Electrocardiogram 01248 Angiography cerebral: First two series. 01249 Angiography peripheral: Per limb. 01240 Cardioversion for arrhythmias (any method) with doctor in attendance 01248 Paracentesis of pericardium. Cardiac catheterisation 01249 Right and left cardiac catheterisation without coronary angio-graphy (with or without biopsy). 01250 Endomyocardial biopsy. 01251 Transseptal puncture. 01252 Left heart catheterisation with coronary angiography (with or without biopsy). 01253 Right heart catheterisation (with or without biopsy) 01254 Catheterisation of coronary artery bypass grafts and/or internal mammary grafts. Electrophysiological study 01256 Ventricular stimulation study. Full electrophysiological study	B C B C C C B B B B	A D B B D D
Mediastinal turnours. 101221 Mediastinal turnours. 101222 Mediastinoscopy. 101224 Mediastinotomy. 101225 Excision of malignant chest wall turnours involving sternum and multiple ribs. 101226 Removal of single rib with a lesion. 101227 Prolonged neonatal resuscitation. 101245 Angiography cerebral: First two series. 101246 Angiography peripheral: Per limb. 101247 Cardioversion for arrhythmias (any method) with doctor in attendance 101248 Paracentesis of pericardium. 101249 Right and left cardiac catheterisation without coronary angio-graphy (with or without biopsy). 101250 Endomyocardial biopsy. 101251 Transseptal puncture. 101252 Left heart catheterisation with coronary angiography (with or without biopsy). 101253 Right heart catheterisation (with or without biopsy) 101254 Catheterisation of coronary artery bypass grafts and/or internal mammary grafts. 101256 Ventricular stimulation study. 101257 Full electrophysiological study	C B C C C B B B B	D B B D D
Mediastinoscopy. Excision of malignant chest wall tumours involving stemum and multiple ribs. Mediastinoscopy. Excision of malignant chest wall tumours involving stemum and multiple ribs. Mediastinoscopy. Prologed mediastinoscopy. Med	B C C C B B B	B B D D
01223 Mediastinoscopy. 01224 Mediastinotomy. 01225 Excision of malignant chest wall tumours involving stemum and multiple ribs. 01226 Removal of single rib with a lesion. General 01227 Prolonged neonatal resuscitation. Electrocardiogram 01245 Angiography cerebral: First two series. 01246 Angiography peripheral: Per limb. 01247 Cardioversion for armythmias (any method) with doctor in attendance 01248 Paracentesis of pericardium. Cardiac catheterisation 01249 Right and left cardiac catheterisation without coronary angio-graphy (with or without biopsy). 01250 Endomyocardial biopsy. 01251 Transseptal puncture. 01252 Left heart catheterisation with coronary angiography (with or without biopsy). 01253 Right heart catheterisation (with or without biopsy) 01254 Catheterisation of coronary arrery bypass grafts and/or internal mammary grafts. Electrophysiological study 01255 Ventricular stimulation study. 01256 Ventricular stimulation study. 01257 Full electrophysiological study	B C C C B B B	B B D D
01224 Mediastinotomy. 01225 Excision of malignant chest wall tumours involving stemum and multiple ribs. 01226 Removal of single rib with a lesion. General 01227 Prolonged neonatal resuscitation. Electrocardiogram 01245 Angiography cerebral: First two series. 01246 Angiography peripheral: Per limb. 01247 Cardioversion for arrhythmlas (any method) with doctor in attendance 01248 Paracentesis of pericardium. Cardiac catheterisation 01249 Right and left cardiac catheterisation without coronary angio-graphy (with or without biopsy). 01250 Endomyocardial biopsy. 01251 Transseptal puncture. 01252 Left heart catheterisation with coronary angiography (with or without biopsy). 01253 Right heart catheterisation (with or without biopsy) 01254 Catheterisation of coronary artery bypass grafts and/or internal mammary grafts. Electrophysiological study 01256 Ventricular stimulation study. Full electrophysiological study	C C C B B	B D D
01225 Excision of malignant chest wall tumours involving stemum and multiple ribs. General 01227 Prolonged neonatal resuscitation. Electrocardiogram 01245 Angiography cerebral: First two series. 01246 Angiography peripheral: Per limb. 01247 Cardioversion for arrhythmlas (any method) with doctor in attendance 01248 Paracentesis of pericardium. Cardiac catheterisation 01249 Right and left cardiac catheterisation without coronary angio-graphy (with or without biopsy). 01250 Endomyocardial biopsy. 01251 Transseptal puncture. 01252 Left heart catheterisation with coronary angiography (with or without biopsy). 01253 Right heart catheterisation (with or without biopsy) 01254 Catheterisation of coronary artery bypass grafts and/or internal mammary grafts. Electrophysiological study 01256 Ventricular stimulation study. Full electrophysiological study	C C B B	D D
General 01227 Prolonged neonatal resuscitation. Electrocardiogram 01245 Angiography cerebral: First two series. 01246 Angiography peripheral: Per limb. 01247 Cardioversion for arrhythmlas (any method) with doctor in attendance 01248 Paracentesis of pericardium. Cardiac catheterisation 01249 Right and left cardiac catheterisation without coronary angio-graphy (with or without biopsy). 01250 Endomyocardial biopsy. 01251 Transseptal puncture. 01252 Left heart catheterisation with coronary angiography (with or without biopsy). 01253 Right heart catheterisation (with or without biopsy) 01254 Catheterisation of coronary artery bypass grafts and/or internal mammary grafts. Electrophysiological study 01256 Ventricular stimulation study. Full electrophysiological study	B B B	D A
O1227 Prolonged neonatal resuscitation. Electrocardiogram O1245 Angiography cerebral: First two series. O1246 Anglography peripheral: Per limb. O1247 Cardioversion for arrhythmias (any method) with doctor in attendance O1248 Paracentesis of pericardium. Cardiac catheterisation O1249 Right and left cardiac catheterisation without coronary angio-graphy (with or without biopsy). O1250 Endomyocardial biopsy. O1251 Transseptal puncture. O1252 Left heart catheterisation with coronary angiography (with or without biopsy). O1253 Right heart catheterisation (with or without biopsy) O1254 Catheterisation of coronary artery bypass grafts and/or internal mammary grafts. Electrophysiological study O1256 Ventricular stimulation study. Full electrophysiological study	B B	A
D1227 Prolonged neonatal resuscitation. Electrocardiogram 01245 Angiography cerebral: First two series. 01246 Angiography peripheral: Per limb. 01247 Cardioversion for arrhythmlas (any method) with doctor in attendance 01248 Paracentesis of pericardium. Cardiac catheterisation 01249 Right and left cardiac catheterisation without coronary angio-graphy (with or without biopsy). 01250 Endomyocardial biopsy. 01251 Transseptal puncture. 01252 Left heart catheterisation with coronary angiography (with or without biopsy). 01253 Right heart catheterisation (with or without biopsy) 01254 Catheterisation of coronary artery bypass grafts and/or internal mammary grafts. Electrophysiological study 01256 Ventricular stimulation study. 01257 Full electrophysiological study	B B	
Cardiac catheterisation 1250 1261 1271 1282 1283 1284 1285 1285 1286 1285 1286 1285 1286 1286 1286 1286 1286 1286 1286 1286	B B	
01245 Angiography cerebral: First two series. 01246 Angiography peripheral: Per limb. 01247 Cardioversion for arrhythmias (any method) with doctor in attendance 01248 Paracentesis of pericardium. Cardiac catheterisation 01249 Right and left cardiac catheterisation without coronary angio-graphy (with or without biopsy). 01250 Endomyocardial biopsy. 01251 Transseptal puncture. 01252 Left heart catheterisation with coronary angiography (with or without biopsy). 01253 Right heart catheterisation (with or without biopsy) 01254 Catheterisation of coronary artery bypass grafts and/or internal mammary grafts. Electrophysiological study 01256 Ventricular stimulation study. 01257 Full electrophysiological study	B _.	
O1246 Anglography peripheral: Per limb. O1247 Cardioversion for arrhythmias (any method) with doctor in attendance O1248 Paracentesis of pericardium. Cardiac catheterisation O1249 Right and left cardiac catheterisation without coronary angio-graphy (with or without biopsy). O1250 Endomyocardial biopsy. O1251 Transseptal puncture. O1252 Left heart catheterisation with coronary angiography (with or without biopsy). O1253 Right heart catheterisation (with or without biopsy) O1254 Catheterisation of coronary artery bypass grafts and/or internal mammary grafts. Electrophysiological study O1256 Ventricular stimulation study. O1257 Full electrophysiological study	B _.	
O1247 Cardioversion for arrhythmias (any method) with doctor in attendance O1248 Paracentesis of pericardium. Cardiac catheterisation O1249 Right and left cardiac catheterisation without coronary angio-graphy (with or without biopsy). O1250 Endomyocardial biopsy. O1251 Transseptal puncture. O1252 Left heart catheterisation with coronary angiography (with or without biopsy). O1253 Right heart catheterisation (with or without biopsy) O1254 Catheterisation of coronary artery bypass grafts and/or internal mammary grafts. Electrophysiological study O1256 Ventricular stimulation study. O1257 Full electrophysiological study		
O1248 Paracentesis of pericardium. Cardiac catheterisation 01249 Right and left cardiac catheterisation without coronary angio-graphy (with or without biopsy). 01250 Endomyocardial biopsy. 01251 Transseptal puncture. 01252 Left heart catheterisation with coronary angiography (with or without biopsy). 01253 Right heart catheterisation (with or without biopsy) 01254 Catheterisation of coronary artery bypass grafts and/or internal mammary grafts. Electrophysiological study 01256 Ventricular stimulation study. Full electrophysiological study		B
Cardiac catheterisation 01249 Right and left cardiac catheterisation without coronary angio-graphy (with or without biopsy). 01250 Endomyocardial biopsy. 01251 Transseptal puncture. 01252 Left heart catheterisation with coronary angiography (with or without biopsy). 01253 Right heart catheterisation (with or without biopsy) 01254 Catheterisation of coronary artery bypass grafts and/or internal mammary grafts. Electrophysiological study 01256 Ventricular stimulation study. 01257 Full electrophysiological study	В	Ā
01249 Right and left cardiac catheterisation without coronary angio-graphy (with or without biopsy). 01250 Endomyocardial biopsy. 01251 Transseptal puncture. 01252 Left heart catheterisation with coronary angiography (with or without biopsy). 01253 Right heart catheterisation (with or without biopsy) 01254 Catheterisation of coronary artery bypass grafts and/or internal mammary grafts. Electrophysiological study 01256 Ventricular stimulation study. 01257 Full electrophysiological study		
01250 Endomyocardial biopsy. 01251 Transseptal puncture. 01252 Left heart catheterisation with coronary angiography (with or without biopsy). 01253 Right heart catheterisation (with or without biopsy) 01254 Catheterisation of coronary artery bypass grafts and/or internal mammary grafts. Electrophysiological study 01256 Ventricular stimulation study. 01257 Full electrophysiological study	С	В
01251 Transseptal puncture. 01252 Left heart catheterisation with coronary angiography (with or without biopsy). 01253 Right heart catheterisation (with or without biopsy) 01254 Catheterisation of coronary artery bypass grafts and/or internal mammary grafts. Electrophysiological study 01256 Ventricular stimulation study. 01257 Full electrophysiological study	В	В
01252 Left heart catheterisation with coronary angiography (with or without biopsy). 01253 Right heart catheterisation (with or without biopsy) 01254 Catheterisation of coronary artery bypass grafts and/or internal mammary grafts. Electrophysiological study 01256 Ventricular stimulation study. 01257 Full electrophysiological study	В	В
01254 Catheterisation of coronary artery bypass grafts and/or internal mammary grafts. Electrophysiological study 01256 Ventricular stimulation study. 01257 Full electrophysiological study	С	В
Electrophysiological study 01256 Ventricular stimulation study. 01257 Full electrophysiological study	С	В
01256 Ventricular stimulation study. 01257 Full electrophysiological study	С	Α
01257 Full electrophysiological study		
	C	С
Pacemakers	С	D
01258 Permanent - single chamber.	В	С
01259 Permanent - dual chamber.	В	C
01260 AV nodal ablation.	C	D
01261 Accessory pathway ablation.	C C	Đ D
01263 Insertion transvenous implantable defibrillator.	C	В
01264 Test for implantable transvenous defibrillator 01265 Renewal of pacemaker unit only, team fee.	В	В
01267 Repositioning of catheter electrode.	В	Ā
01273 Insertion of temporary pacemaker (modifier 0005 not applicable).	В	В
01275 Termination of arrhythmia - programmed stimulation and lead insertion of temporary pacer.	В	С
Percutaneous transluminal angioplasty		
01276 First cardiologist: single lesion	С	С
01277 Second cardiologist: single lesion.	C	8
01278 First cardiologist: second lesion.	C	Α
01279 Second cardiologist: second lesion.	C	A
01280 First cardiologist: third or subsequent lesions (each)		A
01281 Second cardiologist: third or subsequent lesions (each)	C C	Α

Percutane	ous transluminal angioplasty	Ana Grp	Proc Grp
01282	Use of balloon procedures including - first cardiologist	С	С
V 1242	- Atrial septostomy		
	- Pulmonary valve valvuloplasty		
	- Aortic valve valvuloplasty		
	- Coarctation dilation - Mitral valve valvuloplasty.		
01202	Use of balloon procedure as in Item 1282 - second cardiologist	С	В
01283	cardiac catheterisation	•	_
		С	c
01288	Paediatric cardiac catheterisation	C	C
01289	Paediatric cardiac catheterisation: Infants below the age of one year.	·	•
Cardiac si		•	_
01294	Patent ductus arteriosus.	C C	D D
01295	Pericardiectomy for constrictive pericarditis.	C	D
01297	Coarctation of aorta.	Ċ	D
01299	Systemo-pulmonary anastomosis.	Č	D
01301	Mitral valvotomy: Closed heart technique.	Č	Ď
01302	Heart transplant. Harvesting donor heart.	В	В
01303 01305	Operative implantation of cardiac pacemaker by thoracotomy	Ċ	Ċ
01303	Re-exploration after cardiac-surgery.	C	C
01308	Heart and lung transplant.	C	D
01309	Harvesting donor heart and lungs.	В	В
01311	Pericardial drainage.	C	В
Open hea	•		
01320	Repeat open heart surgery (additional fee above procedure fee)	С	С
01321	Stand-by fee for coronary angioplasty.	В	Α
Atrial sept			
01323		С	D
01323	Osteum secundum. Sinus venosus or osteum primum.	Č	Ď
01325	Ventricular septal defect.	Č	D
01327	Fallot's tetralogy.	С	D
01323	Pulmonary stenosis.	С	D
01331	Transposition of large vessels (venous repair).	С	D
01332	Transposition of great arteries (arterial repair).	С	D
01333	Ebstein's Anomaly.	С	D
01335	Total anomalous venous drainage.	С	D
01337	Creation of atrial septal defect by thoracotomy with or without cardiac bypass.	C	D
01338	Fontan type repair	С	D
Acquired (conditions		
01339	Mitral valve replacement.	С	D
01340	Mitral valvuloplasty	C	D
01341	Aortic valve replacement.	C	D
01342	Tricuspid annulo plasty.	C	C
01343	Double valve replacement.	C C	D D
01344	Acute dissecting aneurysm repair.	C	Đ
01345	Aortic arch aneurysm repair utilising deep hypothermal and circulatory arrest.	U	U
	onary bypass operation (including interpretation of angiogram)	_	Ð
01348	Utilizing saphenous veins.	C	.D
01349	Additional arterial implant any artery.	C	D
01350	Additional double arterial implant: any artery. Aorta-coronary bypass operation with valve replacement or excision of cardiac aneurysm	C	D
01351	Write-Original historic and series teherement of exception of cardiac anomalian	-	-

	onary bypass operation (including interpretation of angiogram)	Ana Grp	Proc Grp
01352	Cardiac aneurysm.	С	D
01353	Ascending/descending thoracic aortic aneurysm repair	С	D
01354	Arrhythmia surgery.	C	D
01355	Cardiac tumour.	C	D
01356	Insertion and removal of intra-acrtic balloon pump (modifier 0005 not applicable).	С	С
	I aorta and iliac artery	_	_
01372	Unruptured	C	D
01373	Ruptured.	C	D
01375 01376	Grafting and/or thrombo-endarteriectomy for thrombosis Aorta bifemoral graft, including proximal and distal endarteriectomy and preparation for anastomosis	C	D D
lliac arten		C	U
01379	Prosthetic grafting and/or Thrombo-endarteriectomy	С	D
Periphera	· · · · · · · · · · · · · · · · · · ·	C	U
-		_	•
01385 01396	Prosthetic grafting. Suture major blood vessel (artery or vein) - trauma (major blood vessel are definde as aorta, innominate artery, carotid artery	C	C C
01390	and vetebral artery, subclavian artery, axillary artery, illiac artery, common femoral and popliteal artery. The vertebral and popliteal arteries are included because of the relevant inaccessibility of the arteries and difficult surgical exposure.)		· C
Grafting v	ein		
01387	Vein grafting proximal to knee joint.	С	D
01388	Distal to knee joint	С	D
01389	Endarterectomy when not part of another specified procedure	С	С
01390	Carotid endarterectomy.	С	D
Embolect	omy ·		
01393	Peripheral embolectomy transfermoral .	В	С
Miscellan	eous arterial procedures		*
01395	Arterial suture: trauma.	В	В
01397	Profundoplasty.	В	C
01399	Distal tibial (Ankle region).	C	D
01401	Femoro-femoral.	C	C
01402 01403	Carotid-subclavian. Axillo-femoral: (Bifemoral + 50%).	C	D D
Veins	Axilio-lettiotal. (Bilettiotal + 50 %).		U
	Linction of analysis usin	Δ	Δ
01407 01408	Ligation of saphenous vein. Placement of Hickman catheter or similar.	A B	A B
	f inferior vena cava :		
<u> </u>		В	C
01410	Abdominal.	ь.	, C
	operation on inferior vena cava :	^	_
	Abdomínal.	С	В
	procedure for varicose veins: ligation of saphenous veln, stripping, multiple ligation including of g veins as indicated:		
01413	Unilateral.	В	В
01415	Bilateral.	В	C
01417	Extensive sub-fascial ligation of perforating veins.	В	,B
01419	Lesser varicose vein procedures	Α	Α
Thrombec		•	•
01425	Inferior vena cava (Trans abdominal).	C B	C
01427	Ilio-femoral.		•
Portal hyp		C	
01429	Porto-caval shunt.	U	D

Splenecto	my	Ana Grp	Proc Grp
Splenecto	my		
01435	Splenectomy (In all cases)	С	С
01436	Splenorrhaphy.	С	С
Excision of	of lymph node for biopsy		
01439	Neck or axilla.	Α	В
01441	Groin.	Α	В
01443	Simple excision of lymph nodes for tuberculosis	Α	В
Radical ex	cision of lymph nodes of neck: total		
01445	Unilateral.	С	D
01447	Suprahyoid unilateral.	C	С
01449	Radical excision of lymph nodes of axilla.	С	С
Radical ex	cision of lymph nodes of groin		
01451	llio-inguinal.	С	С
01453	Inguinal.	С	С
01455	Retroperitioneal lymphadenectomy including pelvic, aortic and renal nodes.	С	D
Bone mar	row biopsy		
01457	By trephine.	Α	Α
01459	Staging laparotomy for lymphoma (including splenectomy)	В	C
	row transplantation		
01450	Cryopreservation of bone marrow or peripheral blood stem cells	В	Α
01450	Plasma/cell separation using designated cell separator equipment (per hour) (specify time used)	В	Α
01456	Preparation of extra-corporeal equipment by the medical practitioner for plasma, platelet and leucocyte pheresis	В	Α
Oral cavit			
		Α	
01461 01463	All dental procedures. Surgical biopsy of tongue or palate: Under general anaesthetic.	A	Α
01465	Surgical biopsy of tongue or palate: Under local anaesthetic	A	Α
01467	Drainage of intra-oral abscess.	Α	Α
01469	Local excision of mucosal lesion of oral cavity.	Α	Α
01471	Resection of malignant lesion of buccal mucosa including radical neck dissection (Commando operation), but not including reconstructive plastic procedure	С	D
01473	Complicated reconstruction following major ablative procedure for head and neck cancer.	С	
01475	Cleft palate: Repair primary deformity with or without pharyngoplasty	C	D
01477	Cleft palate: Secondary repair.	C	C
01478	Velopharyngeal reconstruction with myoneurovascular transfer (dynamic repair)	A	C
01479	Velopharyngeal reconstruction with or without pharyngeal flap (static repair).	C A	C C
01480	Repair of oronasal fistula (large) e.g. distant flap	Ĉ	В
01481	Repair of oronasal fistula (small) e.g. trapdoor: One stage or first stage	Ā	В
01482	Repair of oronasal fistula (large): Second stage Alveolar periosteal or other flaps for arch closure	C	В
01483 01486	Closure of anterior nasal floor	Ā	В
Lips	Ologue of unicitor flood floor		
01485	Local excision of benign lesion of lip.	Α	Α
01487	Resection for lip malignancy.	В	В
Cleft lip	According to the managements.		
	Lip adhesion (claff lip)	Α	В
01484 01489	Lip adhesion (cleft lip) Repair unilateral cleft lip (with muscle reconstruction).	В	Č
01499	Repair bilateral cleft lip (with muscle reconstruction) (one of two stages)	Ā	Ċ
01490	Repair bilateral cleft lip (with muscle reconstruction) (one stage).	В	D
01492	Repair bilateral cleft lip (second stage)	Α	С

Cleft lip	•		Ana Grp	Proc Grp
01493	Total revision of secondary cleft lip deformities.		В	С
01494	Partial revision of secondary cleft lip deformity		A	В
01495	Abbé or Estlander type flap (all stages included).		В	Č
01497			В	В
01499	Lip reconstruction following an injury: Direct repair		В	В
Lip recon	nstruction following an injury or tumour removal		-	-
01501	Flap repair.		В	•
01503	· ·			C
01504	Subsequent stages (see item 0299).		8 B	C B
Tongue	Obsolvant subges foce nom ozsaj.		Б	D
-		•		
01505	·		В	С
01507	Local excision of lesion of tongue.		Α	Α
Palate, uv	vula and salivary glands			
01509	Wide excision of lesion of palate.		В	В
01511			C	С
01513	Excision of ranula.		В	Α
01515			С	·B
01517			С	С
01519	Excision of submandibular salivary gland with suprahyold dissection		C	С
01521	Excision of submandibular salivary gland: With radical neck dissection.		С	D
01523	Local resection of parotid tumour.		₿	В
01525	Partial parotidectomy.		С	C
01527	Total parotidectomy.		С	С
01529	Extracapsular Parotidectomy		С	D
01531	Drainage of parotid abscess.		Α	Α .
01533	Closure of salivary fistula.		В	В
015 35	Dilatation of salivary duct.		В	Α
01537	Operative removal of salivary calculus.		В	Α
01539	Meatotomy: Salivary duct.		В	Α
01541	Branchlal cyst and/or fistula: Excision.		В	В
01543	Excision of cystic hygroma		В	. В
01544	Ludwig's Angina: Drainage		В	A
Oesopha	gus			
01545	Oesophagoscopy with rigid instrument: First and subsequent		В	Α
01549	Oesophagoscopy with dilatation of stricture.		В	В
01550	With removal of foreign body.		В	В
01551	With insertion of indwelling oesophageal tube.		В	В
01552	Injection of oesophageal varices (endoscopy inclusive)		В	В
01553	Subsequent injection of oesophageal varices (endoscopy inclusive).		В	В
01554	Per-oral small bowel biopsy.		В	Α
01555	Repair of tracheal oesophageal fistula and oesophageal atresia.		C	D
01557	Oesophageal dilatation.		В	Α
Oesophag	gectomy			
01559	Two stage.		C	D
01560	Three stage.		Č	D
01561	Thoraco-abdominal oesophagogastrectomy .		Č	D
	rnia and diaphragmatic hernia repair		-	-
01563			•	ъ
01565	With anti-reflux procedure. With Collis Nissen oesophageal lengthening procedure		C	D D
01303	Print Oolik Priodest desophaged lengthening procedure		U	

Hiatus he	rnia and diaphragmatic hernia repair	<u>A</u> na Grp	Proc Grp
01566 01567	Private fee: Gastroplasty.	C	D
	Bochdalek hemia repair in newbom.	C	C
01568	Hiatus hernia and diaphragmatic repair: Revision after previous repair.	C	D
01569	Heller's operation.	C	C
01575	Insertion of indwelling oesophageal tube - laparotomy	В	В
01578	Oesophageal motility (2 channel + pneumograph)	C	В
01579	Oesophageal substitution (without oesophagectomy) using colon, small bowel or stomach	С	D
01580	Oesophageal motility (3 Channel + pneumograph + pH pull-through)	С	В
01581	Removal of benign oesophageal tumours.	С	D
01582	Oesophageal motility (3 channel + pneumograph - ECG + provocative tests for oesophageal spasm vs. myocardial ischaemia)	C	С
01583	Excision of intrathoracic oesophageal diverticulum.	С	C
Stomach			
01587	Upper gastro-intestinal fibre-optic endoscopy - Own equipment	В	В
01588	Plus polypectomy	В	С
01589	Endoscopic control of gatrointestinal haemorrhage from upper gastrointestinal tact, intestines or large bowel by injection of	Α	В
	vasoconstrictors and/or schleroses (endoscopic haemostasis) to be added to gastroscopy (item 1587) or colonoscopy (item 1653): Add		
01591	Upper gastro-intestinal endoscopy with removal of foreign bodies (stomach)	В	В
01597	Gastrostomy or Gastrotomy	В	В
01599	Pyloromyotomy (Rammstedt).	В	В
01601	Local excision of ulcer or benign neoplasm	В	В
Vagotomy	• •		
01603	Abdominal.	B	С
01604	Thoracic.	С	C
01605	Truncal or selective with drainage procedures.	В	С
01607	Vagotomy and antrectomy	В	D
01609	Highly selective vagotomy.	В	C
01611	Pyloropiasty.	В	В
01613	Gastroenterostomy	В	В
01615	Suture of perforated gastric or duodenal ulcer or wound or injury	В	Ċ
01617	Partial gastrectomy.	Č	Ď
01619	Total gastrectomy.	Č	D
01621	Revision of gastrectomy or gastro-enterostomy.	Č	D
01621	Gastro-oesophageal operation for portal hypertension (Tanner)	Č	D
		Ü	U
Duodenur			
01626	Endoscopic examination of the small bowel beyond the duodenojejunal flexure with biopsy with or without polypectomy with or without arrest of haemorrhage (enteroscopy)	Α	В
Intestines	•		
01634	Enterotomy or Enterostomy.	В	В
01635	Intestinal obstruction of the newborn,	С	С
01637	Operation for relief of intestinal obstruction	С	С
01639	Resection of small bowel with enterostomy or anastomosis	С	С
01641	Entero-enterostomy or entero-colostomy for bypass	С	В
01645	Suture of intestine (small or large): Perforated ulcer, wound or injury	В	В
01647	Closure of intestinal fistula	В	C
01649	Excision of Meckel's diverticulum	В	В
01651	Excision of lesion of mesentery.	В	В
01652	Laparotomy for mesenteric thrombosis	Ċ	D
	-optic colonoscopy	-	-
		В	В
01653	With own equipment (including biopsy)	J	D

Total fibro	e-optic colonoscopy •	Ana Grp	Proc Grp
01654	Fibre-optic colonoscopy with removal of polyps: Own equipment.	В	С
01656	Left sided fibre-optic colonoscopy.	В	В
01657	Right or left hemicolectomy or segmental colectomy.	С	D
01658	Reconstruction of colon after Hartman's procedure	В	Ċ
01661	Colotomy: Including removal of tumour or foreign body.	В	В
01663	Total colectomy.	Č	Ď
01665	Colostomy or ileostomy isolated procedure.	В	В
01666	Continent ileostomy pouch (all types).	Ċ	D
01667	Colostomy Closure	В	C
01668	Revision of ileostomy pouch	Č	D
01669	Total proctocolectomy and ileostomy.	Č	D
01670	Proctocolectomy, ileostomy and ileostomy pouch	Č	D
01671	Colomyotomy (Reilly operation)	В	C
Appendix			C
		_	
01673	Drainage of appendix abscess	В	C
01675	Appendicectomy.	В	В
Rectum a	·		
	Fibre-optic sigmoidoscopy	Α	В
01677	Sigmoidoscopy: First and subsequent, with or without biopsy.	Α	Α
01678	Fibre-optic sigmoidoscopy, plus polypectomy.	Α	В
0167 9	Sigmoidoscopy with removal of polyps, first and subsequent	Α	Α
Proctosco	ppy with removal of polyps		
01681	First time.	Α	Α
01683	Subsequent times,	Α	A
01685	Endoscopic fulguration of tumour.	В	A
01687	Anterior resection of rectum performed for carcinoma of rectum including excision of any part of proximal colon necessary	C	D
01688	Total mesarectal excision with colo-anal anastomosis and defunctioning enterostomy or colostomy	В	D
01689	Perineal resection of rectum	Ċ	В
Abdomino	p-perineal resection of rectum		
01691	Abdominal surgeon.	C	. D
01693	Local excision of rectal tumour (posterior approach)	В	C
01695	Combined abdomino-anal pull-through procedure for Hirschsprung's disease, rectal agenesis or tumour.	C	D
	prolapsed rectum: abdominal	C	U
		_	_
01697	Roscoe Graham Moskovitz	, C	D
01699	Ivalon sponge.	C	C
01701	Perineal.	Ċ	C
01703	Thierisch suture.	B	A
01705	Incision and drainage of peri-anal abscess.	A	A
01707	Drainage of submucous abscess.	A	A
01709	Drainage of ischio-rectal abscess.	A	В
01711	Excision of pelvi-rectal fistula	В	C
01713	Excision of fistula-in-ano	A	В
01715	Operation for fissure-in-ano	Α	Α
01719	Rubber band ligation of haemorrhoids: per haemorrhoid	A	Α
01723	Haemorrhoidectomy.	Α	В
01725	Drainage of external thrombosed pile.	Α	Α
01727	Multiple procedures (haemorrhoids, fissure, etc.).	Α	В
01729	Excision of anal skin tags	A	, А
01731	Operation for low imperforate anus.	C	В

		Ana Grp	Proc Grp
Repair of (prolapsed rectum; abdominal		
01733	Anoplasty: Y-V-plasty.	C C	A B
01735	Anal sphincteroplasty for incontinence.	A	A
01737	Dilation of ano-rectal stricture.	Ĉ	Ĉ
01739	Closure of recto-vesical fistula	Ċ	Č
01741	Closure of recto-urethral fistula	Ü	•
Liver			
01743	Needle biopsy of liver.	A	A
01745	Biopsy of liver by laparotomy.	8 B	B B
01747	Drainage of liver abscess or cyst.	Ь	ь
Hemi-hep	atectomy	<u>, , , , , , , , , , , , , , , , , , , </u>	ъ
01749	Right.	C	D
01751	Left.	C	D
01753	Partial or segmental hepatectomy.	C	D D
01755	Liver transplant.	C	C
01756	Harvesting donor hepatectomy.	B C	C
01757	Suture of liver wound or injury.	C	·
Biliary tra	ct	_	_
01759	Cholecystostomy.	В	В.
01761	Cholecystectomy.	C	С
01762	Cholecystectomy and operative cholangiogram.	C	С
01763	With exploration of common bile duct.	C	D
01765	Exploration of common bile duct: Secondary operation	C	D
01767	Reconstruction of common bile duct.	C	D C
01769	Cholecysto-enterostomy or gastrostomy.	B C	C
01770	Endoscopic placement of biliduodenal endoprosthesis (125,00 units for sphincterectomy + 25,00 units for insertion of endoprosthesis)		
01772	Endoscopic placement of a nasobiliary stent.	C	В
01773	Transduodenal sphincteroplasty.	C	C
01774	Balloon dilatation of common bile duct strictures.	C	В
01775	Excision choledochal cyst with reconstruction.	C C	D D
01777	Porto-enterostomy for biliary atresia.	C	U
Pancreas		_	
01778	Pancreas: ERCP: Endoscopy + catheterisation of pancreas duct or choledochus.	C	В
01779	Endoscopic exploration of the common vile duct performed following endoscopic retrograde choangiography to be added to ERCP (item 1778): Add	Α	В
01782	Endoscopic sphincterotomy.	C	В
01783	Drainage of pancreatic abscess	В	C
01785	Internal drainage of pancreatic cyst.	В	C
01789	Pancreatico-duodenectomy	. C	D
01791	Local, partial or subtotal pancreatectomy.	C	C
01793	Distal pancreatectomy with internal drainage.	C	D C
01795	Triple anastomosis for carcinoma of pancreas.	C	C
Pneumo-	peritoneum	_	_
01797	First	В	A
01799	Repeat.	В	A
01807	Add to open procedure where procedure was performed through a laparoscope (for anaesthetic refer to modifier 0027).	В В	A C
01809	Laparotomy.	C	D
01810	Radical removal of retro-peritoneal malignant turnours: including sacro-coccygeal and pre-sacral.	В	В
01811	Suture of burst abdomen	C	В
01812	Laparotomy for control of surgical haemorrhage.	-	_

Pneumo-p	peritoneum	÷	Ana Grp	Proc Grp
01813	Drainage of subphrenic abscess.		В	С
Drainage	of other intraperitoneal abscess (excluding appendix abscess)			
01815	Per abdomen.		В	C
01817	Transrectal drainage of pelvic abscess.		Ā	В
	r femoral hernia :			J
-			_	_
01819	Adult.		В	В
01821	Child, under 14 years.		В	В
01823	Inguinal hemia: Infant under one year.		В	B
01825	Recurrent ingularly or femoral hemia.		В	C
01827	Strangulated hemia requiring resection of bowel.		C B	C A
01829	Epigastric hernia.		D	A
Umbilical				
01831	Adult.		В	В
01833	Child under 14 years.		В	A
01835	Incisional hemia.		В	C
01837	Repair of omphalocele in new-born (one or more procedures).		С	D
Kidney				
01839	Renal biopsy, per kidney, open.		В	В
01841	Renal biopsy (needle).		Α	Α
Nephrecto	omy:			
01853	Primary nephrectomy.		C	С
01855	Secondary nephrectomy.		С	Ð
01857	Radical nephrectomy with regional lymphadenectomy for turnour.		С	Ð
01859	Partial		С	D
01861	Symphysiotomy for horse-shoe kidney.		В	Đ
01863	Nephro-ureterectomy.		С	D
01865	Nephrotomy with drainage nephrostomy.	•	В	C
01869	Nephrolithotomy.		·B	C
01871	Staghorn stone - surgical.		В	D
01873	Suture renal laceration (renorraphy).		В	C
01875	Percutaneous aspiration cyst: Nephrostomy, pyelostomy		A	A
01877	Operation for renal cyst: Marsupialisation or excision		В	C
01879	Closure renal fistula.		B	C
01881	Pyeloplasty.		C B	C C
01883	Pyelostomy.		C	Č
01885	Pyelolithotomy Complicated pyelolithotomy (e.g. solitary, ectopic, horse-shoe kidney or secondary operation).		č	Č
01887		•	č	Č
01889	Nephrectomy for Allograft: Living or dead	•	В	В
01891	Pennephric abscess or renal abscess: Drainage.		Č	Č
01893 01894	Aberrant renal vessels: Repositioning with pyeloplasty Auto transplantation of kidney.		č	Đ
01895	Allo transplantation of kidney.		Č	D
Ureter	and burispin material of manager	•		
01897	Ureterorrhaphy: Suture of ureter		В	С
01898	Lumbar approach.		В	· c
01899	Ureteroplasty.		В	Ċ
01901	Ureterolysis.	•	В	В
01902	Lumbar approach.	•	В	С
01903	Ureterectomy only.		В	В
3.003				

Ureter		Ana Grp	Proc Grp
01905	Livetoralithotomy	В	В
	Urelerolithotomy.	_	_
	•	В	В
01907	Unilateral.	В	C
01909	Bilateral .	U	· ·
Uretero-er	terostomy:	_	_
01911	Unilateral.	C	В
01913	Bilateral.	C	C
01915	Uretero-ureterostomy.	C C	B C
01917	Transuretero-ureterostomy.	C	Č
01919	Closure of ureteric fistula.	В	C
01921	Immediate deligation of ureter.	В	Č
01923	Ureterolysis for retrocaval ureter with anastomosis.	В	Č
01925	Uretero-pyelostomy.		•
Uretero-ne	eo-cystostomy:	_	_
01927	Unilateral.	C	C
01929	Bilateral.	C	D
0193 1	With Boariplasty.	C	C C
01933	Uretero-sigmoidostomy with rectal bladder and colostomy	C C	C
01935	Uretero-ileal conduit.	C	U
Replacem	ent of ureter by bowel segment:	_	
01937	Unilateral	C	D
01939	Bilaterali	С	D
Ureterosto	omy-in-situ:		
01941	Unilateral	В	В
01943	Bijateral	В	С
Bladder			
01945	Instillation of radio-opaque material for cystography or urethrocystography.	Α	Α
01947	Instillation of anti-carcinogenic agent including retention time, but not cost of material or hydrodilatation of bladder	Α	Α
01949	Cystoscopy: Hospital equipment.	Α	Α
01951	And retrograde pyelography or retrograde ureteral catheterisation: Unilateral or bilateral	В	Α
01952	J J Stent catheter.	, В	Α
01953	With hydrodilatation of the bladder for interstitial cystitis	В	Α
01954	Urethroscopy.	В	A
01955	And bilateral ureteric catheterisation with differential function studies requiring additional attention time.	В	В
01957	With dilatation of the ureter or ureters.	В	A
01959	With manipulation of ureteral calculus.	В	A
01961	With removal of foreign body or calculus from urethra or bladder.	В	A
01963	With fulguration or treatment of minor lesions, with or without blopsy.	В	A
01964	And control of haemorrhage and blood clot evacuation	В	A
01965	And catheterisation of the ejaculatory duct.	В	A A
01967	With ureteric meatotomy: Unilateral or bilateral	В	Â
01969	And cold biopsy.	B B	В
01971	With cryosurgery for bladder or prostatic disease	В	В
01973	With incision fulguration, or resection of bladdemeck and/or posterior urethra for congenital valves or obstructive hypertrophic bladdemeck in a child		_
01975	Ultraviolet cystoscopy for bladder tumour.	В	Α
01975	Optic urethrotomy.	Ā	В
01977	Transuretheral resection of ejaculatory duct.	В	Α
01311	Commence of the Commence of th		

Internal u	rethrotomy:	A== C==	D 0
	rethrotomy:	Ana Grp	Proc Grp
01979	Female.		_
01981	Male.	A	A
01983	Transuretheral resection of bladder tumour.	A	A
01984	Transuretheral resection of bladder tumours: Large multiple tumours.	C	В В .
	theral resection of bladderneck:	Ç	ъ.
01985		_	_
	Female or child.	C	В
01986	Male.	C	В
01987 01989	Litholapaxy.	C	В
01909	Cystometrogram.	C	Α
01991	Flowmetric bladder, studies with videocystograph	C	A
01993	Without videocystograph. Voiding cysto-urethrogram.	C	A
01995	Percutaneous aspiration of bladder.	C	A
01996	Bladder catheterisation - male (not at operation)	. A	A
01999	Percutaneous cystostomy.	- A - A	A
	•	· M	Α
Total cys	·		
02001	After previous urinary diversion.	С	D
02003	With conduit construction and ureteric anastomosis	C	. D
02005	Cystectomy with substitute bowel bladder construction with anastomosis to urethra or trigone	C	D
02006	Cystectomy with continent urinary diversion (e.g. Kocks Pouch).	C	0
02007	Partial cystectomy.	C	C
02008 02009	Continent urinary diversion without cystectomy (e.g. Kocks Pouch).	C	D
02009	Radical total cystectomy with block dissection, ileal conduit and transplantation of ureters.	C	D
02010	Reversion of temporary conduit. Partial cystectomy with uretero-neo-cystostomy	C	D
02011	Reversion of conduit with major urinary tract reconstruction	C	C D
02012	Diverticulectomy (independent procedure): Multiple or single .	В	В
02015	Suprapublic cystostomy.	В	В
02016	Abdomino-neo-urethrostomy.	В	Č
02017	Open loop fulguration or excision of bladder tumour	В	В
02019	Operation for vesico-vaginal or urethra- vaginal fistula	Č	Č
02020	Repair of vesico vaginal fistula: Abdorninal approach.	Č	Č
02021	Vesico-plication (Hamilton Stewart).	Č	В
02023	Veslco-urethrapexy for correction or urinary incontinence: Abdominal approach.	Ċ	С
02025	Vesico-urethrapexy with rectus sling.	Ċ	С
Open ope	ration for ureterocele:		
02027	Unilateral.	С	. в
02029	Bilateral,	C	C
	action of ectopic bladder exclusive of orthopaedic operation (if required):	J	•
		_	•
02031	Initial .	C	C
02033	Subsequent.	C	A
02035 02037	Cutaneous vesicostomy. Cystopiasty, cysto-urethraplasty, vesicolysis.	C	B B
02037	Operation for ruptured bladder.	B	В
02039	Enterocystoplasty.	Č	C
02041	Cysto-lithotomy.	В	В
02045	Excision of patent-urachus or urachal cyst.	В	8
02047	Drainage of perivesical or prevesical abscess	Ā	В
JEU .,	and a Lamanan a Lamanan andanan	- •	_

Evacuation	on of clots from bladder :	Ana Grp	Proc Grp
Evacuation	n of clots from bladder :		
02049	Other than post-operative.	Α	Α
02050	Post-operative.	В	
02051	Simple bladder lavage: Including catheterisation.	Α	Α
Bladder n	eck plasty :		
02053	Male.	В	В
02057	Female.	В	В
Open bio	osy of urethra:		
02059	Male.	Α	Α
02061	Female.	Α .	Α
Dilatation	of urethral stricture: by passage sound:		
02063	Initial (male).	Α	Α
02065	Subsequent (male).	Α	Α
02067	By passage of filiform and follower (male).	Α	Α
02069	Dilatation of female urethra	Α	A
02071	Urethrorraphy: Suture of urethral wound or injury	C	В
02073	External urethrotomy: Pendulous urethra (anterior).	В	В
Urethrapi	asty: pendulous urethra		
	First stage.	В	8
02077	Second stage.	В	C
02079	Reconstruction of female urethra.	В	C
02081	Reconstruction or repair of male anterior urethra (one stage).	В	С
	uction or repair of prostatic or membranous urethra	_	_
02083	First stage.	В	C
02085	Second stage .	В	C
02086	If done in one stage.	В	D C
0208 7 02089	Urethral diverticulectomy: Male or female Marsupialisation of urethral diverticula: Male or female	8 B	Ā
Total uret	·	J	^
	·	n	•
02091	Female.	В · В	C
020 93 020 95	Male . Drainage of simple localised perineal urinary extravasation .	A	A
02097	Drainage of extensive perineal uninary extravasation.	В	В
02099	Fulguration for urethral caruncle or polyp.	Ā	Ā
02101	Excision of urethral caruncle.	A	A
02103	Simple urethral meatotomy.	Α	Α
Incision o	f deep peri-urethral abscess		
02105	Female.	Α	Α
02107	Male.	Α	Α
02109	Badenoch pull-through for intractable stricture or incontinence.	В	С
02111	External sphincterotomy.	В	В
02113	Drainage of Skenegland abscess or cyst.	A	A
02115	Operation for correction of male urinary incontinence with or without introduction of prostheses (excluding cost of prostheses)	C	C
02116	Urethral meatoplasty.	В	A
02117 02121	Closure of urethrostomy or urethro-cutaneous fistula (independent procedure). Closure of urethrovaginal fistula: Including diversionary procedures.	A C	A C
Penis	Chosaic of arcentoregular nature, including arcerolary procedures.	J	3
	Diaggu of pagis (Independent procedure)	Λ	۸
02123	Biopsy of penis (independent procedure).	Α	A

Destruction	n of condylomata : chemo- or cryotherapy:	Ana Grp	Proc Grp
Destruction	n of condylomata : chemo- or cryotherapy:		
02125	Limited number (see item 2317).	Α	Α
02127	Multiple extensive.	Α	Α
Electrodes			
02129	Limited number.	A	A
02131	Multiple extensive.	Α	Α
Circumcis			
02132 02133	Ligation of abnormal venous drainage. Clamp procedure.	A A	A A
02133	Surgical excision other than by clamp or dorsal slit, any age.	Â	Ä
02139	Dorsal slit of prepuce (independent procedure).	Ä	A
	eration on penis		
02141	Plastic operation for insertion of prostheses.	С	8
02143	For straightening of chordee e.g. hypospadias with or without mobilisation of urethra.	С	В
02145	For straightening of chordee with transplantation of prepuce	С	В
02147	For Injury: Including fracture of penis and skingraft if required.	C	C
02149	For epispadias distal to the external sphincter	C	C
02153 02154	Plastic operation for epispadias with incontinence. Induction of artificial erection	A	C A
Hypospad		•	
02155	Urethral reconstruction.	С	С
02155	Subsequent procedures for repair of urethra: Total	В	В
02159	Urethraplasty: Complete, one stage for hypospadias	С	D
Total amp	utation of penis		
02161	Without gland dissection.	В	C
02163	With gland dissection.	C	D
Partial am	putation of penis		
02165	With gland-dissection.	С	С
02167	Without gland-dissection.	В	В
02169	Injection procedure for Peyronies disease	Α	A
Priapism			
02171	Irrigation of corpora cavemosa for priapism.	A C	C
02173 02174	Shunt procedure: Any type	В	A
	Stab shunt. I epididymis		,,
		Α	Α.
02175	Testis biopsy, needle (independent procedure). psy, incisional: independent procedure	^	
	Unilateral.	Α	Α
02177 02179	Bilateral.	Ä	Ä
02173	Biopsy of epididymis, needle.	A	Α
02183	Puncture aspiration hydrocoele with or without injection of medication	Α	Α
02185	Operation for maldescended testicle: Including hemiotomy	В	В
02187	Operation for torsion appendix testis.	В	A
02189	Operation for torsion testis with fixation of contralateral testis	В	₽
	omy (total or subcapsular):	_	
02191	Unilateral.	B B	A B
02193 02195	Bilateral. Radical operation for malignant testis: Excluding gland dissection.	В	В.
UZ 133	Tradical operation for many time tools. Excusuling giving discounting	_	. .

Orchidect	omy (total or subcapsular):	Ana Grp	Proc Grp
02197	Operation for hydrocoele or spermatocoele.	В	Α
02199	Varicocelectomy.	В	A
02201	Abdominal ligation of spermatic vein for varicoccele	В	Α
Epididym	ectomy:		
02203	Unilateral.	В	В
02205	Bilateral.	В	В
02207	Vasectomy: Unilateral or bilateral (no extra fee to be charged if done in combination with prostatectomy	Α	Α
02209	Vasotomy: Unilateral or bilateral.	Α	Α
-	n, seminal vesiculogram:		
02210	Unilateral	В	A
02211	Bilateral.	B B	A
02212 02213	Insertion of testicular prosthesis: Independent procedure (exclusive of cost of material). Suture or repair of testicular injury.	В	A A
02215	Incision and drainage of testis or epididymis e.g. abscess or haematoma.	В	В
02217	Excision of local lesion of testis or epididymis.	В	Ā
Vaso-vas	· •		
02219	Unilateral.	Α	В
02221	Bilateral.	Α	В
Epididym	o-vasostomy:		
02223	Unilateral.	Α	В
02225	Bilateral.	Α	В
02227	Incision and drainage of scrotal wall abscess.	Α	Α
02229	Excision of Mullerian duct cyst.	В	Ċ
02231	Excision of lesion of spermatic cord.	A	В
02233	Seminal Vesiculectomy.	В	C _.
Prostate		_	
02235	Biopsy prostate: Needle or punch, single or multiple, any approach.	A	A
02237 02239	Biopsy, prostate, incisional, any approach. Transurethral drainage of prostatic abscess.	8 8	B A
02239	Perineal drainage of prostatic abscess.	В	В
02243	Trans-urethral cryo-surgical removal of prostate.	В	В
02245	Trans-urethral resection of prostate.	С	С
02247	Trans-urethral resection of residual prostatic tissue 90 days post-operative or longer.	В	Α
02249	Trans-urethral resection of post-operative bladder neck contracture.	В	В
Prostatec	tomy: perineal:		
02251	Sub-total.	C	С
02253	Radical.	C	D
02254	Pelvic lymphadenectomy.	C C	C
02255	Supra-pelvic, transvesical.	C	C
Retropubi		•	С
02257 02259	Sub-total. Radical.	C	D
02259	Prostate brachytherapy	В	Č
Vulva and	• • •	_	_
02271	Removal of tag or polyp.	Α	Α
02277	Removal of small superficial benign lesions.	Ä	Ä
02273	Biopsy with suture in theatre (excluding after-care).	A	Α
02274	Laser therapy of vulva and/or vagina (colposcopically directed)	Α	В
02275	Reduction labial hypertrophy.	В	В

Vulva and	introitus	Ana Grp	Proc Grp
02277	Removal of extensive benign vulva turnour.	В	В
Secondary	perineal repair		
02279	Repair second degree tear	В	Α
02280	Repair third degree tear.	В	B
02281	Excision of inclusion cyst	В	Α
02283	Hymenectomy.	В	A
02285	Drainage haematocolpos.	A	A
02287	Clitoris repair for injury: Including skin graft if required	В	B C
02288	Citoral reduction	B A	A
02289	Denervation or alcohol infiltration vulva (Woodruff)	В	A
02291 02293	Vulva: Undercutting skin (ball).	Ā	Ä
	Vulva and introitus: Drainage of abscess.	••	,,
Bartholin		Α.	۸
02295	Bartholin abscess marsupialisation.	A A	A
02297	Bartholin gland excision.	В	Ď
02299	Bartholin radical excision for malignant lesion.		
· · · · · · ·	for enlarging introitus	_	
02301	Fenton plasty.	B B	A B
02303	Bilateral Z-plasty.	В	В
Vulvector	ny	_	_
02305	Partial vulvectomy	В	C
02307	Vulvectomy.	В	C D
02309	Radical vulvectomy with bilateral lymphadenectomy	C	D
02311	Radical vulvectomy with bilateral lymphadenectomy, plus deep lymph gland dissection.	C	В
Vaginal p	ocedures and operations		
02313	Examination under anaesthetic when no other procedures are performed.	·A	A
Destruction	on of condylomata by chemo-, cryo- or electrotherapy, or harmonic scalpel:		
02316	First lesion.	Α	Α
02317	Limited repeat.	A	Α
02318	Widespread.	A	·A
02319	Excision of cysts or tumours.	A	A A
02321	Drainage of vaginal abscess	A C	В
02323	Reconstruction of vagina after atresia.	· ·	U
Construct	ion of artificial vagina:	,	_
02325	Construction of artificial vagina: Labial fusion.	C	C C
02327	Construction of artificial vagina: Macindoe type	C	·C
02329	Construction of vagina: Bowel pull-through operation: Two surgeons: Each.	В	В
02331	Vaginal septum removal		_
Colpotom		Α	·A
02339	Colpotomy: Diagnostic (excluding after-care).	В	В
02341	Colpotomy: Therapeutic, with or without sterilisation	J	
Vaginal h	ysterectomy		
02343	Vaginal hysterectomy. Without repair.	C	C D
02345	Vaginal hysterectomy. With repair.	Č	D
02357	Vaginal hysterectomy and repair with unilateral or bilateral salpingo-oopherectomy.	Č	Ð
02361	Vaginal hysterectomy and repair for total prolapse	C	Č
02363	Fothergill or Manchester repair operation Repair of recurrent enterocele or vault prolapse (except at the time of hysterectomy).	Č	č
02365 02366	Posterior repair alone.	В	В
02300	t valetar tapalit alatte.		

	·		
Vaginal h	ysterectomy	Ana Grp	Proc Grp
02367	Other operations for prolapse: Anterior repair - with or without posterior repair.	В	С
02368	Uterovesical fistula.	С	С
02369	Repair of Vesico- or urethro-vaginal fistula.	С	С
02370	Repair of V.V.F Obstetric or radiation.	С	С
02371	Closure of uretero-vaginal fistula.	С	С
02372	Closure of uretero-vaginal fistula: Obstetric or radiation	С	C
02373	Closure of recto-vaginal fistula	С	В
02374	Closure of recto-vaginal fistula: Obstetric or radiation	С	С
02375	Colpocleisis.	В	В
02377	Le Fort operation.	В	В
02379	Schauta operation.	С	D
02381	Vaginectomy.	С	D
02383	Synchronous combined hysterocolpectomy: (one or two surgeons - total fee).	С	D
02385	Vaginal laceration or trauma: Repair.	В	Α
Cervix			
02391	Cervix: Canal reconstruction.	В	С
02395	Cryo- or electro-cauterisation, or Lietz of cervix (excluding cost of disposable loop electrode): Under anaesthetic	В	Α
02396	Laser or harmonic scalpel treatment of the cervix	Α	В
02397	Dilation of cervix for stenosis and insertion prosthesis and Budge suture.	В	Α
Biopsy			
02399	Punch biopsy (excluding after-care).	Α	Α
02400	Biopsy during pregnancy (excluding after-care).	Α	Α
02403	Wedge biopsy: Cervix (excluding after-care).	Α	Α
02404	Biopsy: Wedge during pregnancy: Cervix (excluding after-care).	Α	Α
02405	Cone biopsy: Cervix (excluding after-care).	Α	Α
02407	Amputation: Cervix.	В	В
02409	Cervix encirclage: McDonald stitch.	В	· A
02411	Cervix encirclage: Shirodkar suture.	В	Α
02413	Cervix encirclage: Lash.	В	Α
02416	Cervix: Removal items 2409 and 2411 with anaesthetic in theatre.	Α	Α
Repair of	tears		
02417	Emmet repair of tears.	В	Α
02418	Sturmdorff repair of tears.	В	Α
Extirpatio	n of cervical stump		
02421	Extirpation of cervical stump: Vaginal.	С	В
02423	Extirpation of cervical stump: Abdominal.	Ç	В
02425	Removal of cervical polyps (excluding after-care).	Α	Α
02427	Removal of cervical myomata.	В	Α
Colposco	ру		
02429	Colposcopy (excluding after-care).	Α	Α
Uterus			• •
02433	Embryo transfer.	В	٨
02434	Endometrial biopsy (excluding after-care).	A	A A
Hysterosc		^	^
•		٨	
02435	Hysterosalpingogram (excluding after-care).	A	A
02436	Hysteroscopy (excluding after-care).	В	A
02437 02438	Hysteroscopy and D&C (excluding after-care).	В	A
02436	Hysteroscopy and removal of uterine septum (excluding after-care). Hysteroscopy and division of endometrial and endocervical bands (excluding after-care).	B B	В
U2433	nysteroscopy and division of endomental and endocervical datus (excutding after- care).	Þ	Α

Hysterose	сору	Ana Grp	Proc Grp
02440	Hysteroscopy and polypectomy (excluding after-care)	В	В
02441	Hysteroscopy and myomectomy (excluding after-care)	В	В
02442	Insertion of I.U.C.D. (excluding after-care).	Ā	Ā
Evacuation	on of uterus		
02443	D&C: (excluding after-care).	Α	Α
02444	Fractional D&C (excluding after-care).	A	A
02445	Evacuation of uterus: Incomplete abortion: Before 12 weeks gestation	В	Ä
02447	Evacuation of uterus, incomplete abortion: After 12 weeks gestation.	B	В
02448	Termination of pregnancy before 12 weeks.	В	Ā
02449	Evacuation: Missed abortion: Before 12 weeks gestation	B	Ä
02451	Evacuation: Missed abortion: After 12 weeks gestation	В	В
02452	Termination of pregnancy after 12 weeks - administration of intra/extra amniotic prostaglandin.	В	Ä
02453	Evacuation hydatidiform mole.	В	В
02455	Evacuation uterus post-partum.	В	Ä
02461	Ventrosuspension.	В	В
02463	Uteroplasty: Strassman.	С	- B
02465	Uteroplasty: Tompkins.	С	В
02467	Myomectomy.	С	В
02469	Subtotal hysterectomy with or without unilateral or bilateral salpingo-oopherectomy.	В	В
02471	Total abdominal hysterectomy: With or without unilateral/ bilateral salpingo-oophorectomy - uncomplicated	В	С
02473	Total abdominal hysterectomy plus vaginal cuff with or without unilateral or bilateral salpingo-oophorectomy	В	C
02475	Radical abdominal hysterectomy with bilateral lymphadenectomy (Wertheim).	C .	D.
. 02477	Abdominal hysterotomy with or without sterilisation	В	С
02478	Non-surgical endometrial destruction, any method, not utilising hysteroscopic instrumentation or assistance.	В	С
02479	Surgical endometrial destruction: Any method, utilising hysteroscopic instrumentation or assistance.	В	С
Fallopian	tubes		
02481	Insufflation Fallopian tubes (excluding after-care).	Α	A ´
02483	Salpingolysis.	В	В
02485	Salpingostomy.	С	С
02487	Tuboplasty tubal anastamosis or re-implantation.	С	С
02489	Ectopic pregnancy under 12 weeks (salpingectorny)	С	В
02490	Ectopic pregnancy under 12 weeks (salpingostomy)	С	С
02491	Ectopic pregnancy - after 12 weeks.	С	С
02492	Salpingectomy: Uni- or bilateral or sterilisation for accepted medical reasons	В	В
Laparosco	рру		
02493	Laparoscopy (excluding after-care).	8	В
02496	Plus aspiration of a cyst (excluding after-care).	В	В
02497	Plus sterilisation.	В	В
02499	Plus biopsy (excluding after-care).	В	В
02500	Plus ablation of endometriosis by laser, harmonic scalpel or cautery	В	В
02501	Plus cauterisation and/or tysis of adhesions.	B	В
02 502	Plus aspiration of follicles (IVF) (excluding after-care)	В	В
02503	Plus ovarian drilling: add	В	В
02504	Plus Gamete intra fallopian tube transfer(includes follicle aspiration) (GIFT).	B	C
02505	Plus laparoscopic uterosacral nerve ablation: add	В	В
Ovaries			
02525	Wedge resection of ovaries, unilateral or bilateral.	В	В
02527	Removal of ovarian tumour or cyst.	В	В
02529	Oophorectomy: Unil- or bilateral	В	В
02531	Ovarian carcinoma debulking and omentectomy.	С	D
	\cdot		

Ovaries		Ana Grp	Proc Grp
02532	Ovarian carcinoma - Abdominal hysterectomy, bilateral salpingo-oophorectomy, debulking and omentectomy.	С	D
Exenterat		Ü	J
02535	Exenteration: Anterior.	С	D
02537	Posterior exenteration.	Č	D
02539	Exenteration total.	Č	Đ
02541	Presacral neurectomy.	C	В
02543	Moschowitz operation.	С	В
Operation	ns for stress incontinence		
02545	Marshall-Marchetti-Kranz: Operation.	В	С
02546	Urethro-vesicopexy (Abdominal approach).	В	С
02547	Burch colposuspension.	В	С
02549	Sacro-colposuspension with or without mesh	С	C
02550	Urethro-vesicopexy (combined abdominal and vaginal approach).	В	С
02551	Laparotomy.	В	C
02552	Removal benign retroperitoneal tumour.	C	C
02553	Radical removal of malignant retro-peritoneal tumour	C	D
02554	Drainage of pelvic abcess per abdomen	В	C
025 56 025 58	Drainage of pelvic abcess per vagina(refer item 2341)	В	В
02560	Drainage intra-abdominal abscess - delayed closure. Surgery for moderate endometriosis (AFS stages 2 + 3) any method.	В	D
02561	Surgery for severe endometriosis (AFS stage 4 - rectovaginal septum), any method (may not be used with another procedure or	C A	C C
02570	as a modifier) Ligation of internal iliac vessels (when not part of another procedure)	С	С
Confinem		C	C
		_	
02614	Global obstetric care: All inclusive fee that includes all modes of vaginal delivery (excluding Caeserean Section) and obstetric care from the commencement of labour until after the post-partum visit (6 weeks visit)	В	
02615	Global obstetric care: All inclusive fee for Caesarean section and obstetric care from the commencement of labour until after the post-partum visit (6 weeks visit)	Α	
Operative	procedures (excluding antenatal care)		
02653	Caesarean - hysterectomy.	С	D
02657	Post-partum hysterectomy.	Č	D
02669	Abdominal operation for ruptured gravid uterus: Repair.	С	С
Angiogra	phy carotis		
02725	Unilateral.	В	Α
02726	Bilateral.	В	Ä
02727	Vertebral artery: Direct needling,	В	A
02729	Vertebral catheterisation.	В	Α
Air encepl	halography and posterior fossa tomography		
02731	Injection of air (independent procedure).	В	Α
	r needling without burring		
02739	Tapping only.	В	Α
02741	Plus introduction of air and/or contrast dye for ventriculography.	В	A
Subdural t	apping:		
02743	First sitting.	Α	Α
02745	Subsequent.	Ä	Ä
	on of burr holes for:	- ·	* *
02747	Ventriculography.	В	С
02749	Catheterisation for ventriculography and/or drainage	В	C
02751	Biopsy of brain tumor.	В	Č
02753	Subdural haematoma or hygroma.	В	C

Introduction	on of burr holes for:	Ana Grp	Proc Grp
02755	Subdural empyema.	В	С
02757	Brain abscess.	В	С
Nerve bio	osy:		
02759	Peripheral.	Α	Α
02763		A	A
02765	Nerve conduction studies (see item 0733 and 3285)	В	, А
Nerve rep	air or suture :		
02767	Suture brachial plexus (see also items 2837 and 2839)	C	D
Suture: la	rge nerve:		
02769	Primary.	В	В
02771	Secondary.	B	С
Digital ner	ve:		
02773	Primary.	В	В
02775	Secondary .	В	В
Nerve gra	ft:		
02777	Simple.	С	С
Fascicula	r:		
02779	First fasciculus.	Ç	C
02781	Each additional fasciculus.	C	C
02783		B C	C B
02785 027 87	Facio-accessory or facio-hypoglossal anastomosis	C	C
	Grafting of facial nerve.	Ū	
	l ganglion :	٨	C
02789 02791	Injection of alcohol.	A A	C B
02791	Injection of cortisone. Coagulation through high frequency.	· A	Ç
	es for pain relief :	• •	-
02799	Intrathecal injections for pain.	A	A
02800	Plexus nerve block.	В	Ä
02802	Peripheral nerve block.	Ā	A
	jection in peripheral nerves for pain:		
02803	Unilateral.	Α	Α
02805	Bilateral.	Α	A
02809	Peripheral nerve section for pain.	Α	Α
02811	Pudendal neurectomy: Bilateral.	A	В
02813	Obturator or Stoffels.	В	В
02815	Interdigital.	В	A B
02825	Excision: Neuroma: Peripheral.	· ·	В
	ve procedures :	С	В
02827	Transposition of ulnar nerve.	C	ь
Neurolysis		5	
02829	Minor.	B	A B
02831	Major.	в В	В
02833 02835	Digital. Scalenotomy.	8	В
02837	Brachial plexus, suture or neurolysis (item 2767)	č	Ď
02839	Total brachial plexus exposure with graft neurolysis and transplantation	С	D
02841	Carpal Tunnel.	В	В

Lumbar sy	empathectomy:	Ana Grp	Proc Grp
Lumbar sympathectomy:			
02843	Unilateral.	В	С
02845	Bilateral.	В	D
Cervical s	ympathectomy:		
02846	Trans-thoracic approach (use item 2847 or item 2848 as appropriate)	C	_
02847	Unilateral.	В	C D
02848	Bilateral .	В	U
	tic block: other levels:		
02849 02851	Unilateral. Bilateral	A A	A A
02853	Diagnostic/Therapeutic nerve block (unassociated with surgery) - either intercostal, or brachial, or peripheral, or stellate	Â	Ä
	of skull tumour: with or without plastic repair:	• • •	
02855	Small.	С	С
02857	Major.	Ċ	Ċ
	depressed fracture of skull: without brain laceration:		
02859	Major.	С	С
02860	Small.	С	С
With brain	a lacerations:		
02861	Small.	С	С
028 62	Major.	C	D
02863	Cranioplasty.	C	D
02864	Encephalocoele (excluding frontal).	С	С
Cranioste		_	_
02865	Few sutures.	C	C D
02867	Multiple sutures	C	U
Shunt pro		С	D
0286 9 02871	Ventriculo-cistemostomy. Ventriculo-caval shunt.	C	D
02873	Ventriculo-peritoneal shunt.	Č	D
02875	Theco-peritoneal C.S.F. shunt.	С	D
Aneurysm	repair:		
02876	Repair of aneurysms or arteriovenous anomalies (Intracranial) .	C	Ð
02877	Extracranial to intracranial vessel.	C	Đ
02878	Posterior fossa arteriovenous anomalies.	С	D
Neurecton			_
02879	Glossopharyngeal nerve.	С	D
Eighth nei	rve:		_
02881	Intracranial.	C	D
02883 02884	Extracranial.	C C	D D
	Subtemporal section of the trigeminal nerve. Trigeminal tractotomy.	Ċ	D
02886	Posterior fossa decompression with or without laminectomy with or without dural insertion for Arnold Chiari malformation or	Ċ	D
-	obstructive cysts e.g. Dandy Walker or parasites	_	_
02887	Vestibular nerve.	С	D
	fossa tumour removal :	_	_
02889	Acoustic neuroma, benign cerebello-pontine tumours, meningioma, clivus meningioma, chordoma, clivus chordoma, cholesteatoma	С	D
02891	Glioma, secondary deposits.	С	D
02893	Abscess.	С	D

Excision	of tumour of glomus jugulare:	Ana Grp	Proc Grp
Excision	of tumour of glomus jugulare:		
02895	Intracranial.	С	. D
02897	Extracranial.	č	D
02898	Hemispherectomy.	Č	D
Supratent	orial procedures :	-	_
02899	Craniectomy for extra-dural haematoma or empyema	С	D
Craniotor	•	•	_
02900	Extra-dural orbital decompression or excision of orbital tumour.	С	D
02901	Osteoplastic Flap for removal of: Meningioma, basal extracerebral mass, intra ventricular tumours, Pineal tumours, pitultary adenoma, total excision cranio-pharyngioma/ pharyngioma	Ċ	D
02903	Abscess, Glioma.	С	D
02904	Haematoma, foreign body: Cerebral or cerebellar.	Č	D
02905	Focal epilepsy: Excision of cortical scar.	Č	Ď
02906	With anterior fossa meningocoele and repair of bony skull defect.	Č	D
02907	Temporal lobectomy.	č	D
02908	Torkildsen anastomosis.	č	. D
02909	CSF-leaks.	č	Ď
02910	Removal of arteriovenous malformation.	Č	D
	ctic cerebral and spinal cord procedures:		_
02911	First sitting.	В	D
02913	Repeat.	В	Č
	Transnasal hypophysectomy	Č	Ď
02916	Transfrontal hypophysectomy.	Č	D
02917	Transnasal hypophyseal implants	Č	Č
Spinal op		•	•
02919	Laminectomy for spinal stenosis: At multiple levels	С	D
Laminect		7	. —
02921	One level	C	С
02922	Multiple levels	Č	Č
Chordoto	·	•	•
		С	С
02923	Unilateral	C	D
02925	Open	U	U
Rhizotom	•	^	
02927	Extradural, but intraspinal	C	D
02928	Intradurat:	U	
	of spinal cord tumour: intramedullar :	•	_
02929	Posterior approach	C	D
	Anterio-lateral approach	C	U
	ullary, but intradural:	_	_
02931	Posterior approach	C	D
02932	Anterio-lateral approach	C	D
02933	Intraspinal, but extradural: Posterior approach.	C	D C
02935	Transcutaneous chordotomy.		Ċ
02937	Repair of meningocele, involving nerve tissue	C C	C
02938	Simple . Finalism of ortarial vacquilar malformations and crysts of the spinal cost.	C	D .
02939	Excision of arterial vascular malformations and cysts of the spinal cord	C	C
02940	Lumbar osteophyte removal Cervical or thoracic osteophyte removal	C	D
02941	Cetareat of motoric detechnistic territoral	J	•

Carotis :		Ana Grp	Proc Grp
Carotis:			
02951	Trauma	С	В
02953	For aneurysm (A.V. anomaly)	С	С
02955	Removal of carotid body tumour (without vascular reconstruction).	С	С
Physical 1	treatment methods:		
02 970	Electro-convulsive treatment (ECT): Each time (See rule Va.).	В	Α
Thyroid:			
02983	Partial lobectomy.	С	С
02985	Total lobectomy.	C	C
02987	Subtotal thyroidectomy.	C	C
02989	Total thyroidectomy.	C B	C B
02991	Thyroglossal cyst or fistula excision.		
Parathyro	·	С	Đ
02993	Exploration of parathyroid glands for hyperparathyroidism including removal.	C	U
Adrenals		0	^
02995	Adrenalectomy: Unitateral.	C C	C D
02997	Bilateral exploration of adrenal glands: Including removal	O	J
Hypophys		С	D
02999	Transethmoidal hypophysectomy.	C	D
03000	Transnasal hypophysectomy (see item 2915).	Ū	
	ye investigations:	В	В
03022 03023	Digital fluorescein video angiography Digital indocyanine video angiography	В	В
Retina:	Digital inductyatime video angiography	_	_
	Complete the extract of retired detectment including vitroous replacement but excluding vitractomy	С	D
03037 03039	Surgical treatment of retinal detachment including vitreous replacement but excluding vitrectomy. Prophylaxis and treatment of retina and choroid by cryotherapy and/or diathermy and/or photocoagulation and/or laser per eye	В	В
03039	Pan retinal photocoagulation (per eye): done in one sitting.	В	Č
03044	Removal of encircling band and/or buckling material	В	В
Cataract:			
03045	Intra-capsular.	В	С
03047	Extra-capsular (including capsulotomy).	В	C
03049	Insertion of lenticulus in addition to item 3045 or item 3047 (cost of lens excluded) (modifier 0005 not applicable)	В	A
03051	Needling or capsulotomy.	В.	В
03052	Laser capsulotomy.	A B	B C
03057 03059	Removal of lenticulus. Insertion of lenticulus when item 3045 or item 3047 was not executed (cost of lens excluded).	В	C
			•
Glaucoma		В	С
030 61 030 62	Drainage operation. Implantation of aqueous shunt device/seton in glaucoma (procedural)	Ā	В
03063	Cyclocryotherapy or cyclodiathermy.	В	В
03064	Laser trabeculoplasty.	В	В
03065	Removal of blood from anterior chamber.	В	В
03067	Goniotomy.	В	С
Intra-ocul	ar foreign body:		_
03071	Anterior to Iris.	В	В
03073	Posterior to Iris (including prophylactic thermal treatment to retina)	В	С
Strabismu		_	_
03075	Operation on one or two muscles.	В	С

Repair of	canaliculus:	Ana Grp	Proc Grp
Repair of	canaliculus:		
03145	Primary procedure.	В	В
03147	Secondary procedure.	В	C
Iris:		•	
03149	Iridectomy or iridotomy by open operation as isolated procedure.	В	В
03151	Excision of iris tumour.	В	С
03153	Iridectomy or iridotomy by laser or photo-coagulation as isolated procedure (maximum one procedure)	В	В
03155	Indocyclectomy for tumour.	C	D
03157	Division of anterior synechiae as isolated procedure	В	В
Lids:		_	
03161	Tarsorrhaphy.	В	A
03163	Excision of superficial lid turnour.	В В	A A
03165 03167	Repair of skin lacerations of the lid. Diathermy to wart on lid margin.	A	A
03171	Excision of Meibomian cyst. Addisional fee for sterile tray (see item 0202).	Â	Â
03173	Epicanthal folds.	В	В
03176	Lid operation for facial nerve paralysis including tarsonhaphy but excluding cost of material.	В	Č
	or ectropion by:		
03177	Cautery.	Α	Α
03179	Suture.	В	A
03181	Open operation.	В	В
03183	Free skin, mucosal grafting or flap	В	С
Staged pr	ocedures for partial or total loss of eyelid		
03185	First stage.	С	С
03187	Subsequent stage.	С	С
03189	Full thickness eyelid laceration for tumour or injury: Direct repair	В	В
03191	Blepharoplasty: upper lids for improvement in function	В	В
Ptosis:			
03193	Repair by superior rectus, levator or frontalis muscle operation	В	С
Ptosis: by	lesser procedure e.g. sling operation:		
03195	Unilateral.	В	В
03197	Bilateral.	В	C
Conjuncti	/a:		
03199	Repair of conjunctiva by grafting.	В	В
03200	Repair of lacerated conjunctiva.	В	Α
Major con	genital deformity reconstruction of external ear:		
03267	Unilateral	С	В
03269	Bilateral	С	С
03270	Excision of superficial pre-auricular fistula	В	Α
03272	Excision of complicated pre-auricular fistula.	В	В
External e	ar canal:		
03205	Removal of foreign body under general anaesthetic	Α	Α
Meatus at	esia:		
03215	Repair of stenosis of cartilaginous portion	В	C
03217	Congenital	C	D
03219	Removal of osteoma from meatus: Solitary.	В	B
03221	Removal of osteoma from meatus: Multiple.	В	С

Middle ea	r: ·	Ana Grp	Proc Grp
Middle ea	ır:		
03207	Unilateral myringotomy.	В	Α
03209	Bilateral myringotomy.	В	Ä
03211	Unilateral myringotomy with insertion of ventilation tube	В	A
03212	Bilateral myringotomy with insertion of unilateral ventilation tube.	В	Ä
03213	Bilateral myringotomy with insertion of bilateral ventilation tubes.	В	В
03237	Exploratory tympanotomy	В	Ā
03243	Myringoplasty	В	В
03245	Functional reconstruction of tympanic membrane	Č	D
03249	Stapedotomy and stapedectomy.	В	D
03257	Cortical mastoidectomy.	Č	В
03259	Radical mastoidectomy (excluding minor procedures)	Ċ	Č
03261	Muscle grafting to mastoid cavity without tympanoplasty	Č	č
03263	Autogenous bone graft to masterid cavity	Č	Č
03264	Tympanomastoidectomy.	Č	Ď
03265	Reconstruction of posterior canal wall, following radical mastoid	Č.	Ď
03266	Gentamycin instillation into the middle ear for Menière's disease (myringotomy and cost of material excluded)	В	Ā
Facial ne		_	• •
03223	Percutaneous stimulation of the facial nerve.	В	Α
03224	Electroneurography (ENOG).	В	B
	on of facial nerve:	_	 /
03227	Exploration of tympanomastiod segment.	·C	D
03228	Grafting of the tympanomastoid segment (including item 3227)	č	Ď
03230	Extratemporal grafting of the facial nerve.	Č	Ď
03232	Facio-accessory or facio-hypoglossal anastomosis	Ċ	В
Balance t	· · · · · · · · · · · · · · · · · · ·	_	
03258	Otolith repositioning manoevre	Α	Α
Inner ear	•		
03233	Labyrinthectomy via the middle ear or mastoid.	С	D
03240	Endolymphatic sac surgery	Č	ā
03244	Fenestration and occlusion of the posterior semicircular canal (F.O.S.) for benign paroxysmal positioning vertigo (BPPV)	Ċ	D
03246	Cochlear implant surgery	Č	D
	ssa approach (i.e transtemporal or supralabyrinthine):	•	
03229	Facial nerve: Exploration of the labyrinthine segment	С	D
05221	Facial nerve: Grafting of labyrinthine segment (graft removal and exploration of labyrinthine segment included)	Ċ	Ď
05222	Facial nerve surgery inside the internal auditory canal (if grafting required and harvesting of graft included)	č	Ď
05223	Vestibular neurectomy, removal of supralabyrinthine turnours, or similar procedures	Č	Ď
05224	Removal of acoustic neuroma via the middle fosse approach	Č	D
	rinthine approach;	Ū	-
	Acoustic neuroma removal translabyrinthine	С	D
05227	Cochleo-vestibular neurectomy	Č	D
05229	Facial nerve surgery in the internal auditory canal, translabyrinthine (if grafting and graft removal included)	Č	D
	approach to the cerebellopontine angle:		. 5
05232		•	
	Removal of accustic neuroma or cyst of the internal auditory canal prail fossa approach type a:	С	D
		•	
05235	Removal of tumour for the jugular foramen, internal carotid artery, petrous apex and large intratemporal tumours	С	D
•	oral fossa approach type b:	_	_
05238	Removal of tumour of the petrous apex	C	D
05239	Removal of tumour of the clivus	С	Ð

Infratemp	oral approach type c:	Ana Grp	Proc Grp
•	oral approach type c:		
05242 05243	Removal of nasopharyngeal angiofibroma or carcinoma Removal of tumour from the infratemporal fossa, pterygopalatine fossa, parasellar region or nasopharynx	C C	Đ
Subtotal p	petrosectomy:		
05246 05247	Subtotal petrosectomy for removal of temporal bone turnour Subtotal petrosectomy for CSF leak and/or for total obliteration of the mastoid cavity	C	D D
Petrosect	omy and radical dissection of petromandibular fossa:		
05250 05251 05252	Partial mastoido-tympanectomy for malignancy of the deep lobe of the parotid gland. Total mastoido-tympanectomy for more extensive malignancy of the deep lobe of the parotid gland Extended petrosectomy for extensive malignancy of the deep lobe of the parotid gland	CCC	D D D
Physical t	reatment:		
03299	Manipulation of large joints under general anaesthesia: Hip	Α	Α
Myelogra	ohy:	_	
03333	Lumbar	В	
03334	Thoracic	B B	
03335	Cervical Multiple (lumbar, thoracic, cervical): Same fee as for first segment (no additional introduction of contrast medium)	В	
03336 03345	Discography.	В	
Teeth:	boogidphy.		
03381	Ventriculography	В	
03389	Dacryocystography.	В	
Alimentar			
03395	Sialography (plus 80% for each additional gland)	В	
03415	Billary Tract: E.R.C.P. own equipment: Choledogram and/or pancreatography screening included.	В	
03416	Pancreas: E.R.C.P. hospital equipment: Choledogram and/or pancreatography screening included	В	
Bronchog	raphy:		
03453	Unilateral	В	
03455	Bilateral	В	
03461	Pleurography	Α	
Cysto-ure	thrography:		
035 05	Retrograde-prograde pyelography	Α	
Gynaecol	ogy and obstetrics:		
03519	Hystero-salpingography.	Α	
Angiogra			
03527	Cerebral angiography: First two series.	B B	
03531	Peripheral angiography: per limb: First series Digital vascular subtraction: Per series for first 6 series	В	
03534 0353 5	Aortography: First series	В	
03547	Splenoportography	В	
Introducti	on of contrast medium:		
03561	Selective catheterisation of vena renalis and vena cava for selective catheterisation of a vein	В	
Computed	I tomography:		
03585	Head, single examination, full series	В	
03587	Head, repeat examination at the same visit, after contrast, full series	В	
03589	Chest	B B	
03591	Abdomen (including base of chest and/or pelvis) Multiple examinations: For an additional part the lesser fee shall be reduced to	В	
035 93 035 95	Limbs and other limited examinations	В	

Miscellaneous:		Ana Grp	Proc Grp
Miscelland	eous:		
03608	Repeat mammography procedure with fine needle aspiration biopsy utilising dedicated stereotactic equipment: Comprehensive procedure fee	Α	
05026	Amniocentesis.	B	
05034	Fine needle aspiration or biopsy or core biopsy of mamma.	В	
Ultrasonio	investigations:		
03619	Intravascular ultrasound imaging assesses the atheroschlerotic process to guide the placement of an intracoronary stent. This item may be applied once per vessel (left anterior descending territory, circumflex territory and/or right coronary territory) in which a stent or multiple stents are deployed.	В	
Interventi	onal radiological procedures:		•
05002	Percutaneous transluminal angioplasty: Aortic/IVC	В	В
05004	Percutaneous transluminal angloplasty, arterial or venous, Illiac vessel/subclavian vessel/AV Fistula	В	В
05006	Percutaneous transluminal angioplasty: Femoral to popliteal bifurcation, axilliary and brachial	В	В
05008	Percutaneous transiuminal angioplasty: sub-popiliteal sub brachial	В	Č
05010	Percutaneous transluminal angioplasty: Renal/Visceral/Brachlocephalic	В	Č
05010	Percutaneous transluminal angioplasty: extracranial Carotic/Vertebral	В	•
05012	On-table thrombolysis/Transcatheter infusion performed in angiography suite	Α.	С
05020		Ĉ	C
	Transhepatic portal embolisation Embolisation non-intercranial, per vessel .	8	С
05022	• • • • • • • • • • • • • • • • • • • •	В	C
05028	Antegrade pyelography with insertion of the drainage catheter into the renal pelvis or ureter.	В	С
05030	Percutaneous nephrostomy for further procedure or drainage.		В
05031	Antegrade ureteric stent insertion	A	В
05032	Tumour embolisation .	В	
05036	Percutaneous abdominal/pelvis/other drain insertion, any modality.	В	В
05038	Intracranial/Spinal AVM embolisation (per session).	C	D
05039	Intracranial thrombolysis (on-table) per session	В	C
05040	Intracranial aneurysm occlusion.	C	D
05041	Balloon occlusion/Wada test	В	C
05042	Carotico/Cavernous fistula/Head and neck AV fistula embolisation.	C	D
05043	Intracranial angioplasty	В	D
05044	Transhepatic portogram.	В	C
05045	Hepatic arterial infusion catheter insertion	A	C
05046	Percutaneous biliary drainage (external).	В	C
05047	Combined Internal/external billiary drainage	В	В
05048	Biliary stent insertion.	В	D
05049	Percutaneous gall bladder drainage	B	С
05050	Percutaneous or renal gall bladder stone removal.	В	D .
05052	Embolisation of spermatic vein.	. A	
05054	Selective catheterisation of spermatic vein.	Α	
05056	Percutaneous transluminal angioplasty performed by radiologists: Per lesion.	С	
05058	Stent insertion: Aortic/IVC - including percutaneous transluminal angioplasty (PTA)	В	C
05060	Stent Insertion: Illiac/subclavian/AV fistula - Including percutaneous transluminal angioplasty (PTA)	В	C
05062	Stent insertion: Femoral popliteal bifurcation, axcilliary and brachial - including percutaneous transluminal angioplasty (PTA)	В	C
05064	Stent insertion: Sub-popliteal - including percutaneous transluminal angiography (PTA)	В	C
05066	Stent insertion: Renal/Visceral/Brachiocephali - including percutaneous transluminal angioplasty (PTA)	В	D
05070	Stent insertion: Aorto-illiac stent graft - including percutaneous transluminal angioplasty (PTA)	В	D
05072	Tunnelled/Subcutaneous artería/venous line performed in radiology suite	Α	В
05074	IVC filter insertion jugular or femoral route	В	С
05076	Intravascular foreign body removal, arterial or venous, any route	В	D
05078	Percutaneous sclerotherapy of an arteriovenous malformation (AVM) per session	Α	В
05080	Transjugular intrahepatic portosystemic shunt	В	D

C5082 Transjugutar five bloops B B C5080 Coccophaged Stein therefron in addictory suite A B C5080 Trachest Item fiverfron A B C5090 Trachest Item fiverfron A B C509	Intervention	onal radiological procedures:	Ana Grp	Proc Grp
05988 Encolorinal aftorplan table reconsistation A B 05989 Trachesist steril insertion A B 05090 Trachesist steril insertion A B 05092 Other Off steril insertion A B 05092 Other Off steril insertion A B 05000 Steph off off steril insertion A B 05020 Other Off steril insertion B B 05201 Chois B B 05202 Other Off steril insertion B B 05203 Soft Stissue Facelskull B B 05204 Stub basedranck-carvical joint B B 05205 Soft Stissue Facelskull B B 05206 Soft Stissue Pacelskull B B 05207 Thyridgera-thyrid B B 05208 Soft Stissue Pacelskull B B 05209 Encylorization Carvical point B B 05201 Carvical vertebrase B B 05210 Carvical vertebrase B B 05211 Thoracio vertebrase B B <tr< td=""><td>05082</td><td>Transjurgular liver biopsy</td><td>В</td><td>В</td></tr<>	05082	Transjurgular liver biopsy	В	В
05080 Cescphageal stert insertion in addology suite A B 050901 CGT Balbon diletation under fluoroscopy A B 050901 CGT Balbon diletation under fluoroscopy A B 062002 Order GT stert insertion B 062003 Brain B 062004 Chotals B 062007 Chotals B 062008 Sct. Itsue. Focalstuff B 062010 Stult basedranko-carvical joint B 062020 Middle and internal ears B 062030 Stult basedranko-carvical joint B 062040 Middle and internal ears B 062030 Toylockjase styroid B 062040 Brown different ears B 06209 Brown burnour (see modifier 6 103) B 06210 Carcial vertebrae B 06211 Thoracial vertebrae B 06212 Abdomen B 06213 Abdomen B 06214 Parkin </td <td></td> <td></td> <td></td> <td></td>				
05990 Tracheal sterit insertion A B B 05090 Other GIT sterit insertion A B Magnetic resonance imaging: per anatomical region: B 06200 Other GIT sterit insertion B 06201 Others B 06202 Parameal sinuses B 06203 Soft itssue: Facelskull B 06204 Skult baselycanic-corvical joint B 06205 Soft itssue: Neck B 06207 Thypodysra-tyroid B 06208 Soft itssue: Neck B 06209 Some interest (see modifiers 6103) B 06209 Some interest (see modifiers 6103) B 06201 Thrance (see modifiers 6103) B 06210 Convical vertebrae B 06211 Interest vertebrae B 06212 Lumbur vertebrae B 06213 Secrum. B 06214 Pelvis. B 06215 Pelvis corpars. B 06216 Adomen B 06217 Thrace wall. B 06218 Pelvis corpars. B 06221 Left bip. B 06222 Right thouser am B			Α	
OSD91 CIT Balton dilatation under fluorescopy A B B			Α	
Magnetic resonance imaging: per anatomical region: 062001 Texin B 062010 Chits B 062021 Chits B 062021 Characast sinuses B 062021 Solt itssue: Reachsfull B 062022 Solt itssue: Reachsfull B 06203 Solt itssue: Reachsfull B 06203 Solt itssue: Neok B 06203 Solt itssue: Neok B 06207 Thyriodigara-thyroid B 06208 Bone throug (see modifies 6103) B 06209 Bone throug (see modifies 6103) B 06201 Cenvical vertebrae B 06211 Thoracic vertebrae B 06212 Cenvical vertebrae B 06213 Sacrum. B 06214 Hobit corpans. B 06215 Pelvic cryans. B 06216 Abdomen B 06217 Thorac well. B 06218				
Magnetic resonance imaging: per anatomical region:		• • • • • • • • • • • • • • • • • • • •		
06201				
06201	06200	Rrain	В	
06202 Paranasal sinuses B 06203 Soft tissue: Faceiskull B 06204 Skulb basedranio-cervical joint B 06205 Middle and Internal ears B 06206 Soft tissue: Nock B 06207 Thyroid/pare-thyroid B 06208 Does tumour (see modifiers 6104 and 6105 for limited examinations) B 06209 Does tumour (see modifier 6103) B 06210 Cervical vertebrae B 06211 Thoracle vertebrae B 06212 Lumbar vertebrae B 06213 Sacrum. B 06214 Pelvis organs. B 06215 Pelvis organs. B 06216 Pelvis organs. B 06217 Thorax wall. B 06218 Mediastrium. B 06219 Pelvis organs. B 06210 Elit shoulder B 06211 Bright shoulder B 062210 Elit shoulder				
06203 Soft Ussue: FaceIskull B 06204 Skull base/cranic-cervical joint B 06205 Soft Itssue: Neck B 06206 Soft Itssue: Neck B 06207 Thyroidipare thyroid B 06208 Hypophysis (see modifier 6103) B 06210 Cervical vertebrae B 06211 Thorack vertebrae B 06212 Lumbar vertebrae B 06213 Sacrum. B 06214 Pelvis. B 06215 Pelvix Grans. B 06216 Abdomen B 06217 Thorax well. B 06219 Soft Issue: Back. B 06219 Soft Issue: Back. B 06221 Right shoulder B 06222 Both hips B 06223 Right upper-arm B 06224 Right upper-arm B 06225 Left elbow B 06229 Left elbo				
Skull base/cranio-cervical joint B				
68205 Middle and internal ears B 68206 Soft lissue: Neck B 68207 Thyroid/part-thyroid B 68208 Hypophysis (see modifier 6103) B 68209 Bone tumour (see modifier 6103) B 68211 Thoracic vertebrae B 68212 Lumbar vertebrae B 68213 Sacrum. B 68214 Pelvis. B 68215 Pelvis. B 68216 Pelvis. B 68217 Phorax wall. B 68218 Pelvis. B 68219 Politicsus: Back. B 68210 Extra shoulder B 68217 Priora wall. B 68229 Left shoulder B 68221 Right hips B 68222 Left upper am B 68223 Left upper am B 68226 Right upper-am B 68227 Left poper log				
Soft lissue: Neck		·	В	
Thyroidipara-thyroid 6208 typophysis (see modifiers 6104 and 6105 for limited examinations) 6209 Boot burnour (see modifier 6103) 6210 Cervical vertebrae 6211 Thoracic vertebrae 6211 Thoracic vertebrae 6212 Sacrum. 6214 Pelvis. 6214 Pelvis. 6215 Pelvis organs. 6216 Abdomen 6217 Thorax wall. 6217 Thorax wall. 6218 Soft issue: Back. 6219 Soft issue: Back. 6220 Left shoulder 6221 Right shoulder 6222 Right thip 6223 Left hip. 6224 Right thip 6225 Left uper-arm 6226 Right uper-arm 6227 Right uper-arm 6228 Right uper-arm 6229 Left ore-arm 6231 Left ore-arm 6231 Left fore-arm 6231 Left wall and hand 6332 Left wall and hand 6333 Left wall and hand 6343 Left wall and hand 6353 Left wall and hand 6354 Right knee 6355 Right knee 6358 Right knee 6359 Left nower-leg 6350 Left nower-leg 6351 Left fore-leg 6352 Left nower-leg 6353 Left nower-leg 6353 Left nower-leg 6354 Left fore-leg 6355 Left fore-leg 6355 Left nower-leg 6356 Left fore-leg 6357 Left lower-leg 6358 Left fore-leg 6358 Left fore-leg 6359 Left fore-leg 6359 Left fore-leg 6351 Left fore-leg 6351 Left fore-leg 6352 Left fore-leg 6353 Left fore-leg 6354 Left fore-leg 6355 Left fore-leg 6356 Left fore-leg 6357 Left lower-leg 6358 Left fore-leg 6358 Left fore-leg 6359 Left fore-leg 6359 Left fore-leg 6350 Left fore-leg 63				
06208 Hypophysis (see modifier 6103) B 06209 Bone turnour (see modifier 6103) B 06211 Cervical vertebrae B 06211 Thoracic vertebrae B 06212 Lumbar vertebrae B 06213 Sacrum. B 06214 Pelvis. B 06215 Pelvic organs. B 06216 Abdomen B 06217 Thorax wall. B 06218 Mediasthrum. B 06219 Soft tissue: Back. B 06220 Left shoulder B 06221 Left shoulder B 06222 Left hips B 06223 Left hip. B 06224 Right upper am B 06225 Right upper am B 06226 Right upper am B 06227 Right town B 06228 Right upper am B 06229 Left ebow B </td <td></td> <td></td> <td></td> <td></td>				
06209 Bone turnour (see modifier 6103) B 06210 Cervical vertebrae B 06211 Thoracic vertebrae B 06212 Lumbar vertebrae B 06213 Sacrum. B 06214 Pelvis. B 06215 Pelvis organs. B 06216 Abdomen B 06217 Thorax wall. B 06218 Mediastinum. B 06219 Soft fisses: Back. B 06221 Left shoulder B 06222 Both hips B 06223 Left hip. B 06224 Right hip B 06225 Left upper arm B 06226 Left upper arm B 06227 Left plow B 06228 Right sight fore-arm B 06229 Right fore-arm B 06230 Right fore-leg B 06231 Left weet B			В	
Cervical vertebrae B				
O6211 Thoracic vertebrae B				
06212 Lumbar vertebrae B 06213 Sacrum. B 06215 Pelvic organs. B 06216 Abdomen B 06217 Thorax wall. B 06218 Mediastinum. B 06219 Soft Issue: Back. B 06220 Left shoulder B 06221 Both hips B 06222 Both hips B 06223 Left tup. B 06224 Left upper arm B 06225 Left upper arm B 06226 Right upper-arm B 06227 Left elbow B 06228 Left rore-arm B 06229 Left elbow B 06230 Right fore-arm B 06231 Left wrist and hand B 06232 Right wrist and hand B 06233 Left hore-leg B 06234 Left lower-leg B 0623			В	
06213 Sacrum. B 06214 Pelvis. B 06215 Pelvic organs. B 06216 Abdomen B 06217 Thorax wall. B 06218 Mediastinum. B 06219 Soft issue: Back. B 06220 Left shoulder B 06221 Right shoulder B 06222 Both hips B 06223 Left hip. B 06224 Right hip B 06225 Left upper arm B 06226 Right upper-arm B 06227 Left elbow B 06228 Right elbow B 06229 Left rowarm B 06231 Left wrist and hand B 06232 Right vrist and hand B 06233 Left upper-leg B 06234 Right twee B 06235 Left knee B 06236 <td< td=""><td></td><td></td><td></td><td></td></td<>				
DE214 Pelvis organs.				
06215 Pelvic organs. B 06216 Abdomen B 06217 Thorax wall. B 06218 Mediastinum. B 06219 Soft tissue: Back. B 06220 Left shoulder B 06221 Right shoulder B 06222 Both hips B 06223 Left hip. B 06224 Right hip B 06225 Left uper arm B 06226 Right uper arm B 06227 Left elbow B 06228 Right lebow B 06229 Left fore-arm B 06230 Right fore-arm B 06231 Left wist and hand B 06232 Left uper-leg B 06233 Left upper-leg B 06234 Right wee B 06235 Left knee B 06236 Right lower-leg B 06237				
Control				
06217 Thorax wall. B 06218 Mediastinum. B 06219 Soft lissue: Back. B 06220 Left shoulder B 06221 Right shoulder B 06222 Both hips B 06223 Left hip. B 06224 Right hip B 06225 Left upper arm B 06226 Right upper-arm B 06227 Left elbow B 06228 Right fore-arm B 06229 Left fore-arm B 06230 Right fore-arm B 06231 Left wist and hand B 06232 Right upper-leg B 06233 Left upper-leg B 06234 Right upper-leg B 06235 Left knee B 06236 Right knee B 06237 Left lower-leg B 06238 Right lower-leg B <td< td=""><td></td><td></td><td></td><td></td></td<>				
06218 Mediastinum. B 06219 Soft lissue: Back. B 06220 Left shoulder B 06221 Right shoulder B 06222 Both hips B 06223 Left hip. B 06224 Right hip B 06225 Left upper arm B 06226 Right upper-arm B 06227 Left ellow B 06228 Right elbow B 06229 Left fore-arm B 06230 Right fore-arm B 06231 Left wrist and hand B 06232 Right wrist and hand B 06233 Left upper-leg B 06234 Right wrist and hand B 06235 Left knee B 06236 Right wree B 06237 Left knee B 06238 Right lower-leg B 06239 Left ankle B 06240 Left foot B				
Soft issue: Back				
06221 Right shoulder B 06222 Both hips B 06223 Left hip B 06224 Right hip B 06225 Left upper arm B 06226 Right upper-arm B 06227 Left elbow B 06228 Right elbow B 06229 Left fore-arm B 06230 Right fore-arm B 06231 Left wrist and hand B 06232 Right wrist and hand B 06233 Left upper-leg B 06234 Right upper-leg B 06235 Left knee B 06236 Right knee B 06237 Left lower-leg B 06238 Right lower-leg B 06240 Right ankle B 06241 Left foot B				
06221 Right shoulder B 06222 Both hips B 06223 Left hip B 06224 Right hip B 06225 Left upper arm B 06226 Right upper-arm B 06227 Left elbow B 06228 Right elbow B 06229 Left fore-arm B 06230 Right fore-arm B 06231 Left wrist and hand B 06232 Right upper-leg B 06233 Left upper-leg B 06234 Right upper-leg B 06235 Left knee B 06236 Right knee B 06237 Left lower-leg B 06238 Right lower-leg B 06240 Right ankle B 06241 Left foot B			В	
06222 Both hips B 06223 Left hip B 06224 Right hip B 06225 Left upper arm B 06226 Right upper-arm B 06227 Left elbow B 06228 Right elbow B 06229 Left fore-arm B 06230 Right fore-arm B 06231 Left wrist and hand B 06232 Right wrist and hand B 06233 Left upper-leg B 06234 Right upper-leg B 06235 Left knee B 06236 Right knee B 06237 Left lower-leg B 06238 Right lower-leg B 06239 Left ankle B 06240 Right ankle B 06241 Left foot B				
06223 Left hip . B 06224 Right hip B 06225 Left upper arm B 06226 Right upper-arm B 06227 Left ellow - B 06228 Right elbow B 06229 Left fore-arm B 06230 Right fore-arm B 06231 Left wrist and hand B 06232 Right wrist and hand B 06233 Left upper-leg B 06234 Right upper-leg B 06235 Left knee B 06236 Right knee B 06237 Left lower-leg B 06238 Right lower-leg B 06239 Left ankle B 06240 Right ankle B 06241 Left foot B				
06224 Right hip B 06225 Left upper arm B 06226 Right upper-arm B 06227 Left elbow B 06228 Right elbow B 06229 Left fore-arm B 06230 Right fore-arm B 06231 Left wrist and hand B 06232 Right wrist and hand B 06233 Left upper-leg B 06234 Right upper-leg B 06235 Left knee B 06236 Right knee B 06237 Left lower-leg B 06238 Right lower-leg B 06239 Left ankle B 06240 Right ankle B 06241 Left foot B		·	В	
06225 Left upper arm B 06226 Right upper-arm B 06227 Left elbow B 06228 Right elbow B 06229 Left fore-arm B 06230 Right fore-arm B 06231 Left wrist and hand B 06232 Right wrist and hand B 06233 Left upper-leg B 06234 Right upper-leg B 06235 Left knee B 06236 Right knee B 06237 Left lower-leg B 06238 Right lower-leg B 06239 Left ankle B 06240 Right ankle B 06241 Left foot B			В	
06226 Right upper-arm B 06227 Left elbow B 06228 Right elbow B 06229 Left fore-arm B 06230 Right fore-arm B 06231 Left wrist and hand B 06232 Right wrist and hand B 06233 Left upper-leg B 06234 Right upper-leg B 06235 Left knee B 06236 Right knee B 06237 Left lower-leg B 06238 Right lower-leg B 06239 Left ankle B 06240 Right ankle B 06241 Left foot B			В	
06227 Left elbow B 06228 Right elbow B 06229 Left fore-arm B 06230 Right fore-arm B 06231 Left wrist and hand B 06232 Right wrist and hand B 06233 Left upper-leg B 06234 Right upper-leg B 06235 Left knee B 06236 Right knee B 06237 Left lower-leg B 06238 Right lower-leg B 06239 Left ankle B 06240 Right ankle B 06241 Left foot B		•••	В	
06228 Right elbow B 06229 Left fore-arm B 06230 Right fore-arm B 06231 Left wrist and hand B 06232 Right wrist and hand B 06233 Left upper-leg B 06234 Right upper-leg B 06235 Left knee B 06236 Right knee B 06237 Left lower-leg B 06238 Right lower-leg B 06239 Left ankle B 06240 Right ankle B 06241 Left foot B		- "'	В	
06229 Left fore-arm B 06230 Right fore-arm B 06231 Left wrist and hand B 06232 Right wrist and hand B 06233 Left upper-leg B 06234 Right upper-leg B 06235 Left knee B 06236 Right knee B 06237 Left lower-leg B 06238 Right lower-leg B 06239 Left ankle B 06240 Right ankle B 06241 Left foot B				
06230 Right fore-arm B 06231 Left wrist and hand B 06232 Right wrist and hand B 06233 Left upper-leg B 06234 Right upper-leg B 06235 Left knee B 06236 Right knee B 06237 Left lower-leg B 06238 Right lower-leg B 06239 Left ankle B 06240 Right ankle B 06241 Left foot B			В	
06231 Left wrist and hand B 06232 Right wrist and hand B 06233 Left upper-leg B 06234 Right upper-leg B 06235 Left knee B 06236 Right knee B 06237 Left lower-leg B 06238 Right lower-leg B 06239 Left ankle B 06240 Right ankle B 06241 Left foot B			В	
06232 Right wrist and hand B 06233 Left upper-leg B 06234 Right upper-leg B 06235 Left knee B 06236 Right knee B 06237 Left lower-leg B 06238 Right lower-leg B 06239 Left ankle B 06240 Right ankle B 06241 Left foot B			В	
06233 Left upper-leg B 06234 Right upper-leg B 06235 Left knee B 06236 Right knee B 06237 Left lower-leg B 06238 Right lower-leg B 06239 Left ankle B 06240 Right ankle B 06241 Left foot B			В	
06234 Right upper-leg B 06235 Left knee B 06236 Right knee B 06237 Left lower-leg B 06238 Right lower-leg B 06239 Left ankle B 06240 Right ankle B 06241 Left foot B				
06235 Left knee B 06236 Right knee B 06237 Left lower-leg B 06238 Right lower-leg B 06239 Left ankle B 06240 Right ankle B 06241 Left foot B			В	
06236 Right knee B 06237 Left lower-leg B 06238 Right lower-leg B 06239 Left ankle B 06240 Right ankle B 06241 Left foot B				
06237 Left lower-leg B 06238 Right lower-leg B 06239 Left ankle B 06240 Right ankle B 06241 Left foot B				
06238 Right lower-leg B 06239 Left ankle B 06240 Right ankle B 06241 Left foot B				
06239 Left ankle 06240 Right ankle 06241 Left foot B				
06240 Right ankle 06241 Left foot B		•		
06241 Left foot B				
00242 Tigiti 100t	06242	Right foot	8	

Magnetic	resonance angiography	Ana Grp	Proc Grp
Magnetic	Magnetic resonance angiography		
06250	Brain	В	
06251	Large vessels: Neck	В	
06252	Large vessels: Chest	В	
06253	Large vessels: Abdomen	В	
06254	Large vessels: Legs	В	
06255	Heart	В	
Low field	strength peripheral joint magnetic resonance imaging		
0627 0	Low field strength peripheral joint examination (feet, knees, hands, and elbows), in dedicated limb units not able to perform body, spine, or head examinations	В	•

Imaging (Radiology) Groups

Limbs:		Image Grp	Ana Grp
Limbs:			
03305	Finger, toe.	Α	
03307	Limb per region e.g. shoulder, eibow, knee, foot, hand, wrist, or ankle (an adjacent part which does not require an additional set of views should not be added e.g. wrist or hand)	Α	
03309	Smith-Petersen or equivalent control, in theatre.	В	
03311	Stress studies, e.g. joint.	Α	
03313	Length studies per right and left pair of long bones	Α	
03315	Skeletal survey under 5 years	В	
03317	Skeletal survey over 5 years	В	
03319	Arthrography per joint	Α	
03320	Introduction of contrast medium or air: Add	В	
Spinal col	lumn:		
03321	Per region, e.g. cervical, sacral, coccygeal, one region thoracic	Α	
03325	Stress studies	Α	
03329	Scoliosis studies	В	
03331	Pelvis (Sacro-iliac or hip joints only to be added where an extra set of views is required).	Α	
Myelograp	phy:		
03333	Lumbar	В	В
03334	Thoracic	В	В
03335	Cervical	В	В
03344	Introduction of contrast medium: Add	В	
03345	Discography.	В	B
03347	Introduction of contrast medium per disc level: Add	B	
Skull:			
03349	Skull studies	Α	
03351	Paranasal sinuses	Α	
03353	Facial bones and/or orbits	A	
03355	Mandible	A	
03357	Nasal bone Nasal bone	A	
03359	Mastoid: Bilateral	Α	
Teeth:			
03361	One quadrant	A	
03363	Two quadrants	A	
03365	Full mouth	A	
03366	Rotation tomography of the teeth and jaws.	A	
03367	Temporo-mandibular joints: Per side.	A A	
03369	Tomography: Per side	Â	
03371	Localisation of foreign body in the eye.	В	В
03381	Ventriculography Reat application of a term pools	A	U
033 85 033 87	Post-nasal studies: Lateral neck	Â	
03389	Maxillo-facial cephalometry Dacryocystography.	Ä	В
03391	For introduction of contrast medium add	В	-
Alimentary			
03393	Bowel washout: Add	Α	
03395	Sialography (plus 80% for each additional gland)	Ä	В
00030	Charles to the for Cook additional grains		-

Alimentar	y tract:	Image Grp	Ana Grp
03397	Introduction of contrast medium (plus 80% for each additional gland) : Add	В	
03399	Pharynx and oesophagus	Ā	
03403	Oesophagus, stomach and duodenum (control film of abdomen included) and limited follow through.	В	
03405	Double contrast: Add	В	
03406	Small bowel meal (control film of abdomen included except when part of item 3408)	В	
03408	Barium meal and dedicated gastro-intestinal tract follow through (including control film of the abdomen, oesophagus, duodenum, small bowel and colon)	В	
03409	Barium enema(control film of abdomen included)	Α	
03411	Air contrast study: Add	В	
03415	Biliary Tract: E.R.C.P. own equipment: Choledogram and/or pancreatography screening included.	В	В
03416	Pancreas: E.R.C.P. hospital equipment: Choledogram and/or pancreatography screening included	Α	В
03417	Gastric/oesophageal/duodenal intubation control	Α	
03419	Gastric/oesophageal intubation insertion of tube Add	Α	
03421	Duodenal intubation: Insertion of tube: Add	Α.	
03423	Hypotonic duodenography (item 3403 and item 3405 included): Add	В	
Biliary tra	ct:		
03425	Oral cholecystography.	Α	
Cholangie	ography:		
03427	Intravenous	В	
03431	Operative: First series: Add item 3607 only when the Radiologist attends personally in theatre	В	
03432	Subsequent series	В	
03433	Post operative: T-tube	Α	
03435	Introduction of contrast medium: Add	Α	
03437	Trans hepatic, percutaneous	Α	
03439	Introduction of contrast medium: Add.	В	
03441	Tomography of biliary tract: Add.	В	
Chest:			
03443	Larynx (Tomography included)	Α	
03445	Chest (item 3601 included).	Α	
03447	Chest and cardiac studies (item 3601 included)	Α	
03449	Ribs	Α	
03451	Stemum or stemo-clavicular joints	Α	
Bronchog	raphy:		
03453	Unilateral	Α	В
03455	Bilateral	В	В
03457	Introduction of contrast medium included	₿	
03461	Pleurography	Α	Α
03463	For introduction of contrast medium: Add	Α	
03465	Laryngography	Α	+
03467	For introduction of contrast medium: Add	B	
03468	Thoracic inlet	Α	
Abdomen			
03477	Control films of the Abdomen (not being part of examination for barium meal, barium enema, pyelogram, cholecystogram, cholangiogram etc.)	Α	
03479	Acute abdomen or equivalent studies	Ą	
Excretory			
03487	Control film included and bladder views before and after mictrurition (intraveneus pyelogram) (item 0206 not applicable)	В	
03493	Waterload test: Add.	В	
03497	Cystography only or urethrography only (retrograde).	Α	

Cysto-ure	thrography:	Image Grp	Ana Grp
Cysto-ure	thrography:		
03499	Retrograde	В	
03503	Introduction of contrast medium: Add	В	
03505	Retrograde-prograde pyelography	Α	Α
03511	Aspiration renal cyst	Α	
03513	Tomography of renal tract: Add	В	
Gynaecolo	ogy and obstetrics:		
03515	Pregnancy	Α	
03517	Pelvimetry	Α	
03519	Hystero-salpingography.	Α	Α
03521	Introduction of contrast medium: Add	В	
Angiograp	phy:		
03527	Cerebral angiography: First two series.	В	В
03529	Additional series: Each	В	
03531	Peripheral angiography: per limb: First series	Α	В
03533	Other arteriography: per field: First series	В	
03534	Digital vascular subtraction: Per series for first 6 series	В	В
03535	Aortography: First series	В	В
03536	Dedicated angiography suite: analogue monoplane unit. Once off charge per patient by owner of equipment	D	
03537	Dedicated angiography suite: Digital monoplane unit. Once off charge per patient by owner of equipment	D	
03538	Analogue monoplane table with DSA attachment	D	
03539	Dedicated angiography suite: Digital bi-plane unit. Once off charge per patient by owner of equipment	D	
03540	Radiography fee for coronary catheterisation laboratory, per radiographer, per half hour or part thereof (also chargeable by cardiologist who employs radiographer)	Α	
03543	Vena cavography: First series	В	
03545	Venography: Per limb	Α	
03547	Splenoportography	В	В
03548	Analogue monoplane screening table	D	
03549	Lymphangiography	В	
03550	Digital monoplane screening table	D	
Introducti	on of contrast medium:		
03553	Femoral artery: Direct injection	Α	
03555	Other artery or aorta: Direct injection	В	_
03561	Selective catheterisation of vena renalis and vena cava for selective catheterisation of a vein	В	В
03563	Direct intravenous for limb: Add	В	
035 65	Direct intravenous for angiocardiography, aortography, cavography, pulmonary arteriography, etc : Add	В	
03567	Venous catheterisation for angiocardiography, aortography cavography, pulmonary arteriography and peripheral venography:	В	
03571	Splenoportography: Direct injection or catheter: Add	B B	
03573	Splenoportography: With pressure studies: Add	B	
	"Cut-downs" for venography: Add	ь	
Computed	I tomography:		
03585	Head, single examination, full series	Č	В
03587	Head, repeat examination at the same visit, after contrast, full series	D C	8 B
03589	Chest	D	В
03591	Abdomen (including base of chest and/or pelvis)	В	В
03593	Multiple examinations: For an additional part the lesser fee shall be reduced to	В	В
03595	Limbs and other limited examinations		-
Miscelland		A	
03600	Peripheral bone desitometry utilizing ionizing radiation	A	
03601	Fluoroscopy: Per half hour. (not applicable for items 3445 and 3447) Add	Α	

Miscellane	eous:	Image Grp	Ana Gro
03602	Where a C-arm portable X-ray unit is used in hospital or theatre: Per half hour. Add	Α	
03603	Sinography	Α	
03604	Bone densitometry (to be charged once only for one or more levels done at the same session)	В	
03605	Mammography: Unilateral or bilateral	В	
03606	Repeat mammography, unilateral or bilateral, for localisation of tumour	В	
03607	Attendance at operation in theatre or at radiological procedure performed by a surgeon or physician in x-ray department except item 3309: Per half hour: Plus fee for examination performed	Α	
03608	Repeat mammography procedure with fine needle aspiration biopsy utilising dedicated stereotactic equipment: Comprehensive procedure fee	В	A
03611	Foreign body localisation: Introduction of sterile needle markers: Add	Α	
03613	Setting of sterile trays	Α	
05026	Amniocentesis.	В	В
05034	Fine needle aspiration or biopsy or core biopsy of mamma.	Α	В
	: investigations:		
	_	Α	
03596 03610	Intravascular ultrasound per case, arterial or venous, for intervention Transrectal ultrasonographic prostate volume study for prostate brachytherapy (own equipment).	В	
03612	Ultrasonic bone densitometry	A	
03614		В	
	Transvaginal aspiration of ova	В	
03615 03617	Fetal maturity	A	
03618	Fetal maturity follow up (same pregnancy) Pelvic organs (vaginal or abdominal probe)	В	
03619	Intravascular ultrasound imaging assesses the atheroschlerotic process to guide the placement of an intracoronary stent. This	Ā	В
	item may be applied once per vessel (left anterior descending territory, circumflex territory and/or right coronary territory) in which a stent or multiple stents are deployed.		-
03620	Cardiac examination plus Doppler colour mapping	В	
03621	Cardiac examination (M.Mode)	Α	
03622	Cardiac examination: 2 Dimensional	В	
03623	Cardiac examination + effort : Add	В	
03624	Cardiac examinations + contrast : Add	В	
03625	Cardiac examinations + doppler : Add	В	
03626	Cardiac examination + phonocardiography : Add	В	
03627	Examination of the whole abdomen (including liver, gall bladder, spleen, pancreas, abdominal vascular anatomy, para-aortic area, renal tract)	В	
03628	Renal tract	В	
03629	High definition (small parts) scan: thyroid, breast lump, scrotum, etc.	В	
03630	Examination of a mass (extra abdominal)	В	
03631	Ophthalmic examination	B	
03632	Axial length measurement and calculation of intraocular lens power: per eye	В	٠,
03633	Neonatal head scan	₿.	
03634	Peripheral vascular scan	Α	
03635	+ Doppler	В	
03636	Trans-oesophageal echocardiography including passing the device	В	
03637	Duplex scan	В	
Portable u	init and theatre examinations:		
03639	Where portable X-ray unit is used in the hospital or theatre: Add	Α	
03640	Theatre investigations with fixed installation : Add	Α	
	c procedures requiring the use of radio-isotopes:		
03641	Tracer test	В	
03642	Repeat of further tracer tests for same investigation: Half of above fee	Α	
03644	Tracer test of complete body or brain tumour location .	C	
03645	Other organ scanning with use of relevant radio isotopes	C	
300 10			

Diagnostic procedures requiring the use of radio-isotopes:		Image Grp	Ana Grp
03646	Thyroid scanning	В	
Intervention	onal radiological procedures:		
05002	Percutaneous transluminal angioplasty: Aortic/IVC	D	В
05004	Percutaneous transluminal angioplasty, arterial or venous, Illiac vessel/subclavian vessel/AV Fistula	ם	В
05006	Percutaneous transluminal angioplasty; Femoral to popliteal bifurcation, axilliary and brachial	D	В
05008	Percutaneous transluminal angioplasty; sub-popliteal sub brachial	Ď	В
05010	Percutaneous transluminal angioplasty: Renal/Visceral/Brachiocephalic	Q	В
05014	Atherectomy (per vessel)	Đ	
05014	Aspiration thrombectomy (per vessel)	D	
05018	On-table thrombolysis/Transcatheter infusion performed in angiography suite	D	Α
05020	Transhepatic portal embolisation	C	Ĉ
05020	Embolisation non-intercranial, per vessel .	D	В
05022	Antegrade pyelography with insertion of the drainage catheter into the renal pelvis or ureter.	В	В
05020	Percutaneous nephrostomy for further procedure or drainage.	C	В
05030	Antegrade ureleric stent insertion	C	A
05031	Tumour embolisation .	A	В
05032	Percutaneous cystostomy in radiology suite	В	
05035	Urethral balloon dilatation in radiology suite	В	
05035	Percutaneous abdominal/pelvis/other drain insertion, any modality.	В	В
	· · · · · · · · · · · · · · · · · · ·	D	D
05037 05038	Urethral stenting in radiology suite	D	С
05038	Intracranial/Spinal AVM embolisation (per session).	D	В
	Intracranial thrombolysis (on-table) per session Intracranial aneurysm occlusion.	D	C
05040	·	Ď	B
05041	Balloon occlusion/Wada test	D	Č
05042	Carotico/Cavernous fistula/Head and neck AV fistula embolisation.		
05043	Intracranial angioplasty	D	B B
05044	Transhepatic portogram .	D	
05045	Hepatic arterial infusion catheter insertion	D	A
05046	Percutaneous biliary drainage (external).	D	В
05047	Combined internal/external biliary drainage	D D	B B
05048	Biliary stent insertion.		
05049	Percutaneous gall bladder drainage	C	В
05050	Percutaneous or renal gall bladder stone removal.	D B	B
05052	Embolisation of spermatic vein.		A
05054	Selective catheterisation of spermatic vein.	B C	A C
05056	Percutaneous transluminal angioplasty performed by radiologists: Per lesion.	D	В
05058	Stent insertion: Aortic/IVC - including percutaneous transluminal angioplasty (PTA)	D	В
05060	Stent insertion: Illiac/subclavian/AV fistula - including percutaneous transluminal angioplasty (PTA)	- D	В
05062	Stent insertion: Femoral popliteal bifurcation, axcilliary and brachial - including percutaneous transluminal angioplasty (PTA)	D	В
05064	Stent insertion: Sub-popliteal - including percutaneous transluminal angiography (PTA)	ם	В
05066	Stent insertion: Renal/Visceral/Brachiocephali - including percutaneous transluminal angioplasty (PTA)	ט	В
05070	Stent insertion: Aorto-illiac stent graft - including percutaneous transluminal angioplasty (PTA) Tunnelled/Subcutaneous arteria/venous line performed in radiology suite	C	A
05072 05074	· · · ·	D	В
	IVC filter insertion jugular or femoral route Intravascular foreign body removal, arterial or venous, any route	D	В
05076	Percutaneous sclerotherapy of an arteriovenous malformation (AVM) per session	C	A
05078 05080	Transjugular intrahepatic portosystemic shunt	D	В
05080	Transjugular intranepatic portosystemic shunt Transjugular liver biopsy	C	- B
05084	Endoluminal fallopian tube recanalisation	D	A
05086	Renat cyst aspiration/ablation	В	71
00000	ryat approximation	ņ	

Interventi	onal radiological procedures:	Image Grp	Ana Grp
05088	Oesophageal stent insertion in radiology suite	D	Α
05090	Tracheal stent insertion	D	A
05091	GIT Balloon dilatation under fluoroscopy	Ċ	A
05092	Other GIT stent insertion	D	A
05093	Percutaneous gastrostomy in radiology suite	Ċ	,,
05094	Cutting needle biopsy with image guidance	В	
05095	Chest drain insertion in radiology suite	В	
05096	Percutaneous cyst or tumour ablation (non aspiration)	Č	
Magnetic	resonance imaging: per anatomical region:		
06200	Brain	D	В
06201	Orbits	D	В
06202	Paranasal sinuses	Ď	В
06203	Soft tissue; Face/skull	. D	B
06204	Skull base/cranio-cervical joint	ā	В
06205	Middle and internal ears	D	В
06206	Soft tissue: Neck	Ď	В
06207	Thyroid/para-thyroid	D	В
06208	Hypophysis (see modifiers 6104 and 6105 for limited examinations)	D	В
06209	Bone tumour (see modifier 6103)	D	В
06210	Cervical vertebrae	D	В
06211	Thoracic vertebrae	D	В
06212	Lumbar vertebrae	Ð	В
06213	Sacrum.	Ð	В
06214	Pelvis.	D	В
06215	Pelvic organs.	D	B
06216	Abdomen	D	В
06217	Thorax wall.	D	В
06 218	Mediastinum.	Ð	В
06219	Soft tissue: Back.	Ð	В
06220	Left shoulder	D	В
06221	Right shoulder	Ð	В
06222	Both hips	Ð	В
06223	Left hip.	D D	В
06224	Right hip	D	В
06225	Left upper arm	D .	В
06226	Right upper-arm	D	В
06227 06228	Left elbow	D	В
06229	Right elbow Left fore-arm	Đ	В
06230	Right fore-arm	D	В
06231	Left wrist and hand	D	В
06231	Right wrist and hand	D	8 B
06233	Left upper-leg	D	В
06234	Right upper-leg	D	8
06235	Left knee	D	8
06236	Right knee	D	В
06237	Left lower-leg	D	В
06238	Right lower-leg	D	В
06239	Left ankle	Ď	В
06240	Right ankle	D	В

Magnetic	resonance imaging: per anatomical region:	Image Grp	Ana Grp
06241	Left foot	D	В
06242	Right foot	D	В
Magnetic	resonance anglography		
06250	Brain	Ð	В
06251	Large vessels: Neck	D	В
06252	Large vessels: Chest	D	В
06253	Large vessels: Abdomen	D	В
06254	Large vessels: Legs	D	В
06255	Heart	D	В
Low field	strength peripheral joint magnetic resonance imaging		
06270	Low field strength peripheral joint examination (feet, knees, hands, and elbows), in dedicated limb units not able to perform body, spine, or head examinations	В	В

Oral Health (Dental) Procedure Groups

Clinical oral evaluations	Oral Gr
Clinical oral evaluations	
08101 Full mouth examination, charting and treatment planning (see Rule 001) 08102 Comprehensive consultation 08104 Examination or consultation for a specific problem not requiring full mouth examination, charting and treatment planning	A A A
Other preventive services	^
O8151 Oral hygiene instructions O8153 Follow-up visit for re-evaluation of oral hygiene (if no other treatment is performed during the same visit)	A A
Space maintenance (passive appliances)	
08173 Space maintainer - fixed, per abutment unit 08175 Space maintainer - removable (all-inclusive fee)	A
Amalgam restorations (including polishing)	
08341 Amalgam - one surface 08342 Amalgam - two surfaces 08343 Amalgam - three surfaces 08344 Amalgam - four or more surfaces	A A A
Resin restorations	
Resin - one surface, anterior Resin - two surfaces, anterior Resin - three surfaces, anterior Resin - four or more surfaces, anterior Resin - one surface, posterior Resin - two surfaces, posterior Resin - two surfaces, posterior Resin - two surfaces, posterior Resin - three surfaces, posterior	A A A A A
08370 Resin - four or more surfaces, posterior	Α
Metal inlays 08361 Inlay, metallic - one surface, posterior 08362 Inlay, metallic - two surfaces, posterior 08363 Inlay, metallic - two surfaces, posterior Inlay, metallic - three surfaces, posterior	A A B
08364 Inlay, metallic - four or more surfaces, posterior Ceramic and/or resin inlays	В
08371 Inlay, ceramic/resin - one surface 08372 Inlay, ceramic/resin - two surfaces 08373 Inlay, ceramic/resin - three surfaces 08374 Inlay, ceramic/resin - four or more surfaces	A A B B
Crowns - single restorations	v
08401 Cast full crown 08403 Cast three-quarter crown 08407 Acrylic veneered crown 08409 Porcelain jacket crown 08411 Porcelain veneered crown	8 8 8 8
Other restorative services	•
08133 Re-cementing of inlays, crowns or bridges - per abutment 08135 Removal of inlays and crowns (per unit) and bridges (per abutment) or sectioning of a bridge, part of which is to be retained as a crown A following the failure of a bridge	Α
08137 Temporary crown placed as an emergency procedure 08157 Re-burnishing and polishing of restorations - complete dentition	A A

Other res	storative services	Oral Grp
08330	Removal of fractured post or instrument and/or bypassing fractured endodontic instrument	Α
08345	Preformed post retention, per post	Α
08347	Pin retention for restoration, first pin	Α
08348	Pin retention for restoration, each additional pin	Α
08349	Carving or contouring a plastic restoration to accommodate an existing removable prosthesis	Α
08355		Α
08357	Preformed metal crown	Α
08366	Pin retention as part of cast restoration, irrespective of number of pins	Α
08376	Prefabricated post and core in addition to crown The core is built around a prefabricated post(s)	A
08391	Cast post and core - single	A
08393	Cast post and core - double	A
08395	Cast post and core - triple	A
08396	Cast coping Cast coping Cast coping Cast Cast Cast Cast Cast Cast Cast Cast	A
08397	Cast core with pins	A
08398	Core build-up, including any pins	A
08413		A
08414	Additional fee for provision of crown within an existing clasp or rest	Α
Pulp cap	• •	A
08303	Indirect pulp capping	^
Pulpoton	ny	
08307	Amputation of pulp (pulpotomy)	Α
Endodon	ntic therapy preparatory visits	
08332	Single-canal tooth, per visit	Α
08333		Α
	on of root canals at a subsequent visit	
	the state of the s	Α
08328		A
08335 08336		В
08337		Α
	ion and obturation of root canals completed at a single visit	
08329		Α
	Each additional canal - anteriors and premolars	_
08338	Preparation and obturation of root canals completed at a single visit - First canal - anteriors and premolars	В
08339		В
08340	Preparation and obturation of root canals completed at a single visit - Each additional canal - molars	Α
Endodon	ntic retreatment	_
08334		Α
Apexifica	ation/recalcification procedures	
08305	Apexification of root canal, per visit	A
Apicoect	omy/periradicular services	_
08229	Apicoectomy including retrograde filling where necessary - incisors and canines	A
Other en	dodontic procedures	
08132	Emergency root canal treatment (See notes 2 and 3 in the preamble above	A
08136		Α
	services (including usual postoperative care	
08185		Α
08186	· · · · · · · · · · · · · · · · · · ·	Α

Adjunctive	periodontal services	Oral Grp
Adjunctive	periodontal services	
08182	Root planing with or without periodontal curettage, per quadrant	Α
081 84	Root planing with or without periodontal curettage, per sextant	Α
Other peri-	odontal services	
08176	Periodontal screening	Α
08177	Oral hygiene instruction for the periodontally compromised patient	Α
08178	Oral hygiene evaluation for the periodontally compromised patient	Α
08179	Plaque removal for the periodontally compromised patient	Α
08180	Scaling for the periodontally compromised patient	Α
Complete	dentures (including routine post-delivery care)	
08231	Full upper and lower dentures inclusive of soft bases or metal bases, where applicable	В
08232	Full upper or lower dentures inclusive of soft base or metal base, where applicable	В
Partial der	ntures (including routine post-delivery care)	
08233	Partial denture, one tooth	Α
08234	Partial denture, two teeth	Α
08235	Partial denture, three teeth	В
08236	Partial denture, four teeth	В
08237	Partial denture, five teeth	В.
08238	Partial denture, six teeth	В
08239	Partial denture, seven teeth	В
08240	Partial denture, eight teeth	В
08241	Partial denture, nine or more teeth	B B
08281	Metal (e.g. chrome cobalt, gold, etc.) base to partial denture, per denture	В
•	complete or partial dentures	
08269	Repair of denture or other intra-oral appliance	A
08270	Add clasp to existing partial denture (One or more clasps	Α
08271	Add tooth to existing partial denture	Α
00271	(One or more teeth	
Denture re	base procedures	;
08261	Re-model of denture	В
Denture re	line procedures	
08259	Reline of denture (laboratory)/ Opvulling van kunsgebit (laboratorium)	A.
08263	Reline of denture in selfcuring acrylic (intra-oral)	A
08267	Soft base re-line per denture (heat cured)	A ·
Other remo	ovable prosthetic services	
08251	Cast gold clasp or rest per clasp or rest	Α
08253	Wrought gold clasp or rest per clasp or rest	A
08255	Stainless steel clasp or rest per clasp or rest	· A
08257	Lingual bar or palatal bar	Α
08265	Tissue conditioner and soft self-cure interim re-line, per denture	Α
Endosteal	implants	
08194	Placement of a single osseo-integrated implant per jaw	В
	Placement of a second osseo-integrated implant in the same jaw	· B
08196	Placement of a third and subsequent osseo-integrated implant in the same jaw per implant	Α
08198	Exposure of a single osseo-integrated implant and placement of a transmucosal element	Α
08199	Exposure of a second osseo-integrated implant and placement of a transmucosal element in the same jaw	A
08200	Exposure of a third and subsequent osseo-integrated implant in the same jaw, per implant	A

Oral path	ologists	Oral Gr
09205	Subsequent consultation	A
09207	Night consultation	Ä
Specialis	t prosthodontist	
08155	Polishing only (including removal of plaque) - complete dentition	Α.
08159	Scaling and polishing	A
08161	Topical application of fluoride (prophylaxis excluded) - complete dentition	Â
08163	Fissure sealant - per tooth	A
08165	Application of fluoride using laboratory processed applicators	Ā
08167	Treatment of hypersensitive dentine, per visit	Α
08501	Consultation	Α
08503	Occlusal analysis on adjustable articulator	Α
08505	Pantographic recording	Α
08506	Detailed clinical examination, records, radiographic interpretation, diagnosis, treatment planning and case presentation	Α
08507 08508	Examination, diagnosis and treatment planning	Α
08509	Electrognathographic recording	A
	Electrognathographic recording with computer analysis	В
	t prosthodontist emergency treatment	
08511	Emergency treatment for relief of pain (where no other tariff item is applicable)	Α
08513	· ·	Α
00545	(Not applicable to temporary crowns placed during routine crown and bridge preparations	_
08515 08517	Recementing of inlay, crown or bridge, per abutment Re-implantation of an avulsed tooth, including fixation as required	A
		Α
-	t prosthodontist provisional treatment	
08521	Provisional splinting - extracoronal wire, per sextant	Α
08523	Provisional splinting - extracoronal wire plus resin, per sextant	A
08527	Provisional splinting - intercoronal wire or pins or cast bar, plus amalgam or resin, per dental unit included in the splint	A
08529 08530	Provisional crown, which is not placed during routine crown preparation Preformed metal crown	A
		Α
	adjustment	
08551	Major occlusal adjustment	В
08553	Minor occlusal adjustment	Α
Ceramic a	and/or resin bonded inlays and veneers	
08554	Bonded veneers	В
08555	Ceramic and/or resin bonded inlays and veneers, One surface	В
08556	Ceramic and/or resin bonded inlays and veneers, Two surfaces	В
08557	Ceramic and/or resin bonded inlays and veneers, Three surfaces	В
08558	Ceramic and/or resin bonded inlays and veneers, Four or more surfaces	В
Gola foli i	restorations	
08561	Gold foil restorations Class I and Class VI	В
08563	Gold foil restorations Class V	В
08565	Gold foil restorations Class III	В
Gold resto		
08571	Gold restorations One surface	В
08572	Gold restorations Two surfaces	В
08573	Gold restorations Three surfaces	В
08574	Gold restorations Four or more surfaces	В
08577	Pin retention	Α
Posts and	·	
08581	Single post	Α

Posts and	copings	Oral Grp
08582	Double post	A
08583	Triple post	В
08587	Copings	Α
08589	Cast core with pins	Α
Preformed	d posts and cores	
08591	Core build-up, including any pins	Α
08593	Prefabricated post and core in addition to crown	Α
Implants	·	
085 90	Periodic maintenance of existing implant prosthesis, per abutment	Α
08592	Osseo-integrated abutment restoration, per abutment	В
Connecto	rs .	
08597	Locks and milled rests	Α
08599	Precision attachments	Α
Crowns		
08601	Cast three-quarter crown	В
08603	Cast gold crown	В
08605	Acrylic veneered gold crown	В
08607	Porcelain jacket crown	В
08609	Porcelain veneered metal crown	B
Bridges		
08611	Sanitary pontic	В
08613	Posterior pontic	B
08615	Anterior pontic	В
	ded retainers	
08617	Per abutment	В
	tive treatment for temporomandibular joint dysfunction	
08621	First visit for treatment of TMJ dysfunction	Α
08623	Follow-up visit for TMJ dysfunction	Α
Root cana	I therapy	
08631	Root canal therapy, first canal	В
08633	Root canal therapy, Each additional canal	Α
08634	Endodontic procedure on primary tooth	A
08636	Re-preparation of previously obturated canal, per canal	Α
Bleaching		
08325	Bleaching of non-vital teeth, per tooth as a separate procedure	A
08327	Each additional visit for bleaching of non-vital tooth as a separate procedure	Α
	odontic procedure	_
08635	Apexification of root canal, per visit	A
08637 08640	Hemisection of a tooth, resection of a root or tunnel preparation (as an isolated procedure) Removal of fractured post or instrument from root canal	B
	s (removable)	^
		٨
08273 08275	Additional fee/benefit where one or more impressions are required for 8269, 8270 and 8271 Adjustment of denture	A A
08641	Complete upper and lower dentures without primary complications	Ĉ
08643	Complete upper and lower dentures without major complications	Ċ
08645	Complete upper and lower dentures with major complications	С
08647	Complete upper or lower denture without primary complications	С
08649	Complete upper or lower denture without major complications	С

Prostheti	cs (removable)			Oral G
08651 08661 08662 08663 08664 08665 08667 08668 08671 08672 08674	Complete upper or lower denture with major complications Diagnostic dentures (inclusive of tissue conditioning treatment) Remounting and occlusal adjustment of dentures Chrome cobalt base or gold base for full denture (extra charge) Remount of crown or bridge for extensive prosthetics Re-base, per denture Soft base, per denture (heat cured) Tissue conditioner, per denture Intra-oral reline of complete or partial denture Metal (e.g. Chrome cobalt or gold) partial denture Additional fee/benefit for altered cast technique for partial denture Repairs			C C A B A A B A A C A B A
	prostheses			
09101 09102 09103 09104 09105 09106	Surgical obturator - Modified denture Surgical obturator - continuous base Surgical obturator - split base Interim obturator on existing denture Interim obturator on new denture Definitive obturator - open/hollow box Definitive obturator - silicone glove			A A B C B C
Mandibul	ar resection prostheses			
09108 09109 09110	Prosthesis with guide flange Prosthesis without guide flange Prosthesis - Palatal augmentation			C C A
Glossal re	esection prostheses		•	
09111 09112	Simple prosthesis Complex prosthesis apy appliances			8 B
09113	Carners - simple			D
09114 .09115 09116 09117	Carriers - complex Shields - simple Shields - complex Cone locators			B C B C B
Chemothe	rapy appliances			_
09118	Chemotherapeutic agent carriers			В
	ate/definitive prostheses			
09125 09126 09127 09128 09129	Speech aid/obturator with palatal modification Speech aid/obturator with velar modification Speech aid Speech aid/obturator adjustment Speech aid/obturator surgical prosthesis			A B C A B
Speech ap	pliances			
09130 09131 09132 09133	Palatal lift Palatal stimulating Speech bulb Adjustments, Speech appliances			A B C A
	appliances			^
09135	Auricular prosthesis - simple			С

		010
Extra-oral	appliances	Oral Grp
09136	Auricular prosthesis - complex	C
09137	Nasal prosthesis - simple	C
09138	Nasal prosthesis - complex	C
09139	Ocular prosthesis - conformer	В
09140	Ocular prosthesis using modified stock appliance	C
09141	Ocular prosthesis using custom appliance	C
09142	Orbital prosthesis - simple (excluding ocular section)	C
09143	Orbital prosthesis - complex (excluding ocular section)	C
09148	Other body prostheses - simple	C C
09149	Other body prostheses - complex	
09150	Surgical facial prostheses - simple	C C
09151	Surgical facial prostheses - complex	В
09155	Cranial prosthesis	ъ
Custom in	nplants	
09156	Crantat - acrylic, elastomeric, metallic	В
09157	Facial - simple	В
09158	Facial - complex	В
09159	Ocular - custom made	В
09160	Body - special prosthesis	С
Surgical a	ppliances	
09161	Splints - simple	Α
09162	Splints - complex	В
09163	Templates - simple	A
09164	Templates - complex	В
09165	Conformers - simple	A
09166	Conformers - complex	B
Trismus a	ppliances	
09167	Trismus appliance - simple	Α
09168	Trismus appliance - complex	В
09169	Orthoses (for paralysed patients)	С
09170	Facial palsy appliances	В
09171	Oral splints (per commissure)	A
09172	Dynamic oral retractors (per arm)	Α
Attendand	e in theatre	
09175	Attendance in theatre, per hour	A
Specialist	s in oral medicine and periodontics	
08140	Fee for treatment at a venue other than the surgery, inclusive of hospital visits, treatment under general anaesthetic, home visits; per	
visit A		Α
08701	Consultation	Â
08703	Detailed clinical examination, records, radiographic interpretation, diagnosis, treatment planning and case presentation	Ä
08705	Periodic re-examination	Â
08707	Periodontal screening	Ä
08711	Oral hygiene instruction	A
08713	Oral hygiene evaluation Full mouth clinical plaque removal	A
08714 08715	Scaling	A
08715	Occlusal adjustment per visit	Α
08723	Provisional splinting - extracoronal wire, per sextant	A
08725	Provisional splinting - extracoronal wire plus resin, per sextant	Α
08727	Provisional splinting - intracoronal wire or pins or cast bar, plus amalgam or resin, per dental unit included in the splint	Α
VVI ZI	, total and a principal and a	

Temporon	nandibular joint procedures	Oral Grp
Temporon	nandibular joint procedures	
08625	Bite plate for TMJ dysfunction	Α
Surgical p	rocedures	
08731	Periodontal abscess - treatment of acute phase (with or without flap procedure)	Α
08737	Root planing with or without periodontal curettage, per quadrant	A
08739	Root planing with or without periodontal curettage, per sextant	A
08741	Gingivectomy-gingivoplasty, per quadrant	В
08743 08749	Gingivectomy-gingivoplasty, per sextant Flap operation with root planing and curettage and which may include not more than 3 of the following: bone contouring, chemical	Α
treatment of		
	root surfaces, root resection, tooth hemisection, a mucogingival procedure, wedge resection, apicectomy, clinical crown lengthening,	
per	avadesså	
00754	quadrant Flap operation with root planing and curettage with <=3 additional interventions, per sextant	В
08751 08753	Flap operation with root planning and curettage with <-3 additional interventions; per sexion: Flap operation with root planning and curettage and will include more than 3 of the following: bone contouring, chemical treatment of	•
root B		
	surfaces, not resection, tooth hemisection, a mucogingival procedure, wedge resection, apicectomy, clinical crown lengthening, per	
quadrant	The state of the s	В
08755	Flap operation with root planing and curettage with >3 additional interventions, per sextant Flap operation with bone removal to increase the clinical crown length of a single tooth (as an isolated procedure)	В
08756 08757	Franctomy	В
08758	Surgical exposure of impacted or unerupted teeth for orthodontic reasons	В
08759	Pedicle flapped graft e.g. lateral sliding double papilla, rotated and similar (as an isolated procedure)	В
08760	Apicectomy including retrograde filling where necessary - anterior teeth	В
08762	Masticatory mucosal autograft and subepithelial connective tissue extending across more than four teeth (isolated procedure)	В
08763	Wedge resection (as an isolated procedure)	A
08764	Apicectomy including retrograde filling where necessary, posterior teeth	В В
08 76 5 08766	Hemisection of a tooth, resection of a root or tunnel preparation (as an isolated procedure) Bone regenerative - repair procedure excluding cost of regenerative material as part of a flap operation as described in Items 8749,	U
8751,	A	
,	8753 and 8755, per procedure	
08768	Any other periodontal procedure involving a single tooth	A
08771	Prerestorative ridge augmentation using fibrous tissue, hydroxyapatite granules and/or bone particles	B
Oral medi	cal procedures	
08781	Consultation, examination, diagnosis and diagnosis of oral diseases, pathological conditions of the surrounding tissues,	Α
temporoman	ibular joint disorders or myofascial pain-dysfunction: Straight forward case	^
08782	Consultation, examination, diagnosis and treatment of oral diseases, pathological conditions of the surrounding tissues,	•
temporoman	fibular	<u>,</u> A
•	joint disorders or myofascial pain dysfunction: Complex case	•
08783	Subsequent consultation for same disease/condition	A
08785	Biopsy - incisional/excisional (e.g. epulis) Surgical treatment of soft tissue tumours (e.g. epulis)	A
08786 08787	Any other procedure connected with the practice of oral medicine	A
	orthodontists	
08801	First consultation	Α
08803	Subsequent consultation, retention and/or post-freatment consultation	A
	nd investigations	
08837	Diagnosis and treatment planning	Α
08839	Orthodontic diagnostic setup	Α
Retainers.	repairs and/or replacements	
08846	Removable: Repairs	Α
08847	Removable: Replacement	Ą
08848	Fixed: Repair or replacement per unit	, А
	(As a result of the patient's negligence	Α
08849	Retainer	
Treatment	•	Α
08850	First consultation	Â
08851	Subsequent consultation	• • •

Treatment	of mods	Oral Grp
08852	Bite plate for TMJ dysfunction	Α
	djustment	
08853 08854	Major occlusal adjustment Minor occlusal adjustment	B A
Cleft pala	·	
08855	Consultation and therapy at hospital/nursing home/residence	* A
08856	Subsequent consultation	A
08857	Weekly maximum	В
Neonatal	prostheses	_
09119	Passive presurgical prosthesis/Neonatal feeding aid	В
09120	Active presurgical orthopaedic appliance - minor	B B
09121	Active presurgical orthopaedic appliance - moderate	Č
09122 09123	Active presurgical orthopaedic appliance - severe Active presurgical orthopaedic appliance adjustment	Ä
	le appliance therapy	
		В
08862 08863	Removable (single) Removable (per additional)	В
	I appliance therapy	
08858	Functional appliance	С
	ed appliance therapy - preliminary treatment	
	Minor fixed appliance	В
08861 08865	Maxillary or mandibular arch	C
08866	Combined maxillary and mandibular arch	D
Comprehensive fixed appliance therapy		
08867	Single arch treatment Mild	С
08868	Single arch treatment Moderate	D
08869	Single arch treatment Severe	D
Combine	d maxillary and mandibular arch therapy	
08873	Class I malocclusions Mild	D
08875	Class I malocclusions Moderate	D
08877	Class I malocclusions Severe	D D
08879	Severe plus complications	D
08881 08883	Class II and III malocclusions Mild Class II and III malocclusions Moderate	Ď
08885	Class II and III malocclusions Severe	Đ
08887	Class II and III malocclusions Severe plus complications	D
Lingual o	rthodontics	
08841	Lingual orthodontics single arch treatment Mild	D
08842	Lingual orthodontics single arch treatment Moderate	D -
08843	Lingual orthodontics single arch treatment Severe	D
Combine	i maxillary and mandibular arch therapy	_
08874	Combined maxillary and mandibular arch therapy class I malocclusions Mild	D
08876	Combined maxillary and mandibular arch therapy class I malocclusions Moderate	D D
08878	Combined maxillary and mandibular arch therapy class I malocclusions Severe	D
08880	Combined maxillary and mandibular arch therapy class I malocclusions Severe plus complications Combined maxillary and mandibular arch therapy class II and III malocclusions, Mild	Ď
088 82 088 84	Combined maxillary and mandibular arch therapy class if and ill malocclusions, Moderate	D
08886	Combined maxillary and mandibular arch therapy class II and III malocclusions, Severe	D
08888	Combined maxillary and mandibular arch therapy class II and III malocclusions, Severe plus complications	D

Specialist	maxillo-facial and oral surgeons	Oral Grp
Specialist	maxillo-faciał and oral surgeons	
08901	Consultation at consulting rooms	Α .
08902	Detailed clinical examination, radiographic interpretation, diagnosis, treatment planning and case presentation	Α
08903	Consultation at hospital, nursing home or house	Α
08904	Subsequent consultation at consulting rooms, hospital, nursing home or house	Α
08905	Weekend visits and night visits between 18h00 - 07h00 the following day	Α
08907	Subsequent consultations, per week, to a maximum of	Α
Investigat	tions and records	
08107	Intra-oral radiographs, per film	Α
08108	Maximum for 8107	Α
08113	Occlusal radiographs	Α
08114	Hand-wrist radiograph	Α
08115	Extra-oral radiograph, per film (i.e. panoramic, cephalometric, PA	Α
08117	Study models - unmounted or mounted on a hinge articulator	Α
08119	Study models - mounted on a movable condyle articulator	A
08121	Photographs (for diagnostic, treatment or dento-legal purposes) per photograph	A
08811	Tracing and analysis of extra-oral film	A
08917	Biopsies - intra-oral	A
08919	Biopsy of bone - needle	A
08921	Biopsy of bone - open	. В
•	thic surgery and treatment planning	
08840	Treatment planning for orthognathic surgery	В
Removal	of teeth	
08201	Extraction - Single tooth	A
08202	Extraction - Each additional tooth in the same quadrant	Α .
08931	Local treatment of post-extraction haemonnage (excluding treatment of bleeding in the case of blood dyscrasias, e.g. haemophilia)	. А
08933	Treatment of haemorrhage in the case of blood dyscrasias, e.g. hemophilla, per week	B
08935	Treatment of post-extraction septic socket where patient is referred by another registered person	Α
08937	Surgical removal of a tooth i.e.:- raising of muco-periosteal flap, removal of bone and suturing	A B
08957	Alveolotomy or alveolectomy - concurrent with or independent of extractions (per jaw)	В
08961	Auto-transplantation of teeth	
Removal		· A
08953	Surgical removal of residual roots of first tooth	^
Unerupte	d or impacted teeth	
08941	Unerupted or impacted teeth, First tooth	B
08943	Unerupted or impacted teeth, Second tooth	A
08945	Unerupted or impacted teeth, Third tooth	A A
08947	Unerupted or impacted teeth, Fourth and subsequent tooth	^
Diverse p	rocedures	
08761 procedure)	Masticatory mucosal autograft and subepithelial connective tissue autograft extending across not more than four teeth (isolated B	
08767	Bone regenerative - repair procedure at a single site (Excluding cost of regenerative material - see code 8770	• В
08769	Subsequent removal of membrane used for guided tissue regeneration procedure	A
08908	Removal of roots from maxillary antrum involving Caldwell-Luc and closure of oral antral communication	В
08909	Closure of oral antral fistula - acute or chronic	В
08911	Caldwell-Luc procedure	A
08965	Peripheral neurectomy	В
08966	Functional repair of oronasal fistula (local flaps)	B C
08977	Major repairs of upper or lower jaw (i.e. by means of bone grafts or prosthesis, with jaw splintage)	U

Zy	goma/o	rbit/antral - complex fractures	Oral Grp
	09043	Unstable and/or comminuted zygoma, treatment by open reduction or Caldwell-Luc operation	С
	09045	Requiring multiple osteosynthesis and	С
Fu	nctiona	I correction of malocclusions	
imn	09047 nobilisatio	Operation for the improvement or restoration of occlusal and masticatory function, e.g. bilateral osteotomy, open operation (with	0
111111	09049	Anterior segmental osteotomy of mandible (Köle)	C
	09050	Total subapical osteotomy	D
	09051	Genioplasty	c
	09052	Midfacial exposure (for maxillary and nasal augmentation or pyramidal Le Fort II osteotomy)	Č
	09055	Maxillary posterior segment osteotomy (Schukardt) - 1 or 2 stage procedure	Č
	09057	Maxillary anterior segment osteotomy (Wassmund) - 1 or 2 stage procedure	Č.
	09059	Le Fort I osteotomy - one piece	Ď
	09060	Le Fort I osteotomy with inferior repositioning and inter positional grafting 13.295.00	D
	09061	Palatal osteotomy	С
	09062	Le Fort I asteotomy - multiple segments	D
	09063	Le Fort II osteotomy for correction of facial deformities or faciostenosis and post-traumatic deformities	D
	09065	Le Fort III osteotomy for correction of severe congenital deformities, viz. Crouzon's disease and malunited craniomaxillary disjunction	D
	09069	Functional tongue reduction (partial glossectorny)	В
	09071	Geniohyoidotomy	В
	09072	Functional closure of the secondary oro-nasal fistula and associated structures with bone grafting (complete procedure)	D
Te	mporon	nandibular joint procedures	
	09053	Coronoidectomy (intra-oral approach)	В
	09073	Bite plate for TMJ dysfunction	Α
	09074	Diagnostic arthroscopy	B
	09075	Condylectomy or coronoidectomy or both (extra-oral approach)	C
	09076	Arthrocentesis TMJ	В
	09077	Intra-articular injection, per injection	A
	09079	Trigger point injection, per injection	A
	09081	Condyle neck osteotomy (Ward	В
	09083	Temporomandibular joint arthroplasty	C
	09085	Reduction of temporomandibular joint dislocation without anaesthetic	A
	09087	Reduction of temporomandibular joint dislocation, with anaesthetic	A
	09089 09091	Reduction of temporomandibular joint dislocation, with anaesthetic and immobilisation	B C
	09092	Reduction of temporomandibular joint dislocation requiring open reduction Total joint reconstruction with alloplastic material or bone (includes condylectomy and coronoidectomy)	D
e a l			U
Jai	livary gl 09093	Removal of salivary calculus	В
	09095	Removal of sublingual salivary gland	В
	09096	Removal of salivary gland (extra-oral)	C
lm	olants	rectitional of salivary glanta (expansion)	•
		B) I find a state of the land of the control of the	ь
	09180	Placement of sub-periosteal implant - Preparatory procedure/operation	B B
	09181	Placement of sub-periosteal implant prosthesis	В
	09182	Placement of endosteal implant, per implant	В
	09183	Placement of a single osseo-integrated implant per jaw Placement of a second osseo-integrated implant in the same jaw	В
	09184 09185	Placement of a third and subsequent osseo-integrated implant in the same jaw, per implant	В
	09190	Exposure of a single osseo-integrated implant and placement of a transmucosal element	A
	09191	Exposure of a second osseo-integrated implant and placement of a transmucosal element in the same jaw	Ä
	09192	Exposure of a third and subsequent osseo-integrated implant in the same jaw, per implant	A

Cleft lip a	Cleft lip and palate	
Cleft lip a	nd palate	
09220	Repair of cleft hard palate (unilateral)	С
09222	Repair of cleft hard palate (bilateral, one procedure)	D
09224	Repair of cleft hard palate (bilateral, in two procedures)	D
09226	Repair of cleft soft palate (without muscle reconstruction)	С
09228	Repair of soft palatum (with muscle reconstruction)	D
09230	Repair of submucosal cleft and/or bifid uvula (with muscle reconstruction)	. С
09232	Velopharyngeal reconstruction (uncomplicated)	С
09234	Velopharyngeal reconstruction (complicated type)	· C
09238	Functional repair of oro-nasal fistula (distant flaps - in a single procedure)	С
09240	Functional repair of oro-nasal fistula (distant flaps - in two procedures)	С
09246	Secondary periosteal swivel flaps for bone induction	С
09248	Lipadhesion	В
09250	Unilateral cleft lip repair (without muscle reconstruction	В
09252	Unllateral cleft lip repair (with muscle reconstruction)	C
09254	Bilateral cleft lip repair (without muscle reconstruction)	C
09256	Bilateral cleft lip repair (with muscle reconstruction)	C
09258	Anterior nasal floor repair (between alveolus)	В
09260	Partial revision of secondary cleft lip deformity	В
09262	Total revision of secondary cleft lip deformity (with functional muscle reconstruction)	В
09264	Abbe-flap (in two stages)	C
09266	Columella reconstruction	В
09268	Partial reconstruction of nose due to cleft deformity	В
09270	Complete reconstruction of the nose due to cleft deformity	C
09272	Paranasal augmentation for pasal base deviation	В

Ambulatory and Theatre Procedure

Inhalatio	n sedation	Proc Grp	Ana Grp
Inhalatio	n sedation		
00203 00204	Use of analgesic nitrous oxide for alcohol and other withdrawal states: First quarter-hour or part thereof Per additional quarter-hour or part thereof	A A	
Intravenc	ous treatment (see note: how to charge for intravenous infusions)		
00205	Intravenous infusions (cutdown or push-in) (patients under two years): Cutdown and/or insertion of cannula - chargeable once per 24 hours	A	٠
00206	Intravenous infusions (push-in) (patients over two years): Insertion of cannula - chargeable once per 24 hours	Α	
00207	Intravenous infusions (cutdown) (patients over two years): Cutdown and insertion of cannula - chargeable once per 24 hours	Α	
Venesect	ion		
00208	Therapeutic venesection (Not to be used when blood is drawn for the purpose of laboratory investigations)	Α .	
00209	Umbilical artery cannulation at birth	A	
00211	Exchange transfusion: First and subsequent (including after-care) ous treatment with cytostatic agents	В	
00213 00214	Chemotherapy: Intramuscular or subcutaneous: per injection. UNDER REVIEW	A	
00214	Chemotherapy: Intravenous bolus technique: per injection. UNDER REVIEW Chemotherapy: Intravenous infusion technique: per injection. UNDER REVIEW	A A	
Patch tes		^	
00217	First patch	Α	
00219	Each additional patch	A A	
Skin prici	·	••	
00218	Skin-prick testing: Insect vemon, latex and drugs	Α	
00220	Immediate hypersensitivity testing (Type I reaction); per antigen: Inhalant and food allergens	A	
00221	Delayed hypersensitivity testing (Type IV reaction): per antigen	A	
Intralesio	nal injection into areas of pathology e.g. keloids		
00222	Single	Α	
00223	Multiple	Α	
00225	Epilation: per session	A	_
00227	Special treatment of severe acne cases, including draining of cysts, expressing of comedones and/or steaming, abrasive cleaning of skin and UVR per session	Α .	Α
00228	PUVA Treatment: Maximum of 21 treatments	A	
00229 00230	PUVA: Follow-up or maintenance once a week. UVR-Treatment	A A	
00231	UVR-Follow-up - for use of ultraviolet lamp (applied personally by the dermatologist) No charge to be levied if a nurse or physiotherapist applies the ultraviolet lamp	Â	
Biopsy wi	thout suturing		
00233	First lesion	Α	Α
00234	Subsequent lesions, each.	Α	A
00235	Maximum for multiple additional lesions.	Α	Α
	Deep skin biopsy by surgical incision with local anaesthetic and suturing.	Α	Α
Treatment	of benign skin lesion by chemo-cryotherapy		
00241	First Lesion.	Α	Α
00242	Subsequent lesions, each.	Α	Α
00243	Maximum for multiple additional lesions.	A	A
00244	Repair of nail bed.	Α	A
or electro	of benign lesion by curetting under local or general anaesthesia followed by diathermy and curetting cautery		
00245	First Lesion.	Α	Α

Removal o	of benign lesion by curetting under local or general anaesthesia followed by diathermy and curetting	Proc Grp	Ana Grp
	Subsequent lesions, each	Α	Α
	of malignant lesions by curetting under local or general anaesthesia followed by electrocautery		
00251	First Lesion.	Α	Α
00252	Subsequent lesions, each.	Α	Α
00255	Drainage of subcutaneous abscess onychia, paronychia, pulp space or avulsion of nail.	Α	Α
00257	Drainage of major hand or foot infection: drainage of major abscess with necrosis of tissue, involving deep fascia or requiring debridement, complete excision of pilonidal cyst or sinus	В	Α
00259	Removal of foreign body superficial to deep deep fascia (except hands).	Α	Α
00261	Removal of foreign body deep to deep fascia (except hands).	Α	Α
Kurtin pla	ning for acne scarring		
00271	Whole face .	С	В
00273	Extensive.	В	В
00275	Limited .	Α	В
00277	Subsequent planing of whole face within 12 months	В	В
00279	Surgical treatment for axillary hyperhidrosis.	В	В
Laser trea	tment for small skin lesions		
00280	First lesion.	Α	Α
00281	Subsequent lesions (each).	Α	Α
00282	Maximum for multiple additional lesions.	Α	Α
	atment for large skin lesions		
00283	Limited area.	Α	Α
00284	Extensive area.	В	Α
00285	Whole face or other areas of equivalent size or larger	С	Α
Major plas	•		
00289	Large skin grafts, composite skin grafts, large full thickness free skin grafts.	С	С
00209	Reconstructive procedures (including all stages) and skingraft by myocutaneous or fasciocutaneous flap	D	С
00290	Reconstructive procedures (including all stages) grafting by microvascular reanastomosis.	D	С
00291	Distant flaps: First stage.	С	С
00293	Contour grafts (excluding cost of material)	С	С
00294	Vascularised bone graft with or without soft tissue with one or more sets microvascular anastomoses	D	С
00295	Local skin flaps (large, complicated).	С	С
00296	Other procedures of major technical nature.	С	С
00297	Subsequent major procedures for repair of same lesion.	В	С
00298	Lower abdominal dermo lipectomy.	С.	С
00299	Major abdominal lipectomy with repositioning of umbilicus.	Đ	С
Stitching	of soft-tissue Injuries		
00300	Stitching of wound (with or without local anaesthesia): Including normal after-care	Α	Α
00301	Additional wounds stitched at same session (each)	Α	Α
00302	Deep laceration involving limited muscle damage	В	В
00303	Deep laceration involving extensive muscle damage	В	В
00304	Major debridement of wound, sloughectomy or secondary suture	A	В
00305	Needle blopsy - soft tissue	- A	A
00307	Excision and repair by direct suture; excision nail fold or other minor procedures of similar magnitude	A	A
00308	Each additional small procedure done at the same time	A A	A A
00310	Radical excision of nailbed	Ā	Â
00311	Excision of large benign turnour (more than5 cm).	В	В
00313	Extensive resection for malignant soft tissue tumour including muscle Requiring repair by large skin graft or large local flap or other procedures of similar magnitude	В	Č
00314 00315	Requiring repair by large skin graft or small local flap or other procedures of similar magnitude	A	C
00313	Cedining tehan by aman again grant or aman room new or arrive procedures or annual mediument		

Breasts		Proc Grp	Ana Grp
Breasts			
00316	Fine needle aspiration for soft tissue (all areas).	Α	
00317	Aspiration of cyst or tumour.	Α	Α
00319	Mastotomy with exploration, drainage of abscess or removal of mammary implant.	Α	Α
00321	Biopsy or excision of cyst, benign tumour, aberrant breast tissue, duct papilloma.	В	Α
00323	Subareola cone excision of ducts or wedge excision of breast	В	Α
00324	Wedge excision of breast and axillary dissection.	С	С
00325	Total mastectomy.	Č	C
00327	Total mastectomy with axillary gland biopsy.	Č	Č
00329	Total mastectomy with axillary gland dissection.	Ď	Č
00330	Nipple and areola reconstruction	В	В
	eous mastectomy for disease of breast; including reconstruction but excluding cost of prosthesis	J	-
00331	Unilateral.	С	С
00333	Bilateral.	Ď	č
00334	Removal of breast implant by means of capsulectomy: Per breast	Č	Č
	Implantation of internal subpectoral mammary prosthesis in post mastectomy patients.	Č	Č
00335		C	U
Reduction	n: mammoplasty for pathological hypertrophy		
00337	Unilateral.	С	С
00339	Bilateral.	D	C.
Gynaecor	nastia		
00341	Unilateral.	В	Α
00343	Bilateral.	С	В
Burns			
00351	Major Burns: Resuscitation (including supervision and intravenous therapy - first 48 hours).	D	В
00353	Tangential excision and grafting: Small.	В	В
00354	Tangential excision and grafting: Large.	С	С
Hands (si			
00355	Skin flap in acute hand injuries where a flap is taken from a site remote from the injured finger or in cases of advancement flap	В	С
	e.g. Cutter		
00357	Small skin graft in acute hand injury.	Α	С
00359	Release of extensive skin contracture and or excision of scar tissue with major skin graft resurfacing	С	C
00361	Z-plasty.	В	В
00363	Local flap and skin graft.	С	, B
00365	Cross finger flap (all stages).	С	В
00367	Palmar flap (all stages).	C	В
00369	Distant flap: First stage.	C	В
00371	Distant flap: Subsequent stage (not subject to general modifier 0007)	В	Α
00373	Transfer neurovascular island flap.	С	В
00374	Syndactyly: Separation of, including skin graft for one web.	С	В
Dupuytrei	n's contracture		
00375	Fasciotomy.	Α	Α
00376	Fasciectomy.	С	Α
Acupunct	ure		
00377	Standard acupuncture.	Α	
00378	Laser acupuncture using more than 6 points.	Α	
00379	Electro-acupuncture.	Α	
00380	·	Α	
00381	Micro-acupuncture (ear, hand)	Α	

Fractures	(reduction under general anaesthetic)	Proc Grp	Ana Grp
Fractures	(reduction under general anaesthetic)		
00389	Humerus.	В	Α
00391	Radius and/or Ulna.	B	Α
00392	Open reduction of both radius and ulna (Modifier 0051 not applicable)	С	Α
00402	Carpal bone.	В	Α
00403	Bennett's fracture-dislocation	Α	Α
00405	Metacarpal: Simple.	Α.	Α
Finger pha	alanx: distal		
00411	Compound.	Α	Α
Proximal	or middle		
00413	Simple.	Α	Α
00415	Compound.	В	Α
Pelvis			
00419	Operative reduction and fixation.	D	В
00413	Femur: Neck or Shaft.	С	Α
00425	Patella.	Α	Α
00429	Tibia with or without fibula.	В	Α
00435	Malleolus of ankle.	Α	Α
00437	Fracture-dislocation of ankle.	В	Α
00439	Tarsal bones and Os calcis.	В	Α
Toe phala	nx		
00445	Compound.	Α	Α
Other	our pour la		
	Cimala	Α	Α
00447 00449	Simple. Compound.	A	Ä
	and/or ribs		
		С	С
00452	Open reduction and fixation of multiple fractured ribs for flail chest	O	Ū
Operation	s for fractures	-	•
00465	Fractures involving large joints (includes the item for the relative bone) (this item may not be used as a modifier)	D A	C B
00473	Percutaneous insertion plus subsequent removal of Kirschner wires or Steinmann pins (no after-care), modifier 0005 not	. ^	ь
	applicable		
_	ing or internal fixation for mal- or non-union	В	C
00475	Femur, Tibia, Humerus, Radius and Ulna.	D C	C C
00479	Other bones.	O	Ü
Bone graf	·		•
00497	Resection of bone or turnour with or without grafting.	D	С
Grafts to	cysts	_	_
00499	Large bones.	C	8
00501	Small bones.	В	B
00503	Cartilage graft.	C C	В
00505	Inter-metacarpal bone graft	A	A
00507	Removal of autogenous bone for grafting (not subject to general modifier 0005)	^	
Acute or o	hronic osteomyelitis	В	۸
00512	•	ь	Α
Osteotom	у	_	_
00514	Sternum: Repair of pectus excavatum.	D	В
00515	Sternum: Repair of pectus carinatum.	D D	B B
00516	Pelvic.	U	6

Osteoto	mv		Proc Grp	Ana Grp
0052			D	В
Knee re				
			В	В
0052			D	В
0052 0052			В	Ċ
0052			В	Č
0053			Č	Č
0053	·		Ä	Ä
0053		•	Ċ	В
Exostos	•			
			Α	Α
0053	•		B	Ā
0053	7 Exostosis: Excision: Less accessible sites.		· ·	^
Biopsy		•	_	_
0053			A.	A
0054	Needle Biopsy: Other sites (no after-care), modifier 0005 not applicable.		Α	Α
Open		•		
0054	3 Readily accessible site.		В	
0054	5 Less accessible site.		В	
Disloca	tions			
0054	7 Clavicle: either end.		Α	Α
0054	9 Shoulder.		Α	Α
0055	1 Elbow.		A .	A
0055	2 Wrist.		В	A
0055	3 Perilunar trans-scaphoid fracture dislocation		·B	A
0055	\cdot		В	·A
0055			A	A
0055			A	A
0055	·		B B	· A
0056			A	. A
0056			В	Â
0056	·	•	В	Â
0056			В	A
0056 0057			Ā	Ā
	• •			
•.	ons for dislocations		С	В
0057			C	В
0057	•		U	U
Capsula	er operations	•		
0058	2 Capsulotomy or arthrotomy or biopsy or drainage of joint: Small joint (including three weeks after-care)		A	A
0058		•	В	A
0058			B B	A A
0058			В	B
0058	- •			
Synove			B	D
0058			В	B
0059			С В	C
0059	3 Tendon synovectomy.		D	U

Arthrodes	is	Proc Grp	Ana Grp
Arthrodes	is		
00597	Shoulder.	С	С
00598	Elbow.	C	С
00599	Wrist.	С	С
00600	Digital joint.	В	С
00601	Hip.	D	С
00602	Knee.	С	С
00603	Ankle.	С	С
00604	Sub-talar.	В	C
00605	Stabilization of foot (triple-arthrodesis).	C	C
00607	Mid-tarsal wedge resection	С	С
Arthroplas	sty		
00614	Debridement large joints	С	В
00615	Excision medial or lateral end of clavicle.	В	В
00617	Shoulder: Acromioplasty.	С	В
00619	Shoulder: Partial replacement	D	С
00620	Shoulder. Total replacement.	D	C
00621	Elbow: Excision head of radius.	В	В
00622	Elbow: Excision.	C	C
00623	Elbow: Partial replacement	C	C
00624	Elbow: Total replacement.	D	C
00625	Wrist: Excision distal end of ulna.	В	В
00626	Wrist: Excision single bone	В	В
00627	Wrist: Excision proximal row	C	B C
00631	Wrist: Total replacement.	C ·	C
00635	Digital Joint: Total replacement.	D	C
00637	Hip: Total replacement	D	č
00639	Hip: Cup.	D	č
00641	Hip: Prosthetic replacement of femoral head.	D	č
00643	Hip: Girdlestone.	D	Č
00645	Knee: Partial replacement	D	Č
00646 00649	Knee: Total replacement.	C	Ç
00650	Ankle: Total replacement Ankle: Astragalectomy.	С	В
	eous (joints)		
	Aspiration of joint or intra-articular injection (not including after-care), modifier 0005 not applicable.	Α	Α
00661	ntra-articular injections for rheumatoid arthritis		
		Α	Α
00663	First joint.	Α	A
00665	Additional (each). Arthroscopy (excluding after-care), modifiers 0005 and 0013 not applicable.	A	Α
00667 00669	Manipulation large joint under general anaesthetic (not including after-care), modifier 0005 not applicable: Hip	Α	Α
00673	Meniscectomy or operation for other internal derangement of knee.	В	В
	ment reconstruction or suture		
		С	В
00675	Ankle: Collateral.	Č	В
00677 00678	Knee: Collateral. Knee: Cruciate.	C	В
00678	Ligament augmentation procedure of knee.	D	В
00680	Digital joint ligament.	В	В
30000	- 9···· 10··· 10···· 10··· 10···· 10··		

mputations	Proc Grp	Ana G
mputations		
Fore-quarter amputation.	D	C
Through shoulder.	С	В
		В
•••	В	Α
· · · · · · · · · · · · · · · · · · ·		Α
		В
		В
•		В
		В
		Ā
		A
·	A	Α
		Α
		С
	С	В
Pollicization of the finger (to include all stages).	D	С
Toe to thumb transfer.	D	С
ons:		
Electromyography.	В	Α
Electromyographic neuromuscular junctional study, including edrophonium response.	· A	Α
Strength duration curve per session.	Α	A
Electrical examination of single nerve or muscle.		Ä
Oxidative study for mitochondrial function.		• • •
·	-	Α
		A
	Ä	Ä
lex study (both early and late responses) supra occulofacial or corneo-facial or flabellofacial		
Unilateral.	Α	Α
Bilateral.		A
Tendon reflex time.		Ä
		,,
•		
		Α
		Â
		В
		A
· · · · · · · · · · · · · · · · · · ·	7 ,	
	C ~	. D
•	C	
•	В	
		A
• •	^	Α.
•	R	В
		A
tomo; out	0	В
	Fore-quarter amputation. Through shoulder. Upper arm or fore-arm. Partial amputation of the hand: One ray. Part of or whole of finger. Hindquarter amputation. Through hip joint region. Through hip joint region. Through thigh Below knee, through knee or Syme. Trans metatarsal or trans tarsal. Foot One ray. Toe. Utation reconstruction Skin flap taken from a site remote from the injured finger or in cases of an advanced flap e.g. Cutler Krukenberg reconstruction Metacarpal transfer. Pollicization of the finger (to include all stages). Toe to thumb transfer. In the injured finger of the final details of the	Forequarier angutation. Forequarier angutation. Forequarier angutation. Through shoulder. Upper arm or fore-arm. Brantial angutation of the hand: One ray. Brant of or whole of finger. Althoquarier angutation. Drant of or whole of finger. Althoquarier angutation. Drantial of the should be s

Muscle ar	nd tendon repair	Proc Grp	Ana Grp
00757	Achilles tendon.	В	В
00759	Other single tendon.	В	Α
00763	Tendon or ligament injection	Α	Α
Flexor ter	ndon suture		
00767	Primary (per tendon).	В	Α
00769	Secondary (per tendon)	С	Α
Extensor	tendon suture		
00771	Primary (per tendon).	В	Α
00773	Secondary (per tendon).	В	A
00774	Repair of Boutonniere deformity or Mallet finger.	В	В
Tendon g	raft		
00775	Free tendon graft.	С	С
00776	Reconstruction of pulley for flexor tendon.	Ā	B
Finger			
00777	Flexor.	С	С
00779	Extensor.	В	Č
00780	Two stage flexor tendon graft using silastic rod.	Č	Č
Tenolysis			
00781	Tendon freeing operation, except where specified elsewhere	В	В
00782	Carpal tunnel syndrome.	В	В
00783	De Quervain.	A	В
00784	Trigger finger.	Α	В
00785	Flexor tendon freeing operation following free tendon graft or suture.	С	В
00787	Extensor tendon freeing operation following graft or suture	В	В
00788	Intrinsic tendon release per finger.	B	В
00789	Central tendon tenotomy for Boutonniere deformity	В	В
Tenodesis	3		
00790	Digital joint.	В	Α
Muscle te	ndon and fascia transfer		
00791	Single tendon transfer.	В	В
00792	Multiple tendon transfer.	В	С
00793	Hamstring to quadriceps transfer.	В	С
00794	Pectoralis major or Latissimus dorsi transfer to biceps tendon	D	C
00795	Tendon transfer at elbow	В	C
00796	fliopsoas at hip.	C B	C
00797	Knee (Eggers).	В	C
Hand tend		-	_
00803	Single tendon transfer (first)	В	В
00809	Substitution for intrinsic paralysis of hand.	C B	C
00811	Opponens transfers.	Б	C
	de operations and tendon lengthening	٨	
00812	Percutaneous Tenotomy: All sites.	A B	A B
00813 00815	Torticollis. Scalenotomy.	В	В
00817	Scalenotomy with excision of first rib.	Č	В
00821	Tennis elbow.	В	Č
00823	Excision or slide for Volkmann's Contracture.	С	С
00825	Hip: Open muscle release.	В	С

			á O
Muscle sli	de operations and tendon lengthening	Proc Grp	Ana Grp
00829	Knee: Quadricepsplasty.	C	B B
00831	Knee: Open tenotomy.	B B	B
00835	Calf.	В	В
00837	Open elongation tendon Achilles.	В	A
00845	Foot: Plantar fasciotomy.	Ċ	Ĉ
00846	Foot: Postero-medial release for club-foot.	•	•
Excision		_	-
00847	Semimembranosus.	В	В
00849	Prepatellar.	A	A
00851	Olecranon.	A	A
00853	Small bursa or ganglion.	A B	A A
00855	Compound paimar ganglion or synovectomy.	A	Ä
00857	Aspiration or injection (no after-care), modifier 0005 not applicable	^	^
	lisation and congenital hips and feet	_	
00859	Leg shortening.	D	C
00861	Leg lengthening.	D B	C
00863	Epiphysiodesis at one level.		C
	n-operative reduction and application of plastercast	_	
00865	One hip.	В	A
00867	Two hips.	C C	A C
00868	Open reduction of congenital dislocation of the hip	A	U
00869	Subsequent plaster	^	
•	tion and plaster	Α.	
00873	One foot.	Α	Α
Removal	of internal fixatives or prosthesis		
00883	Removal of internal fixatives or prosthesis: Readily accessible.	A	
00884	Removal of internal fixatives or prosthesis: Less accessible	В	
00885	Removal of prosthesis for infection soon after operation	В	
	exclusive of after-care)		_
00887	Limb cast (excluding after-care) (modifier 0005 not applicable).	A	A
00889	Spica, plaster jacket or hinged cast brace (excluding after-care).	A	B
00891	Tumbuckle cast (excluding after-care).	A A	B A
00893	Adjustment or repair of turnbuckle cast (excluding after-care).	^	^
	Itiple claw toes: radical operation		_
00897	One foot.	В	C
00901	Tenotomy extensor tendons	A A	C C
00903 00905	Hammer toe or overlapping toe	Â	C
	Filleting toe or syndactyly.	,	·
Big toe	Ad. 1.1118		
00906	Arthrodesis Hallux.	B B	B B
00907 00909	Hallux Valgus: Bunionectomy Excision arthroplasty.	B.	8
00910	Prosthetic replacement big toe.	C	В
00910	Osteotomy first metatarsal including bunionectomy.	В	В
Reimplant			_
00912	Replant of amputated upper limb proximal to wrist joint	D	С
00912	Replantation of thumb.	D	Č
00913	Replantation of a single digit (to be motivated), for multiple digits, modifier 0005 applicable.	D	Č

Reimplant		Proc Grp	Ana Grp
00915	Replantation operation through the palm.	D	C
Tumours			
00919	Epidermoid cysts.	Α	Α
00920	Ganglion or fibroma.	Α	Α
00921	Nodular synovitis (Giant cell tumour of tendon sheath)	В	Α
Removal o	of foreign bodies requiring incision		
00922	Under local anaesthetic.	Α	Α
00923	Under general or regional anaesthetic.	Α	Α
Crushed h	and injuries		
00924	Initial extensive soft tissue toilet under general anaesthetic (sliding scale).	Α	Α
00925	Subsequent dressing changes under general anaesthetic	Α	В
Spine			
00927	Excision of one vertebral body, for a lesion within the body (no decompression)	С	С
00928	Excision of each additional vertebral segment for a lesion within the body (no decompression)	С	C
00929	Manupilation of spine under general anaesthetic: (no after-care), modifier 0005 not applicable.	Α	В
00930	Posterior osteotomy of spine: One vertebral segment	D	С
00931	Posterior spinal fusion: One level.	D	С
00932	Posterior osteotomy of spine: Each additional vertebral segment	D	С
00933	Anterior spinal osteotomy with disc removal: One vertebral segment	D	С
00934	Spinal fusion: Multiple levels	D	С
00935	Occipito-cervical fusion.	D	С
00936	Anterior spinal osteotomy with disc removal: Each additional vertebral segment	D	С
00937	Sacro-iliac fusion.	С	С
00938	Anterior fusion base of skull to C2	D	С
00939	Trans-abdominal anterior exposure of the spine for spinal fusion only if done by a second surgeon	Ç	B
00940	Trans-thoracic anterior exposure of the spine if done by a second surgeon	C	В
00941	Anterior interbody fusion: One level	D	C
00942	Anterior interbody fusion: Each additional level	D	C
00944	Posterior fusion: Occiput to C2	D	C
00945	Lumbar discectomy: Multiple levels on both sides.	C	С
00946	Posterior spinal fusion: Each additional level	D	C
00947	Surgical removal cervical or thoracic disc: One level	C	C
00948	Posterior interbody lumbar fusion: One level	D D	C
00949	Surgical removal cervical or thoracic disc: Multiple levels	D	C
00950	Posterior interbody lumbar fusion: Each additional interspace	D	Č
00951	Removal disc plus spinal fusion: One level.	D	č
00953 00959	Removal disc plus spinal fusion: Multiple levels.	В	В
700961	Excision of coccyx. Costo-transversectomy.	Č	В
00963	Antero-lateral decompression of spinal cord or anterior debridement	Ď	Ċ
Spinal def			
00952	Posterior fusion for spinal deformity: Up to 6 levels	D	Α
00952	Posterior fusion for spinal deformity: 7 to 12 levels	D	A
00955	Posterior fusion for spinal deformity: 13 or more levels	D	Α
00956	Anterior fusion for spinal deformity 2 or 3 levels	D	Α
00957	Anterior fusion for spinal deformity: 4 to 7 levels	D	Α
00958	Anterior fusion for spinal deformity: 8 or more levels	D	Α
00973	Spinal fusion.	D	С
00975	Internal mechanical fixation and spinal fusion	Ð.	С

Mandible:	fractured nose and zygoma	Proc Grp	Ana Grp
Mandible:	fractured nose and zygoma		
00997	Open reduction and fixation.	а	C
00999	Closed reduction by inter-maxillary fixation.	С	С
01001	Temporo-mandibular Joint: Reconstruction for dysfunction	C	Ċ
01003	Manipulation: Immobilisation and follow-up of fractured nose.	Ā	Ā
01007	Mandibulectomy.	D	Ċ
01009	Maxillectomy	D	Č
01011	Bone graft to mandible.	Č	Č
01012	Adjustment of occlusion by ramisection.	Č	Č
01015	Fracture of arch of zygoma with displacement requiring operative manipulation but not including associated fractures, recent fractures (within four weeks)	В	Ċ
01017	Fracture of arch of zygoma with displacement requiring operative manipulation but not including associated fractures; (after four weeks)	С	С
Nose and	·		
01019	Nasendoscopy in rooms with either rigid or flexible endoscope (may only be charged for together with a first consultation)	.Α	
01013	Septum perforation repair, by any method.	В	С
01020	Functional reconstruction of nasal septum.	В	Č
01022	Insertion of silastic obturator into nasal septum perforation (excluding material)	Ä	В
01024	Internal of sinastic octorate into hasar septem perioration (excitating material)	A	В
01025	·	Ċ	В
01027	Dacrocystorhinostomy. Turbinostomy unit or bilateral	Ä	В
	Turbinectomy, uni- or bilateral Endoscopic turbinectomy: laser or microdebrider	В	В
01030	Removal of single nasal polyp at rooms (at initial consultation only)	Ā	_
01031	Removal of single riasar polyp at rooms (at time constitution only) Removal of multiple polyps in hospital under general anaesthetic	A	В
01033		В	Ċ
01034	Autogenous nasal bone transplant: Bone removal included	В	Č
. 01035	Functional endoscopic sinus surgery: Unilateral	Č	Č
01036	Bilateral functional endoscopic sinus surgery.	•	_
	to nose or pharynx exclusive of consultation fee, uni- or bilateral	Α	
01037	Under local anaesthetic.	Ā	В
01039	Under general anaesthetic	^	
Severe ep	istaxis, requiring hospitalisation	Δ.	В
01041	Anterior plugging (including after-care).	A	В
01043	Anterior and posterior plugging (including after-care)	A	В
01045	Ligation anterior ethmoidal artery.	A	
01047	Caldwell-Luc operation (unilateral).	В	B B
01049	Ligation internal maxillary artery.	8	
01050	Vidian neurectomy (transantral or transnasal).	. B	В
01051	Removal nasopharyngeal fibroma.	D	C
01052	Instrumental examination of the nasopharynx including biopsy under general anaesthetic.	A	B B
01053	Frontal sinus drainage only	В	Ð
01054	Antroscopy through the canine fossa (uni- or bilateral)	A	^
01055	External frontal ethmoidectomy	C C	C
01057	External ethmoidectomy and/or sphenoidectomy		Č
01058	Sublabial transseptal sphenoidotomy.	B C	В
01059	Frontal osteomyelitis.	C	8
01060	Obliteration of frontal sinus.	Ċ	Č
01061	Lateral rhinotomy.	A	C
01063	Removal of foreign bodies from nose at rooms.	A	Α
01065	Removal of foreign body from nose under general anaesthetic	Ä	Ā
01067	Proof puncture at rooms (unilatetal).	^	^

Severe ep	istaxis, requiring hospitalisation	Proc Gro	Ana Grp
01069	Proof puncture, uni- or bilateral under general anaesthetic	Α	A
01071	Proetz treatment (consultation fee only to be charged for first treatment).	A	, ,
01077	Septum abscess, at rooms, including after-care.	A	
01079	Septum abscess, under general anaesthetic.	Α	Α
01081	Oro-antral fistula (without Caldwell-Luc).	В	В
01083	Choanal atresia: Intranasal approach.	В	В
01084	Choanal atresia: Transpalatal approach.	С	C
01085	Total reconstruction of the nose: including reconstruction of nasal septum (septumplasty) nasal pyramid (osteotomies) and nose	D	C
01087	Sub-total reconstruction consisting of any two of the following: septumplasty, osteotomies, nasal tip reconstruction	С	В
Forehead	rhinoplasty (all stages)		
01089	Total.	D	С
01091	Partial.	D	С
01093	Rhinophyma without skin graft	В	В
01095	Full nasal reconstruction for secondary cleft lip deformity	D	C
01097	Partial nasal reconstruction for cleft tip deformity	С	В
01099	Columella reconstruction or lengthening.	₿	В
Throat			
01101	Tonsillectomy (dissection of tonsils)	В	В
01102	Laser tonsillectomy	В	8
01105	Removal of adenoids	A	В
01106	Laser assisted functional reconstruction of palate and uvula: In the rooms (+ item 3201 for hire of laser) (a 25% reduction in applicable should further follow-up operations be performed by the same surgeon)	В	• В
01107	Opening of quinsy - at rooms.	Α	В
01108	Laser assisted functional reconstruction of palate and uvula: In rooms (+ item 3201 for hire of laser): Follow-up operation performed by the same surgeon	В	Α
01109	Opening of quinsy under general anaesthetic	Α	8
01110	Ludwig's Angina: Drainage.	Α	В
01111	Post tonsillectomy or adenoidectomy haemorrhage	Α	В
01112	Pharyngeal pouch operation.	С	С
01113	Retropharyngeal abscess internal approach.	Α	В
01115	Retropharyngeal abscess external approach.	В	В
01116	Functional reconstruction of palate and uvula	В	С
Larynx			
01117	Laryngeal intubation.	Α	
01118	Laryngeal stroboscopy with video capture	Α	В
Laryngect	omy		
01119	Laryngectomy without block dissection of the neck.	D	С
01123	Botulinum toxin Injection for adductor dysphonia (+ item 0201 + item 0202).	Α	
01125	Endolaryngeal operations (with full details of the procedure performed)	Α	8
01126	Post laryngectomy for voice restoration.	В	C:
01127	Tracheotomy.	В	8
01128	Endolaryngeal operations using a laser.	В	8
01129	External laryngeal operation e.g. laryngeal stenosis, laryngocele, abductor paralysis, laryngo-fissure.	С	C
Direct lary	ngoscopy		
01130	Diagnostic laryngoscopy including biopsy (also to be applied when a flexible fibre-optic laryngoscope was used)	Α	8
01131	Plus foreign body removal	В	В
Bronchos	• •		
01132	Diagnostic bronchoscopy	В	В
01133	With removal of foreign body.	В	В
*****	• •		

Bronchoscopy		Proc Grp	Ana Grp
01134	Bronchoscopy with use of laser.	В	В
01135	With bronchography.	В	В
01136	Nebulisation (in rooms)	Α	Α
01138	Thoracotomy: for broncho-pleural fistula(including ruptured bronchus, any cause)	D	С
Pleura			
01139	Pleural needle biopsy: (no after-care), modifier 0005 not applicable	Α	Α
01141	Insertion of intercostal catheter (under water drainage)	Α	В
01142	Intra-pleural block	Α	В
01143	Paracentesis chest: Diagnostic.	Α	Α
01145	Paracentesis chest: Therapeutic.	A	Α
01147	Pneumothorax: Induction (diagnostic).	A	_
01149	Pleurectomy.	C	C
01151	Decortication of lung.	D	C
01153	Chemical pleurodesis (Instillation silver nitrate, tetracycline, talc, etc)	Α	Α
Surgical	·		
01155	Needle biopsy lung: (no after-care) modifier 0005 not applicable	Α	Α
01157	Pneumonectomy.	D	С
01159	Pulmonary lobectomy.	D	C
01161	Segmental lobectomy.	D	С
Excision t	racheal stenosis		
01163	Cervical.	D	С
01164	Intra thoracic.	D	С
01167	Thoracoplasty associated with lung resection or done by the same surgeon within 6 weeks.	C	C
01168	Thoracoplasty: Complete.	С	C
01169	Thoracoplasty: Limited/osteoplastic.	С	C
01171	Drainage empyema (including six weeks after treatment)	C	C
01173	Drainage of lung abscess (including six weeks after treatment)	C	C
01175	Thoracotomy (limited): For lung or pleural biopsy.	В	C
01177	Major: Diagnostic, as for inoperable carcinoma	C	C
01179	Thoracoscopy.	В	C
01181	Unilateral lung transplant.	Đ B	C B
01182	Harvesting donor lung: Unilateral.	В	ь
Excision of	or plication of emphysematous cyst	_	_
01183	Unilateral.	C .	C
01184	Bilateral synchronous (Median sternotomy).	D .	C
01185	Re-exploration following sternal dehiscence.	В	C
Pulmonar	y function tests		_
01186	Flow volume test: Inspiration/expiration.	A	В
01188	Flow volume test: Inspiration/expiration pre- and post bronchodilator (to be charged for only with first consultation - thereafter item 1186 applies)	A	В
01189	Forced expirogram only	A	A
01191	N2 single breath distribution	A	A
01192	Peak expiratory flow only.	A	A
01193	Closed circuit or body plethysmograph determination of F.R.C.	A	8
01195	Airway resistance, body plethysmograph.	A	В В
01196	Airway resistance, body plethysmograph: pre- and post bronchodilator (to be charged for only with first consultation - thereafter item 1195 applies)	Ą	
01197	Compliance and resistance, using oesophageal balloon	A	В
01198	Histamine/metacholine inhalation test.	Α	В

Pulmonar	y function tests	Proc Grp	Ana Grp
01199	Cardio-respiratory exercise test (treadmill or cycle to be charged for separately) with recording of V.E., V.O2, H.R., R.R., ECG and oximetry	Α	В
01200	C.O. diffusion test, single breath or steady state.	Α	В
01201	Maximum inspiratory/expiratory pressure.	Α	Α
Neonatal	procedures		
01202	Insertion of central veneous catheter via peripheral vein in neonates.	Α	В
Ventilatio	• •		
01215	Insertion of arterial pressure cannula.	Α	Α
01216	Insertion of Swan Ganz catheter for haemodynamic monitoring .	Α	В
01217	Insertion of central venous line via peripheral vein .	Α	Α
01218	Insertion of central venous line via subclavian or jugular veins.	. A	Α
01221	Professional fee for managing a patient-controlled analgesic pump: Once off charge per patient.	Α	В
Mediastin	al procedures		
01222	Mediastinal tumours.	D	C
01223	Mediastinoscopy.	В	В
01224	Mediastinotomy.	В	С
01225	Excision of malignant chest wall turnours involving stemum and multiple ribs.	D	С
01226	Removal of single rib with a lesion.	D	C
General p	ractitioner's fee for the taking of an ecg only		
01228	Without effort: 1/2 (item1232).	Α	
01229	Without and with effort: 1/2 (item 1233).	Α	
Physician	's fee for interpreting an ecg		
01230	Without effort.	Α	
01231	Without and with effort.	Α	
Electroca	rdiogram		
01232	Without effort.	Α	
01233	Without and with effort.	Α	
01234	Effort electrocardiogram with the aid of a special bicycle ergometer, monitoring apparatus and availability of associated	Α	
01235	Multi-stage treadmill test.	Α	
01236	ECG without effort: Under 4 years.	A	
01239	24 Hour ambulatory ECG monitoring (holter): Interpretation	A	
01240	Signal averaged electrocardiogram.	В	
01241	X-ray Screening: Chest.	A .	
01242	X-ray screening: Prosthetic valves.	Â	
01244 01245	Two week event triggered ambulatory ECG monitoring: Interpretation.	Ä	В
01245	Angiography cerebral: First two series. Angiography peripheral: Per limb.	A	В
01247	Cardioversion for arrhythmias (any method) with doctor in attendance	В	В
01248	Paracentesis of pericardium.	A	В
	atheterisation		
01249	Right and left cardiac catheterisation without coronary angio-graphy (with or without biopsy).	В	С
01250	Endomyocardial blopsy.	В	В
01251		В	В
01252	Left heart catheterisation with coronary angiography (with or without biopsy).	В	C
01253	Right heart catheterisation (with or without biopsy)	В	C
01254	Catheterisation of coronary artery bypass grafts and/or internal mammary grafts.	A	C
01255	Till test.	Α	
Electrophy	ysiological study		
01256	Ventricular stimulation study.	С	C

Electrophy	ysiological study	Proc Grp	Ana Grp
01257	Full electrophysiological study	D	С
Pacemake			
01258	Permanent - single chamber.	С	В
01259	Permanent - dual chamber.	С	В
01260	AV nodal ablation.	D	С
01261	Accessory pathway ablation.	D	C
01262	Electrophysiological mapping.	D	
01263	Insertion transvenous implantable defibrillator.	D	C
01264	Test for implantable transvenous defibrillator	В	C
01265	Renewal of pacemaker unit only, team fee.	В	В
01266	Resiting pacemaker generator.	В	_
01267	Repositioning of catheter electrode.	A	В
01268	Threshold testing: Own equipment.	A	
01269	Threshold testing: Hospital equipment.	A	
01270	Programming of atrio-ventricular sequential pacemaker	A B	В
01273	Insertion of temporary pacemaker (modifier 0005 not applicable).	Č	В
01275	Termination of arrhythmia - programmed stimulation and lead insertion of temporary pacer.	C	D
Percutane	ous transluminal angioplasty	_	•
01276	First cardiologist: single lesion	C	C
01277	Second cardiologist: single lesion.	В	C
01278	First cardiologist: second lesion.	A	C
01279	Second cardiologist: second lesion.	A	C
01280	First cardiologist: third or subsequent lesions (each)	A	Č
01281	Second cardiologist: third or subsequent lesions (each)	A C	Č
01282	Use of balloon procedures including - first cardiologist - Atrial septostomy - Pulmonary valve valvuloplasty	Ü	J
	- Aortic valve valvuloplasty - Coarctation dilation		
	- Mitral valve valvuloplasty.	_	
01283	Use of balloon procedure as in item 1282 - second cardiologist	В	С
01284	Atherectomy: single lesion: first cardiologist.	. D	
01285	Atherectomy: single lesion: second cardiologist.	. С	
01286	Insertion of intravascular stent: first cardiologist.	В	
01287	Insertion of intravascular stent: second cardiologist	A D	
01290	Use of balloon procedures including - first paediatric cardiologist (*33*)	U	
	- Arterial septostomy - Pulmonary valve valvuloplasty		
	- Aortic valve valvuloplasty		
	- Coarctation dilation		
	- Mitral valve valvuloplasty - Closure atrial septal defect		•
	- Closure of patent ductus arteriousus	С	
01291	Use of balloon procedure as in item 1290 - second paediatric cardiologist ("33")	•	
	cardiac catheterisation	С	С
01288 01289	Paediatric cardiac catheterisation Paediatric cardiac catheterisation: Infants below the age of one year.	Ċ	Č
Cardiac su		_	_
01294	Patent ductus arteriosus.	D.	C
01295	Pericardiectomy for constrictive pericarditis.	D	C
01297	Coarctation of aorta.	D	C
01299	Systemo-pulmonary anastomosis.	D	C

Cardiac s	urgery	Proc Grp	Ana Grp
01301	Mitral valvotomy: Closed heart technique.	D	C
01302	Heart transplant.	D	Ċ
01303	Harvesting donor heart.	В .	В
01305	Operative implantation of cardiac pacemaker by thoracotomy	C	C
01307	Re-exploration after cardiac-surgery.	Č	Č
01308	Heart and lung transplant.	Ď	Č
01309	Harvesting donor heart and lungs.	В	B
01311	Pericardial drainage.	В	č
Open hea	· · · · · · · · · · · · · · · · · · ·	_	•
01312	Evaluation of coronary angiogram by cardio-thoracic surgeon	A	
01320	Repeat open heart surgery (additional fee above procedure fee)		^
01321	Stand-by fee for coronary angioplasty.	C	C
01322	Attendance at other operations or monitoring at bedside, by physician e.g. heart block etc.: Per hour.	A	В
Atrial sep	· · · · · · · · · · · · · · · · · · ·	A	
		_	_
01323	Osteum secundum.	D	C
01325	Sinus venosus or osteum primum.	D	С
01327	Ventricular septal defect.	Đ	С
01329	Fallot's tetralogy.	D	С
01330	Pulmonary stenosis.	D	C
01331	Transposition of large vessels (venous repair).	D	С
01332	Transposition of great arteries (arterial repair).	D	C
01333	Ebstein's Anomaly.	ס	С
01335	Total anomalous venous drainage.	. D	С
01337	Creation of atrial septal defect by thoracotomy with or without cardiac bypass.	D	C
01338	Fontan type repair	D	C
Acquired	conditions		
01339	Mitral valve replacement.	D	С
01340	Mitral valvuloplasty	Ð	C
01341	Aortic valve replacement.	D	C
01342	Tricuspid annulo plasty.	С	С
01343	Double valve replacement.	D	С
01344	Acute dissecting aneurysm repair.	D	С
01345	Aortic arch aneurysm repair utilising deep hypothermal and circulatory arrest.	D	С
Aorta-core	onary bypass operation (including interpretation of angiogram)		
01346	Harvesting of saphenous veins: Unilateral (modifier 0005 not applicable).	В	
01347	Harvesting of saphenous veins: Bilateral (modifier 0005 not applicable).	С	
01348	Utilizing saphenous veins.	D	С
01349	Additional arterial implant: any artery.	D	C
01350	Additional double arterial implant: any artery.	D	С
01351	Aorta-coronary bypass operation with valve replacement or excision of cardiac aneurysm	D	C
01352	Cardiac aneurysm.	D	C
01353	Ascending/descending thoracic aneurysm repair	D	C
01354	Arrhythmia surgery.	D	Ċ
01355	Cardiac tumour.	D	C
01356	Insertion and removal of Intra-aortic balloon pump (modifier 0005 not applicable).	C	Č
	erature test	_	-
01357	Response to reflex heating.	A	
01359	Response to reflex cooling	Ä	
01361	Cold sensitivity test.	Â	
J.001			•

Skin temp	erature test	Proc Grp	Ana Grp
01363	Oscillometry test.	Α	
01365	Sweat test.	Α	
01366	Transcutaneous oximetry - single site	Α	
01367	Doppler blood tests.	Α	
05369	Doppler arterial pressures	Α	
05371	Doppler arterial pressures with exercise	Α	
05373	Doppler segmental pressures and wave forms	Α	
05375	Venous doppler examination (both limbs)	Α	
05377	Venous plethysmography	A	
05379	Supra-orbital doppler test	Α	
05381	Carotid non-invasive complex tests	Α	
Abdomina	I aorta and iliac artery		
01372	Unruptured	Ð	C
01373	Ruptured.	D	C
01375	Grafting and/or thrombo-endarteriectomy for thrombosis	D	C
01376	Aorta bifemoral graft, including proximal and distal endarteriectomy and preparation for anastomosis	D	С
lliac artery	,		
01379	Prosthetic grafting and/or Thrombo-endarteriectomy	D	·C
Peripheral		_	_
01385	Prosthetic grafting.	C	C
01396	Suture major blood vessel (artery or vein) - trauma (major blood vessel are definde as aorta, innominate artery, carotid artery and vetebral artery, subclavian artery, axillary artery, illiac artery, common femoral and popliteal artery. The vertebral and	С	C
	popliteal arteries are included because of the relevant inaccessibility of the arteries and difficult surgical exposure.)		
Grafting v	ein		_
01387	Veln grafting proximal to knee joint.	D	C
01388	Distal to knee joint	D	C
01389	Endarterectomy when not part of another specified procedure	С	C
01390	Carotid endarterectomy.	D	С
Embolecto	omy		
01393	Peripheral embolectomy transfermoral .	С	В
Miscellane	eous arterial procedures		
01395	Arterial suture: trauma.	В	В
01397	Profundoplasty.	С	В
01399	Distal (tibial (Ankle region).	· D	С
01401	Femoro-femoral.	C.	С
01402	Carotid-subclavian.	D	С
01403	Axillo-femoral: (Bifemoral + 50%).	D	C
Veins	,		
01407	Ligation of saphenous vein.	Α	Α
	Placement of Hickman catheter or similar.	В	В
Ligation of	f inferior vena cava :		
01410	Abdominal.	С	В
"Umbrella	operation on inferior vena cava :		
01412	Abdominal.	В	С
	procedure for varicose veins: ligation of saphenous vein, stripping, multiple ligation including of		
	y veins as indicated :		
01413	Unilateral.	В	В
01415	Bilateral.	С	В
01417	Extensive sub-fascial ligation of perforating veins.	В	В

	l procedure for varicose veins: ligation of saphenous vein, stripping, multiple ligation including of g veins as indicated:	Proc Grp	Ana Grp
•	Lesser varicose vein procedures	Α	Α
Compress	ion sclerotherapy of varicose veins		
01421	Per injection to a maximum of nine injections per leg (excluding cost of material)	Α	
Thrombed	etomy		
01425	Inferior vena cava (Trans abdominal).	С	c
01427	ilio-femoral.	С	В
Portal hyp	pertension		
01429	Porto-caval shunt.	D	С
Cardiac re	phabilitation ()		
01431 01432	Phase II: Exercise rehabilitation: Per patient per 60 min session with a maximum of 5 patients per group Phase III: Exercise rehabilitation: Per patient per 60 min session with a maximum of 10 patients per group	A A	
Splenecto		^	
01435	Splenectomy (In all cases)	С	c
01436	Splenorrhaphy.	Č	č
	of lymph node for biopsy	-	-
01439	Neck or axilla.	В	Α
01441	Groin.	В	A
01443	Simple excision of lymph nodes for tuberculosis	B	Α
Radical ex	cision of lymph nodes of neck: total		
01445	Unilateral.	Ð	С
01447	Suprahyoid unilateral.	C	C
01449	Radical excision of lymph nodes of axilla.	C	С
Radical ex	ccision of lymph nodes of groin		
01451	Ilio-inguinal.	C	C
01453	Inguinal.	C D	C C
01455	Retroperitioneal lymphadenectomy including pelvic, aortic and renal nodes. row biopsy	J	C
		Α	Α
01457 01458	By trephine. Simple aspiration of marrow by means of trocar or cannula	Â	^
01459	Staging taparotomy for lymphoma (including splenectomy)	· Ċ	В
	row transplantation		
01450	Cryopreservation of bone marrow or peripheral blood stem cells	Α	В
01454	Plasma/cell separation using designated cell separator equipment (per hour) (specify time used)	Ä	В
01456	Preparation of extra-corporeal equipment by the medical practitioner for plasma, platelet and leucocyte pheresis	Α	В
Oral cavity	,		
01463	Surgical biopsy of tongue or palate: Under general anaesthetic.	Α	Α
01465	Surgical blopsy of tongue or palate: Under local anaesthetic	Α	· A
01467	Drainage of intra-oral abscess.	A	A
01469	Local excision of mucosal lesion of oral cavity.	A	A
01471	Resection of malignant lesion of buccal mucosa including radical neck dissection (Commando operation), but not including reconstructive plastic procedure	D	C
01475	Cleft palate: Repair primary deformity with or without pharyngoplasty	D	C
01477	Cleft palate: Secondary repair.	Ç	C
01478 01479	Velopharyngeal reconstruction with myoneurovascular transfer (dynamic repair)	C C	A C
01479	Velopharyngeal reconstruction with or without pharyngeal flap (static repair). Repair of oronasal fistula (large) e.g. distant flap	C	A
01480	Repair of oronasal fistula (small) e.g. trapdoor. One stage or first stage	В	Ĉ
		_	-

Oral cavit	у	Proc Grp	Ana Grp
01483	Alveolar periosteal or other flaps for arch closure	В	С
01486	Closure of anterior nasal floor	В	Α
Lips			
01485	Local excision of benign lesion of lip.	Α	Α
01487	Resection for lip malignancy.	В	В
Cleft lip	Trocodor of the mangitudes.	_	
•	1 to a Haratan (also Ha)	ъ	^
01484	Lip adhesion (cleft lip)	В	A
01489	Repair unilateral cleft lip (with muscle reconstruction).	C	В
01490	Repair bilateral cleft lip (with muscle reconstruction) (one of two stages)	D	A B
01491	Repair bilateral cleft lip (with muscle reconstruction) (one stage).	C	A
01492 01493	Repair bilateral cleft lip (second stage)	C	B
01493	Total revision of secondary cleft lip deformities. Partial revision of secondary cleft lip deformity	В	A
01494	Abbé or Estlander type flap (all stages included).	Ċ	В
01495	Vermilionectomy.	В	В
01497	Lip reconstruction following an injury: Direct repair	В	В
-	struction following an injury or tumour removal	_	_
01501	Flap repair.	C	В
01503	Total reconstruction (first stage).	C	В
01504	Subsequent stages (see item 0299).	В	В
Tongue			
01505	Partial glossectomy.	С	В
01507	Local excision of lesion of tongue.	Α	Α
Palate, uv	rula and salivary glands		
01509	Wide excision of lesion of palate.	В	В
01511	Radical resection of palate (including skin graft).	С	С
01513	Excision of ranula.	Α	В
01515	Excision of sublingual salivary gland.	В	С
01517	Excision of submandibular salivary gland.	С	С
01519	Excision of submandibular salivary gland with suprahyoid dissection	С	C
01521	Excision of submandibular salivary gland: With radical neck dissection.	D	C
01523	Local resection of parotid tumour.	В	В
01525	Partial parotidectomy.	C	C
01527	Total parotidectomy.	C	C
01529	Extracapsular Parotidectomy	D	C
01531	Drainage of parotid abscess.	A B	A B
01533	Closure of salivary fistula.		В
01535	Dilatation of salivary duct.	A	8
01537	Operative removal of salivary calculus.	Â	В
01539	Meatotomy; Salivary duct.	В	В
01541 01543	Branchial cyst and/or fistula: Excision. Excision of cystic hygroma	В	В
01544	Ludwig's Angina: Drainage	Ā	В
Oesophag		,,	•
		٨	
01545	Oesophagoscopy with rigid instrument: First and subsequent	A A	В
01547	Oesophageal acid perfusion test	В	B
01549	Oesophagoscopy with dilatation of stricture. With removal of foreign body.	В	В
01550 01551		В	В
U1551	With insertion of indwelling oesophageal tube.	J	J

Oesophag	us	Proc Gro	Ana Grp
01552	Injection of oesophageal varices (endoscopy inclusive)	В	В
01553	Subsequent injection of oesophageal varices (endoscopy inclusive).	В	В
01554	Per-oral small bowel biopsy.	Α	В
01555	Repair of tracheal oesophageal fistula and oesophageal atresia.	D	C
01557	Oesophageal dilatation.	Α	В
Oesophag	ectomy		
01559	Two stage.	D	С
01560	Three stage.	D	С
01561	Thoraco-abdominal oesophagogastrectomy.	D	С
	nia and diaphragmatic hernia repair		
01563	With anti-reflux procedure.	D	С
01565	With Collis Nissen oesophageal lengthening procedure	D	Č
01566	Private fee: Gastroplasty.	D	Č
01567	Bochdalek hemia repair in newborn.	C	Č
01568	Hiatus hernia and diaphragmatic repair: Revision after previous repair.	Ð	Ċ
01569	Heller's operation.	Č	Č
01575	Insertion of indwelling oesophageal tube - laparotomy	В	В
01578	Oesophageal motility (2 channel + pneumograph)	В	Č
01579	Oesophageal substitution (without oesophagectomy) using colon, small bowel or stomach	Ď.	Č
01573	Oesophageal motility (3 Channel + pneumograph + pH pull-through)	В	Č
01581	Removal of benign oesophageal tumours.	Ď	Ċ
01582	Oesophageal motility (3 channel + pneumograph - ECG + provocative tests for oesophageal spasm vs. myocardial ischaemia)	C	Ċ
01583	Excision of intrathoracic oesophageal diverticulum.	Ċ	С
01584	24 Hour oesophageal pH studies: Hire fee (Item 0201 applicable for pro-rata of probe: 50 examinations per pH probe)	A	
01585	24 Hour oesophageal pH studies: Interpretation	Α	
Stomach	2. Hour occoping con primary in the production		
01587	Upper gastro-intestinal fibre-optic endoscopy - Own equipment	В	. B
01588	Plus polypectomy	č	В
01589	Endoscopic control of gatrointestinal haemorrhage from upper gastrointestinal tact, intestines or large bowel by injection of	В	Ā
01303	vasoconstrictors and/or schleroses (endoscopic haemostasis) to be added to gastroscopy (item 1587) or colonoscopy (item 1653): Add		
01591	Upper gastro-intestinal endoscopy with removal of foreign bodies (stomach)	В	- B
01593	Augmented histamine test: Gastric intubation with x-ray screening.	Α	
01597	Gastrostomy or Gastrotomy	В	B
01599	Pyloromyotomy (Rammstedt).	В	₿.
01601	Local excision of ulcer or benign neoplasm	В	8
Vagotomy			
01603	Abdominal.	С	В
01604	Thoracic.	C	C
01605	Truncal or selective with drainage procedures.	. С	В
01607	Vagotomy and antrectomy	Ð	8
01609	Highly selective vagotomy.	С	В
01611	Pyloroplasty.	В	В
01613	Gastroenterostomy	В	В
01615	Suture of perforated gastric or duodenal ulcer or wound or injury	C	B
01617	Partial gastrectomy.	D	C
01619	Total gastrectomy	D	C
01621	Revision of gastrectomy or gastro-enterostomy.	D	C
01625	Gastro-oesophageal operation for portal hypertension (Tanner)	D	C

Duodenun		Proc Grp	Ana Grp
Duodenun	1		
01626	Endoscopic examination of the small bowel beyond the duodenojejunal flexure with biopsy with or without polypectomy with or without arrest of haemorrhage (enteroscopy)	В	Α
01627	Duodenal intubation (under X-ray screening)	Α	
01629	Duodenal intubation with biliary drainage after gall bladder stimulation	Α	
01631	Duodenal intubation: Under three years	Α	
intestines	•		
01632	H2 breath test (intestines)	Α	
01633	Complete test using lactose or lactulose.	Α	
01634	Enterotomy or Enterostomy.	В	В
01635	Intestinal obstruction of the newborn.	С	С
01637	Operation for relief of intestinal obstruction	С	С
01639	Resection of small bowel with enterostomy or anastomosis	С	С
01641	Entero-enterostomy or entero-colostomy for bypass	В	С
01645	Suture of intestine (small or large): Perforated ulcer, wound or injury	В	В
01647	Closure of intestinal fistula	С	В
01649	Excision of Meckel's diverticulum	В	В
01651	Excision of lesion of mesentery.	В	В
01652	Laparotomy for mesenteric thrombosis	D	С
Total fibre	-optic colonoscopy		
01653	With own equipment (including biopsy)	В	В
01654	Fibre-optic colonoscopy with removal of polyps: Own equipment.	С	В
01656	Left sided fibre-optic colonoscopy.	В	В
01657	Right or left hemicolectomy or segmental colectomy.	Ð	С
01658	Reconstruction of colon after Hartman's procedure	С	В
01661	Colotomy: Including removal of tumour or foreign body.	В	В
01663	Total colectomy.	D	С
01665	Colostomy or ileostomy isolated procedure.	В	В
01666	Continent ileostomy pouch (all types).	D	C
01667	Colostomy Closure	С	В
01668	Revision of ileostomy pouch	D	C
01669	Total proctocolectomy and ileostomy.	D	С
01670	Proctocolectomy, ileostomy and ileostomy pouch	D	С
01671	Colomyotomy (Reilly operation)	С	В -
Appendix			
01673	Drainage of appendix abscess	С	В
01675	Appendicectomy.	В	В
Rectum a	nd anus		
01676	Fibre-optic sigmoidoscopy	В	Α
01677	Sigmoidoscopy: First and subsequent, with or without biopsy.	Α	Α
01678	Fibre-optic sigmoidoscopy, plus polypectomy.	В	Α
01679	Sigmoidoscopy with removal of polyps, first and subsequent	Α	Α
	ppy with removal of polyps		_
01681	First time.	Ą	A
01683	Subsequent times.	Α	A
01685	Endoscopic fulguration of turnour.	A	В
01687	Anterior resection of rectum performed for carcinoma of rectum including excision of any part of proximal colon necessary	D	C
01688	Total mesarectal excision with colo-anal anastomosis and defunctioning enterostomy or colostomy	D	В
01689	Perineal resection of rectum	В	С

	perineal resection of rectum	Proc Grp	Ana Grp
Abdomino	perineal resection of rectum		
01691	Abdominal surgeon.	D	С
01692	Perineal surgeon.	В	
01693	Local excision of rectal tumour (posterior approach)	С	В
01695	Combined abdomino-anal pull-through procedure for Hirschsprung's disease, rectal agenesis or turnour.	D	C
Repair of p	rolapsed rectum: abdominal		
01697	Roscoe Graham Moskovitz	D	C
01699	ivalon sponge.	C	C
01701	Perineal.	С	C
01703	Thierisch suture.	Α	В
01705	Incision and drainage of peri-anal abscess.	Α	Α
01707	Drainage of submucous abscess.	A	A.
01709	Drainage of ischio-rectal abscess.	8	A
01711	Excision of pelvi-rectal fistula	С	8
01713	Excision of fistula-in-ano	В	A
01715	Operation for fissure-in-ano	Α	Α
01719	Rubber band ligation of haemorrhoids: per haemorrhoid	Α	Α
01721	Sclerosing injection for haemorroids: per injection	A	
01723	Haemorrhoidectomy.	В	A
01725	Drainage of external thrombosed pile.	Α	Α
01727	Multiple procedures (haemorrhoids, fissure, etc.).	В	А
01729	Excision of anal skin tags	Α	Α
01731	Operation for low imperforate anus.	• в	C
01733	Anoplasty: Y-V-plasty.	Α	C
01735	Anal sphincteroplasty for incontinence.	В	C
01737	Dilation of ano-rectal stricture.	Α	. A
01739	Closure of recto-vesical fistula	C	10
01741	Closure of recto-urethral fistula	С	C
01742	Bio-feedback training for faecal incontinence during anorectal manometry performed by doctor	Α	
_iver			
01743	Needle biopsy of liver.	Α	Α
01745	Biopsy of liver by laparotomy.	. В	В
01747	Drainage of liver abscess or cyst.	В	В
Hemi-hepa	-		
01749	Right.	Ð	Ċ
	Left.	D	C
	Partial or segmental hepatectomy.	D	C
	Liver transplant.	D	C
01756	Harvesting donor hepatectomy.	С	В
01757	Suture of liver wound or injury.	С	₄C
Biliary trac	• •		
		B	В
	Cholecystostomy.	Č	Ċ
	Cholecystectomy.	č	Č
	Cholecystectomy and operative cholangiogram.	D	Č
	With exploration of common bile duct.	D	Ç
	Exploration of common bile duct: Secondary operation	D	č
	Reconstruction of common bile duct.	C	В
01769	Cholecysto-enterostomy or gastrostomy.	•	U

		Proc Grp	
Biliary tract			Ana Grp
01770	Endoscopic placement of biliduodenal endoprosthesis (125,00 units for sphincterectomy + 25,00 units for insertion of endoprosthesis)	С	С
01772	Endoscopic placement of a nasobiliary stent.	В	С
01773	Transduodenal sphincteroplasty.	С	C
01774	Balloon diletation of common bile duct strictures.	B	С
01775	Excision choledochal cyst with reconstruction.	D	С
01777	Porto-enterostomy for biliary atresia.	D	C
Pancreas			_
01778	Pancreas: ERCP: Endoscopy + catheterisation of pancreas duct or choledochus.	В	C
01779	Endoscopic exploration of the common vile duct performed following endoscopic retrograde choangiography to be added to ERCP (item 1778): Add	В	A
01780	Gastric and duodenal intubation.	A	
01781	Procedure (excluding laboratory tests)	A	•
01782	Endoscopic sphincterotomy.	В	C
01783	Drainage of pancreatic abscess	C	В
01785	Internal drainage of pancreatic cyst.	C	В
01787	Operative pancreatogram; Add.	A	^
01789	Pancreatico-duodenectomy	D	C
01791	Local, partial or subtotal pancreatectomy.	C	C
01793	Distal pancreatectomy with internal drainage.	D	C
01795	Triple anastomosis for carcinoma of pancreas.	С	C
Pneumo-	peritoneum		
01797	First.	Α	В
01799	Repeat.	Α	В
01800	Peritoneal lavage.	Α	
01801	Diagnostic paracentesis: Abdomen.	Α	
01803	Therapeutic paracentesis: Abdomen.	Α	_
01807	Add to open procedure where procedure was performed through a laparoscope (for anaesthetic refer to modifier 0027).	Α	В
01809	Laparotomy.	C	В
01810	Radical removal of retro-peritoneal malignant tumours: including sacro-coccygeal and pre-sacral.	D	C
01811	Suture of burst abdomen	В	В
01812	Laparotomy for control of surgical haemorrhage.	В	C
01813	Drainage of subphrenic abscess.	С	В
Drainage	of other intraperitoneal abscess (excluding appendix abscess)		
01815	Per abdomen.	С	В
01817	Transrectal drainage of pelvic abscess.	В	Α
	or femoral hernia :		_
01819	Adult.	В	В
01821	Child, under 14 years.	В	В
01823	Inguinal hemia: Infant under one year.	В	В
01825	Recurrent inguinal or femoral hemia.	C	В
01827	Strangulated hernia requiring resection of bowel.	C	C
01829	Epigastric hemia.	Α	В
Umbilical	hernia	_	
01831	Adult.	B	8
01833	Child under 14 years.	A	В
01835	Incisional hemia.	C	B C
01837	Repair of omphalocele in new-born (one or more procedures).	D	C

Kidney		Proc Grp	Ana Grp
Kidney			
01839	Renal biopsy, per kidney, open.	В	В
01841	Renal biopsy (needle).	Α	Α
Nephrecto	omy:		
01853	Primary nephrectomy.	С	C
01855	Secondary nephrectomy.	D	C
01857	Radical nephrectomy with regional lymphadenectomy for tumour.	D	¢
01859	Partial	D	C:
01861	Symphysiotomy for horse-shoe kidney.	D	E
01863	Nephro-ureterectomy.	D	C
01865	Nephrotomy with drainage nephrostomy.	C	B
01869	Nephrolithotomy.	C	E
01870	Nephrolithotomy: Multiple calculi: repeat open operation + 25%	D D	В
01871 01873	Staghorn stone - surgical. Suture renal laceration (renorraphy).	C	8
01875	Percutaneous aspiration cyst: Nephrostomy, pyelostomy	A	A
01877	Operation for renal cyst: Marsupialisation or excision	Ĉ	B
01879	Closure renal fistula.	č	B
01881	Pyeloplasty.	Ċ	C
01883	Pyelostomy.	. C	В
01885	Pyelolithotomy	С	C
01887	Complicated pyelolithotomy (e.g. solitary, ectopic, horse-shoe kidney or secondary operation).	С	C
01889	Nephrectomy for Allograft: Living or dead	С	C
01891	Perinephric abscess or renal abscess: Drainage.	В	13
01893	Aberrant renal vessels: Repositioning with pyeloplasty	C	Ç
01894	Auto transplantation of kidney.	Đ	C
01895	Allo transplantation of kidney.	D	C
Ureter			
01897	Ureterorrhaphy: Suture of ureter	C	В
01898	Lumbar approach.	C	В
01899	Ureteroplasty.	С	В
01901	Ureterolysis.	B	B B
01902 01903	Lumbar approach.	В	8
01905	Ureterectomy only. Ureterolithotomy.	В	В
	s ureterostomy:		
	•	В	В
01907 01909	Unilateral. Bilateral	C.	В
		Ŭ	
	sterostomy:		•
01911	Unilateral.	B C	C
01913	Bilateral.	• В	C
01915 01917	Uretero-ureterostomy. Transuretero-ureterostomy.	Č	Č
01917	Closure of ureteric fistula.	Č	Č
01921	Immediate deligation of ureter.	Č	В
01923	Ureterolysis for retrocaval ureter with anastomosis.	č	В
01925	Uretero-pyelostomy.	Č	В
	o-cystostomy:		
01927	Unilateral.	С	С
31061		•	

Uretero-ne	eo-cystostomy :	Proc Grp	Ana Grp
01929	Bilateral.	D	С
01929		C	C
01933	Uretero-sigmoidostomy with rectal bladder and colostomy	Č	Č
01935	Uretero-ileal conduit.	C	Č
		•	•
	ent of ureter by bowel segment:	_	_
01937	Unilateral	D	C
01939	Bilateral	D	С
Ureterosto	omy-in-situ:		
01941	Unilateral	В	В
01943	Bilateral	С	В
Bladder			
01945	Instillation of radio-opaque material for cystography or urethrocystography.	Α	Α
01947	Instillation of anti-carcinogenic agent including retention time, but not cost of material or hydrodilatation of bladder	Α	Α
01949	Cystoscopy: Hospital equipment.	Α	Α
01951	And retrograde pyelography or retrograde ureteral catheterisation: Unilateral or bilateral	Α	В
01952	J J Stent catheter.	Α	В
01953	With hydrodilatation of the bladder for interstitial cystitis	Α	В
01954	Urethroscopy.	Α	В
01955	And bilateral ureteric catheterisation with differential function studies requiring additional attention time.	В	В
01957	With dilatation of the ureter or ureters.	Α	В
01959	With manipulation of ureteral calculus.	Α	В
01961	With removal of foreign body or calculus from urethra or bladder .	Α	B
01963	With fulguration or treatment of minor lesions, with or without biopsy.	Α	8
01964	And control of haemorrhage and blood clot evacuation	Α	В
01965	And catheterisation of the ejaculatory duct.	Α	В
01967	With ureteric meatotomy: Unilateral or bilateral	Α	В
01969	And cold biopsy.	Α	В
01971	With cryosurgery for bladder or prostatic disease	В	В
01973	With incision fulguration, or resection of bladdemeck and/or posterior urethra for congenital valves or obstructive hypertrophic	В	В
01070	bladdemeck in a child		_
01975	Ultraviolet cystoscopy for bladder tumour.	Α	8
01976	Optic urethrotomy.	В	Α
01977	Transuretheral resection of ejaculatory duct.	Α	В
Internal u	rethrotomy:		
01979	Female.	Α	Α
01981	Male.	Α	Α
01983	Transuretheral resection of bladder turnour.	В	С
01984	Transuretheral resection of bladder turnours: Large multiple turnours.	В	С
	heral resection of bladderneck :		
		В	С
01985	Female or child.	В	C
01986 01987	Male. Litholapaxy.	В	Č
01989	Cystometrogram.	Α	С
01991	Flowmetric bladder, studies with videocystograph	Α	С
01992	Without videocystograph.	Α	С
01993	Voiding cysto-urethrogram.	Α	С
01994	Rigiscan examination.	В	
01995	Percutaneous aspiration of bladder.	Α	Α
01996	Bladder catheterisation - male (not at operation)	Α	Α
•	,		

Transuret	heral resection of bladderneck :	Proc Grp	Ana Grp
01997	Bladder catheterisation - female (not at operation)	Α	
01999	Percutaneous cystostomy.	Α	A
Total cyst	ectomy:		•
02001	After previous urinary diversion.	D	C
02003	With conduit construction and ureteric anastomosis	D	C
02005	Cystectomy with substitute bowel bladder construction with anastomosis to urethra or trigone	D	C
02006	Cystectomy with continent urinary diversion (e.g. Kocks Pouch).	D	C
02007	Partial cystectomy.	С	C
02008	Continent urinary diversion without cystectomy (e.g. Kocks Pouch).	D	C
02009	Radical total cystectomy with block dissection, ileal conduit and transplantation of ureters.	D	C
02010	Reversion of temporary conduit.	D	C
02011 02012	Partial cystectomy with uretero-neo-cystostomy	C D	C
02012	Reversion of conduit with major urinary tract reconstruction Diverticulectomy (independent procedure): Multiple or single.	В	В
02015	Suprapubic cystostomy.	В	8
02016	Abdomino-neo-urethrostomy.	Č	13
02017	Open loop fulguration or excision of bladder turnour	В	В
02019	Operation for vesico-vaginal or urethra- vaginal fistula	Č	Č
02020	Repair of vesico vaginal fistula: Abdominal approach.	С	C
02021	Vesico-plication (Hamilton Stewart).	В	С
02023	Vesico-urethrapexy for correction or urinary incontinence: Abdominal approach.	С	C
02025	Vesico-urethrapexy with rectus sling.	С	C
Open ope	ration for ureterocele:		
02027	Unilateral.	В	C
02029	Bilateral,	С	C
Reconstru	ction of ectopic bladder exclusive of orthopaedic operation (if required) :		
02031	Initial .	С	C
02033	Subsequent.	Ä	Ĉ
02035	Cutaneous vesicostomy.	В	С
02037	Cystoplasty, cysto-urethraplasty, vesicolysis.	В	C
02039	Operation for ruptured bladder.	В	В
02041	Enterocystoplasty.	С	C
02043	Cysto-lithotomy.	B	В
02045	Excision of patent-urachus or urachal cyst.	В	В
02047	Drainage of perivesical or prevesical abscess	В	Α
	n of clots from bladder:		
02049	Other than post-operative.	Α	Α
02051	Simple bladder lavage: Including catheterisation.	Α	Α
Bladder no	eck plasty ;		
02053	Male.	-8	В
02057	Female.	В	₿
Open biop	sy of urethra:		
02059	Male.	Α	Α
02061	Female.	Α	Α
Dilatation	of urethral stricture: by passage sound:		
02063	Initial (male).	Α	Α
02065	Subsequent (male).	Α	Α
02067	By passage of filiform and follower (male).	A	Α
02069	Dilatation of female urethra	A	Α

Dilatation	of urethral stricture: by passage sound:	Proc Grp	Ana Grp
02071	Urethrorraphy: Suture of urethral wound or injury	В	C
02073	External urethrotomy: Pendulous urethra (anterior).	В	В
•	esty: pendulous urethra	_	_
02075	First stage.	B C	B B
02077 02079	Second stage. Reconstruction of female urethra.	Ċ	В
02079	Reconstruction or repair of male anterior urethra (one stage).	C	В
	ction or repair of prostatic or membranous urethra	_	_
02083	First stage.	С	В
02085	Second stage.	Č	В
02086	If done in one stage.	Ð	В
02087	Urethral diverticulectomy: Male or female	С	В
02088	Peri-urethral teflon injection: Male or female - fee as for cystoscopy (item 1949) plus 42,00 units.	В	_
02089	Marsupialisation of urethral diverticula: Male or female	Α	В
Total uret	prectomy		_
02091	Female.	C	В
02093	Male.	C	В
02095	Drainage of simple localised perineal urinary extravasation .	A B	A B
02097	Drainage of extensive perineal urinary extravasation.	A	A
02099	Fulguration for unethral caruncle or polyp.	A	A
02101 02103	Excision of urethral caruncle. Simple urethral meatotomy.	A	A
	f deep peri-urethral abscess		
		Α	Α
02105 02107	Female. Mate.	A	A
02107	Badenoch pull-through for intractable stricture or incontinence.	С	В
02111	External sphincterotomy.	В	В
02113	Drainage of Skenegland abscess or cyst.	A	A
02115	Operation for correction of male urinary incontinence with or without introduction of prostheses (excluding cost of prostheses)	C	C
02116	Urethral mealoplasty.	A A	B A
02117	Closure of urethrostomy or urethro-cutaneous fistula (independent procedure).	Ĉ	Ĉ
02121	Closure of urethrovaginal fistula: Including diversionary procedures.		•
Penis		Α	Α
02123	Biopsy of penis (independent procedure).	^	^
	on of condylomata : chemo- or cryotherapy:	Λ	Α
02125	Limited number (see item 2317).	A A	Â
02127	Multiple extensive.		^
Electrode		٨	۸
02129	Limited number.	A	Ā
02131	Multiple extensive.	^	^
Circumcis		Α	Α
02132	Ligation of abnormal venous drainage.	Â	Â
02133 02137	Clamp procedure. Surgical excision other than by clamp or dorsal slit, any age.	Ä	Â
02137	Dorsal slit of prepuce (independent procedure).	A	A
	eration on penis		
02141	Plastic operation for insertion of prostheses.	В	С
02141	For straightening of chordee e.g. hypospadias with or without mobilisation of urethra.	В	С

Plastic op	eration on penis	Proc Grp	Ana Gro
02145	For straightening of chordee with transplantation of prepuce	В	C
02147	For injury: Including fracture of penis and skingraft if required.	C	C
02149	For epispadias distal to the external sphincter	С	C
02153	Plastic operation for epispadias with incontinence.	С	C
02154	Induction of artificial erection	Α	A
Hypospac	lias		
02155	Urethral reconstruction.	C	C
02157	Subsequent procedures for repair of urethra: Total	В	В
02159	Urethraplasty: Complete, one stage for hypospadias	Q	C
Total amp	outation of penis		
02161	Without gland dissection.	С	B
02163	With gland dissection.	D	C
Partial an	putation of penis		
02165	With gland-dissection.	С	.c
02167	Without gland-dissection.	В	В
02169	Injection procedure for Peyronies disease	Α	Α
Priapism	operation		
02171	Irrigation of corpora cavernosa for priapism.	Α	A
02173	Shunt procedure: Any type	С	С
02174	Stab shunt.	Α	В
Testis and	d epididymis		
02175	Testis biopsy, needle (independent procedure).	Α	Α
Testis bio	psy, incisional: independent procedure		
02177	Unilateral.	Α	Α
02179	Bilateral.	Α	Α
02181	Biopsy of epididymis, needle.	Α	Α
02183	Puncture aspiration hydrocoele with or without injection of medication	Α	Α
02185	Operation for maldescended testicle: Including hemiotomy	В	В
02187	Operation for torsion appendix testis.	A	В
02189	Operation for torsion testis with fixation of contralateral testis	В	В
	omy (total or subcapsular):		
02191	Unilateral.	A	В
02193 02195	Bilateral. Redical engration for mationant testics Evolution aland disposition	В	В
02193	Radical operation for malignant testis: Excluding gland dissection. Operation for hydrocoele or spermatocoele.	B A	B B
02199	Varicocelectomy.	Â	В
02201	Abdominal ligation of spermatic vein for varicoccele	A.	В
Epididyme		•	
02203	Unitateral.	В.	В
02205	Bilateral.	В	В
02207	Vasectorny: Unilateral or bilateral (no extra fee to be charged if done in combination with prostatectorny	Ä	Ā
02209	Vasotomy: Unliateral or bilateral.	Α	Α
Vasogram	, seminal vesiculogram:		
02210	Unilateral	· A	В
02211	Bilateral.	Α	В
02212	Insertion of testicular prosthesis: Independent procedure (exclusive of cost of material).	Α	В
02213	Suture or repair of testicular injury.	A	В
02215	Incision and drainage of testis or epididymis e.g. abscess or haematoma.	В	В

Vasogram	, seminal vesiculogram:	Proc Grp	Ana Grp
02217	Excision of local tesion of testis or epididymis.	Α	В
Vaso-vaso			
02219	Unilateral.	В	Α
02221	Bilateral.	В	Α
Epididyme	p-vasostomy:		
02223	Unilateral.	В	Α
02225	Bilateral.	В	Α
02227	Incision and drainage of scrotal wall abscess.	Α	Α
02229	Excision of Mullerian duct cyst.	C	В
02231	Excision of lesion of spermatic cord.	В	A
02233	Seminal Vesiculectomy.	С	В
Prostate		_	
02235	Biopsy prostate: Needle or punch, single or multiple, any approach.	A	A
02237	Biopsy, prostate, incisional, any approach.	В	B B
02239	Transurethral drainage of prostatic abscess.	A B	В
02241	Perineal drainage of prostatic abscess.	В	В
02243 02245	Trans-urethral cryo-surgical removal of prostate. Trans-urethral resection of prostate.	Č	Č
02245	Trans-urethral resection of prostatic tissue 90 days post-operative or longer.	Ä	В
02249	Trans-urethral resection of post-operative bladder neck contracture.	В	В
	tomy: perineal:		
02251	Sub-total.	С	С
02253	Radical.	D	С
02254	Pelvic lymphadenectomy.	С	C
02255	Supra-pelvic, transvesical.	С	С
Retropubl	c:		
02257	Sub-total.	С	С
02259	Radical.	D	С
02260	Prostate brachytherapy	С	В
Vulva and	introitus		
02271	Removal of tag or polyp.	A	A
02272	Removal of small superficial benign lesions.	A	A
02273	Biopsy with suture in theatre (excluding after-care).	A B	A A
02274	Laser therapy of vulva and/or vagina (colposcopically directed)	В	B
02275	Reduction labial hypertrophy. Removal of extensive benign vulva turnour.	В	8
02277 Secondor	y perineal repair	_	_
		Α	В.
02279 02280	Repair second degree tear Repair third degree tear.	В	В
02281	Excision of inclusion cyst	Α	8
02283	Hymenectomy.	Α	В
02285	Drainage haematocolpos.	A	A
02287	Clitoris repair for injury: Including skin graft if required	В	В
02288	Clitoral reduction	C	В
02289	Denervation or alcohol infiltration vulva (Woodruff)	A A	A B
02291 02293	Vulva: Undercutting skin (ball). Vulva and introltus: Drainage of abscess.	Ä	A
02293	אַנוינט מווט וווט וווט אומט ביז מט מווט וווט וווט וווט וווט מט מט מט מט מט מט מט מט		- ·

		Drae Cro	A== C==
Bartholin		Proc Grp	Ana Grp
Bartholin	_		A
02295	Bartholin abscess marsupialisation.	A A	A A
02297	Bartholin gland excision.	Ď	В
02299	Bartholin radical excision for malignant lesion.	U	i.
•	for enlarging introltus		_
02301	Fenton plasty	A	В
02303	Bilateral Z-plasty.	В	В
Vuivector	ny		
02305	Partial vulvectomy	С	В
02307	Vulvectorny.	C	В
02309	Radical vulvectomy with bilateral lymphadenectomy	D	C
02311	Radical vulvectomy with bilateral lymphadenectomy, plus deep lymph gland dissection.	D	С
Vaginal p	rocedures and operations		
02312	Artificial insemination.	Α	
02313	Examination under anaesthetic when no other procedures are performed.	A	Α
02314	Intra uterine insemination.	A	
02315	Simms Huhner test plus wet smear.	Α	
Destruction	on of condylomata by chemo-, cryo- or electrotherapy, or harmonic scalpel:		
02316	First lesion.	Α	Α
02317	Limited repeat.	Α	' A
02318	Widespread.	Α	Α
02319	Excision of cysts or tumours.	A	A
02321	Drainage of vaginal abscess	A	A
02322	Pudendal nerve block.	A	•
02323	Reconstruction of vagina after atresia.	В	C
	lon of artificial vagina:	_	
02325	Construction of artificial vagina: Labial fusion.	C	C
02327	Construction of artificial vagina: Macindoe type	C	C
02329 02331	Construction of vagina: Bowel pull-through operation: Two surgeons: Each. Vaginal septum removal	C B	C B
Colpotom	-	Ь	ь
			_
02339	Colpotomy: Diagnostic (excluding after-care).	A	A
02341	Colpotomy: Therapeutic, with or without sterilisation	В.	В
	sterectomy		
02343	Vaginal hysterectomy. Without repair.	C	C
02345	Vaginal hysterectomy. With repair.	.D	C
02357	Vaginal hysterectomy and repair with unilateral or bilateral salpingo-oopherectomy.	D	C
02361 02363	Vaginal hysterectomy and repair for total prolapse Fothergill or Manchester repair operation	C	C C
02365	Repair of recurrent enterocele or vault prolapse (except at the time of hysterectomy).	c	C
02366	Posterior repair alone.	В	8
02367	Other operations for prolapse: Anterior repair - with or without posterior repair.	Č	В
02368	Uterovesical fistula.	√C	Č
02369	Repair of Vesico- or urethro-vaginal fistula.	C	Ċ
02370	Repair of V.V.F Obstetric or radiation.	С	С
02371	Closure of uretero-vaginal fistula.	C	С
02372	Closure of uretero-vaginal fistula: Obstetric or radiation	·C	C
02373	Closure of recto-vaginal fistula	В	C

C3374 Closure of recto-vaginal fistula: Obstetric or radiation C C C C C C C C C	Vaginal hy	esterectomy	Proc Grp	Ana Grp
02377 Colpocialeiss B B Colorador		•		
Care		•		
1		·		
C2381 Vaginacionary C2 C2 C2 C2 C2 C2 C2 C		·		
C2383 Synchronous combined hystercoclpectomy: (one or two surgeons - total fee).				
Cervit				
Cervix Carvix Canal reconstruction. A 023991 Carvix Canal reconstruction. C B 02392 Cyp- or electro-cauterisation, or Lietz of carvix (excluding cost of disposable loop electrode): In consulting room A B 02398 Laser or harmonic scalpel treatment of the carvix B A B 02399 Diabition of corvix for stenosis and insertion prosthesis and Budge sulture. B A A 02399 Plunch biopsy (excluding after-care). A A A A 02400 Blopsy during pregnancy (excluding after-care). A A A A 02400 Blopsy during pregnancy (excluding after-care). A				
02399 Paracervical nerve block. A C B C B C C B C C C C C C C C C C		Yayına laccıasıdı di Badına, Nepas.		
Cevitic Canal reconstruction. C3292 Cryo- or elector-cauterisation, or Lletz of cervix (excluding cost of disposable loop electrode): In consulting room A C2395 Cryo- or elector-cauterisation, or Lletz of cervix (excluding cost of disposable loop electrode): Under anaesthetic A B C2396 Laser or harmonic scalped freatment of the cervix C2397 Dilation of cervix for stenois and insertion prosthesis and Budge suture. Biopsy C2399 Punch biopsy (excluding after-care). C2400 Biopsy during pregnancy (excluding after-care). C2401 Wedge biopsy: Cervix (excluding after-care). C2402 Wedge biopsy: Cervix (excluding after-care). C2403 Wedge biopsy: Cervix (excluding after-care). C2404 Biopsy: Wedge during pregnancy: Cervix (excluding after-care). C2406 Cervix encirclege: Excluding after-care). C2407 Amputation: Cervix. B B B C2407 Cervix encirclege: McDonald stiftch. C2410 Cervix encircleage: Lash. C2411 Cervix encirclage: Lash. C2412 Cervix encirclage: Exsh. C2415 Cervix encirclage: Lash. C2416 Cervix encirclage: Lash. C2417 Emmet repair of tears. C2418 Sturmdorff repair of tears. C2419 Extripation of cervical sturmy. C2420 Stirpation of cervical sturmy. C2421 Stirpation of cervical sturmy. C2422 Extripation of cervical sturmy. C2423 Extripation of cervical sturmy. C2424 Extripation of cervical sturmy. C2425 Extripation of cervical sturmy. Adominal. C2426 Cervix encirclege: Captys (excluding after-care). C2427 Removal of cervical sturmy. Adominal. C2428 Extripation of cervical sturmy. Adominal. C2429 Colposcopy (excluding after-care). C2420 Extripation of cervical sturmy. C2421 Extripation of cervical sturmy. C2422 Extripation of cervical sturmy. C2423 Extripation of cervical sturmy. C2423 Extripation of cervical sturmy. C2424 Extripation of cervical sturmy. C2425 Extripation of cervical sturmy. C2426 Colposcopy (excluding after-care). C2436 Hysteroscopy and DAC (excluding after-care). C2437 Hysteroscopy and DAC (excluding after-care). C2438 Hysteroscopy and DAC (excluding after-care). C2449 Hysteroscopy and DAI promocord		Damana inglusasa blask	Δ	
Cozya Cryo- or electric-cauterisation, or Lletz of cervix (excluding cost of disposable loop electrode): Under anaesthetic A B A B Cozya Cryo- or electric-cauterisation, or Lletz of cervix (excluding cost of disposable loop electrode): Under anaesthetic A B A B Cozya Dialeton of cervix for stenosis and insertion prosthesis and Budge suture. Biopsy Biopsy Ucan Biopsy (excluding after-care). A A A A A A A A A A A A A A A A A A A				R
C2395 Cyp. or electric-cauterisation, or Lietz of cervix (excluding cost of disposable loop electrode): Under anaesthetic A B C2396 Laser or harmonic scalpel freatment of the cervix A B B A C2397 Dilation of cervix for stenosis and insertion prosthesis and Budge suture. B B A A B B B B B B				
C2398 Laser or harmonic scalpet treatment of the cervix A B C2397 Dilation of cervix for stenosh and insertion prosthesis and Budge suture. Replace Support S				R
Dilation of cervix for stenosis and insertion prosthesis and Budge suture. 1		·		
Biopsy		•		
02399		Dilateri of celar for stellosis and insertion prostrices and budge salare.		_
12/200 Bicpsy during pregnancy (excluding after-care).			•	•
12-104 13-1059; Wedge during pregnancy; Cervix (excluding after-care)				
C2407 Composition Composit			_	
			_	
		· · ·		
02419 Cervix encirclages: Shirodar suture. A B 02413 Cervix encirclages: Eshinodar suture. A B 02415 Cervix encirclages: Removal items 2409 and 2411 with utanaesthetic. A A 02416 Cervix: Removal items 2409 and 2411 with anaesthetic in theatre. A B Repair of tears A B 02417 Emmet repair of tears. A B 02418 Sturndorff repair of tears. A B Extirpation or cervical stump B C 02421 Extirpation of cervical stump: Abdominal. B C 02422 Removal of cervical polyps (excluding after-care). A A 02423 Removal of cervical polyps (excluding after-care). A A 02429 Colposcopy (excluding after-care). A A 02431 Embryo transfer. A B 02432 Embryo transfer. A B 02433 Embryo transfer. A B 02434 Endometrial biopsy (excluding after-care). A A 02435 Hysteroscopy excluding after-care). A B 02436 Hysteroscopy and excluding after-care). A B 02437 Hysteroscopy and fexcluding after-care). A B 02438 Hysteroscopy and excluding after-care). A B 02439 Hysteroscopy and removal of uterin		·	_	
02413 Cervix encirclage: Lash. A B 02415 Cervix encirclage: Removal items 2409 and 2411 with unaesthetic. A A 02416 Cervix: Removal items 2409 and 2411 with anaesthetic in theatre. A A Repair of tears. A B 02417 Emmet repair of tears. A B 02418 Sturmdorff repair of tears. A B Extirpation of cervical stump: Vaginal. B C 02421 Extirpation of cervical stump: Abdominal. B C 02422 Removal of cervical myomata. B C Colposcopy Colposcopy (excluding after-care). A A O2429 Colposcopy (excluding after-care). A A O2439 Embryo transfer. A A O2430 Embryo transfer. A A O2431 Embryo transfer. A A O2432 Embryo transfer. A A O2433 Embryo transfer. A A O2434 Embryo transfer. A A	02409	·		
02415 Cervix encirclage: Removal items 2409 and 2411 with out anaesthetic. A 02416 Cervix: Removal items 2409 and 2411 with anaesthetic in theatre. A Repair of tears 02417 Emmet repair of tears. A B 02418 Surmdorff repair of tears. A B Extirpation of cervical stump 02421 Extirpation of cervical stump: Vaginal. B C 02423 Extirpation of cervical stump: Abdominal. B C 024245 Removal of cervical polyps (excluding after-care). A A 02427 Removal of cervical myomata. A B Colposcopy 02429 Colposcopy (excluding after-care). A A 02431 Embryo transfer. A B 02432 Embryo transfer. A B 02433 Embryo transfer. A A 02434 Indometrial biopsy (excluding after-care). A A 02435 Hysteroscopy (excluding after-care). A B <td>02411</td> <td></td> <td></td> <td></td>	02411			
		· · · · · · · · · · · · · · · · · · ·		ъ
Repair of tears Co2417 Emmet repair of tears. Co2418 Sturmdorff repair of tears. Co2418 Sturmdorff repair of tears. Extirpation of cervical stump Co2421 Extirpation of cervical stump: Vaginal. Co2423 Extirpation of cervical stump: Adominal. Co2425 Removal of cervical polyps (excluding after-care). Co2427 Removal of cervical myomata. Colposcopy Colposcopy Colposcopy (excluding after-care). Co4249 Colposcopy (excluding after-care). Co4241 Embryo transfer. Co2432 Embryo transfer. Co2434 Embryo transfer. Co2435 Physteroscopy and excluding after-care). Co2436 Hysteroscopy (excluding after-care). Co2437 Hysteroscopy and D&C (excluding after-care). Co2438 Hysteroscopy and mrowal of uterine septum (excluding after-care). Co2439 Hysteroscopy and division of endometrial and endocervical bands (excluding after-care). Co2440 Hysteroscopy and polypectomy (excluding after-care). Co2441 Hysteroscopy and division of endometrial and endocervical bands (excluding after-care). Co2441 Hysteroscopy and myomectomy (excluding after-care). Co2442 Hysteroscopy and myomectomy (excluding after-care). Co2443 Hysteroscopy and myomectomy (excluding after-care). Co2444 Hysteroscopy and myomectomy (excluding after-care). Co2445 Hysteroscopy and myomectomy (excluding after-care). Co2446 Hysteroscopy and myomectomy (excluding after-care). Co2447 Hysteroscopy and myomectomy (excluding after-care). Co2448 Hysteroscopy and myomectomy (excluding after-care). Co2456 Hysteroscopy and myomectomy (excluding after-care). Co2467 Hysteroscopy and myomectomy (excluding after-care). Co2468 Hysteroscopy and myomectomy (excluding after-care). Co2469 Hysteroscopy and myomectomy (excluding after-care). Co2460 Hysteroscopy and myomectomy (excluding after-care).				٨
02417 Emmet repair of tears. A B 02418 Sturmdorff repair of tears. A B Extirpation of cervical stump 02421 Extirpation of cervical stump: Vaginal. B C 02423 Extirpation of cervical stump: Abdominal. B C 02425 Removal of cervical potyps (excluding after-care). A A 02427 Removal of cervical myomata. A A Colposcopy Colposcopy (excluding after-care). A A Uterus 02433 Embryo transfer. A A 02433 Embryo transfer. A A 02433 Embryo transfer. A A 02434 Hysteroscapy (excluding after-care). A A 02435 Hysteroscapy (excluding after-care). A A 02436 Hysteroscopy and D&C (excluding after-care). A B 02437 Hysteroscopy and division of endometrial and endocervical bands (excluding after		·	^	^
Sturmdorff repair of tears. A B	Repair of	tears	_	_
Extirpation of cervical stump 02421 Extirpation of cervical stump: Vaginal. 02423 Extirpation of cervical stump: Abdominal. 02425 Removal of cervical polyps (excluding after-care). 02427 Removal of cervical myomata. Colposcopy 02429 Colposcopy (excluding after-care). 02429 Colposcopy (excluding after-care). 02429 Embryo transfer. 02431 Embryo transfer. 02432 Endometrial biopsy (excluding after-care). A B 02434 Endometrial biopsy (excluding after-care). A A Hysteroscopy 02435 Hysterosalpingogram (excluding after-care). A A 02436 Hysteroscopy and D&C (excluding after-care). A B 02437 Hysteroscopy and D&C (excluding after-care). A B 02438 Hysteroscopy and memoval of uterine septum (excluding after-care). A B 02439 Hysteroscopy and division of endometrial and endocervical bands (excluding after-care). A B 02440 Hysteroscopy and division of endometrial and endocervical bands (excluding after-care). B B 02441 Hysteroscopy and myomectomy (excluding after-care) B B 02441 Hysteroscopy and myomectomy (excluding after-care) B B B 02441 Hysteroscopy and myomectomy (excluding after-care) B B B 02441 Hysteroscopy and myomectomy (excluding after-care) B B B	02417	Emmet repair of tears.		
02421Extirpation of cervical stump: Vaginal.BC02423Extirpation of cervical stump: Abdominal.BC02425Removal of cervical polyps (excluding after-care).AA02427Removal of cervical myomata.ABColposcopy02429Colposcopy (excluding after-care).AAUterus02433Embryo transfer.AB02434Endometrial biopsy (excluding after-care).AAHysteroscopy02435Hysteroscopy (excluding after-care).AA02436Hysteroscopy (excluding after-care).AB02437Hysteroscopy and D&C (excluding after-care).AB02438Hysteroscopy and dremoval of uterine septum (excluding after-care).BB02439Hysteroscopy and division of endometrial and endocervical bands (excluding after-care).AB02440Hysteroscopy and polypectomy (excluding after-care).BB02441Hysteroscopy and myomectomy (excluding after-care).BB02441Hysteroscopy and myomectomy (excluding after-care).BB	02418	Sturmdorff repair of tears.	A	В
Extiration of cervical stump: Abdominal. 02423 Extiration of cervical stump: Abdominal. 02427 Removal of cervical polyps (excluding after-care). 02429 Removal of cervical myomata. Colposcopy 02429 Colposcopy (excluding after-care). 02430 Embryo transfer. 02431 Endometrial biopsy (excluding after-care). A B B R R R R R R R R R R R R R R R R R	Extirpation	n of cervical stump		
Removal of cervical polyps (excluding after-care). Colposcopy Colposcopy Colposcopy (excluding after-care). A A B Colposcopy Colposcopy (excluding after-care). Colposcopy (excluding after-care). Colposcopy (excluding after-care). A A B Colposcopy (excluding after-care). Colposcopy (excluding after-care). Colposcopy (excluding after-care). Colposcopy (excluding after-care). A B Colposcopy Colposcopy (excluding after-care). A B Colposcopy Colposcopy (excluding after-care). A B Colposcopy Colposcop	02421	Extirpation of cervical stump: Vaginal.		
Removal of cervical myomata. Colposcopy O2427 Removal of cervical myomata. Colposcopy O2429 Colposcopy (excluding after-care). A A Cuterus O2433 Embryo transfer. O2434 Endometrial biopsy (excluding after-care). A B Colposcopy Colposcopy Colpos	02423	Extirpation of cervical stump: Abdominal.		
Colposcopy O2429 Colposcopy (excluding after-care). O2433 Embryo transfer. O2434 Endometrial biopsy (excluding after-care). A B Colposcopy Embryo transfer. O2435 Endometrial biopsy (excluding after-care). A A A A A A A B A A B A A B A A B A A B A A B A A B A B A B A B A B A B A B	02425	Removal of cervical polyps (excluding after-care).		
02429 Colposcopy (excluding after-care). A A Uterus 02433 Embryo transfer. A B 02434 Endometrial biopsy (excluding after-care). A A Hysteroscopy 02435 Hysterosalpingogram (excluding after-care). A A 02436 Hysteroscopy (excluding after-care). A B 02437 Hysteroscopy and D&C (excluding after-care). A B 02438 Hysteroscopy and removal of uterine septum (excluding after-care). B B 02439 Hysteroscopy and division of endometrial and endocervical bands (excluding after-care). A B 02440 Hysteroscopy and polypectomy (excluding after-care) B B 02441 Hysteroscopy and myomectomy (excluding after-care) B B	02427	Removal of cervical myomata.	A	В
Uterus O2433 Embryo transfer. A B O2434 Endometrial biopsy (excluding after-care). A A Hysteroscopy O2435 Hysterosalpingogram (excluding after-care). A A O2436 Hysteroscopy (excluding after-care). A B O2437 Hysteroscopy and D&C (excluding after-care). A B O2438 Hysteroscopy and removal of uterine septum (excluding after-care). B B O2439 Hysteroscopy and division of endometrial and endocervical bands (excluding after-care). A B O2430 Hysteroscopy and polypectomy (excluding after-care) O2431 Hysteroscopy and polypectomy (excluding after-care) O2440 Hysteroscopy and myomectomy (excluding after-care) O2441 Hysteroscopy and myomectomy (excluding after-care) B B B	Colposco	ру		
02433 Embryo transfer. A B 02434 Endometrial biopsy (excluding after-care). A A Hysteroscopy 02435 Hysteroscopy (excluding after-care). A A 02436 Hysteroscopy (excluding after-care). A B 02437 Hysteroscopy and D&C (excluding after-care). A B 02438 Hysteroscopy and removal of uterine septum (excluding after-care). B B 02439 Hysteroscopy and division of endometrial and endocervical bands (excluding after-care). A B 02440 Hysteroscopy and polypectomy (excluding after-care) B B 02441 Hysteroscopy and myomectomy (excluding after-care) B B	02429	Colposcopy (excluding after-care).	Α	Α
Carbon by Carbon biopsy (excluding after-care). Hysteroscopy O2435 Hysterosalpingogram (excluding after-care). O2436 Hysteroscopy (excluding after-care). O2437 Hysteroscopy (excluding after-care). O2438 Hysteroscopy and D&C (excluding after-care). O2438 Hysteroscopy and removal of uterine septum (excluding after-care). O2439 Hysteroscopy and division of endometrial and endocervical bands (excluding after-care). O2440 Hysteroscopy and polypectomy (excluding after-care) O2441 Hysteroscopy and myomectomy (excluding after-care) B B B B	Uterus			
Hysteroscopy 02435 Hysterosalpingogram (excluding after-care). 02435 Hysterosalpingogram (excluding after-care). A A A A A A A A A A A A A A A A A A A	02433	Embryo transfer.	Α	В
Hysteroscopy O2435 Hysterosalpingogram (excluding after-care). A A B O2436 Hysteroscopy (excluding after-care). Hysteroscopy and D&C (excluding after-care). A B O2437 Hysteroscopy and D&C (excluding after-care). Hysteroscopy and removal of uterine septum (excluding after-care). B B O2439 Hysteroscopy and division of endometrial and endocervical bands (excluding after-care). Hysteroscopy and polypectomy (excluding after-care) Hysteroscopy and myomectomy (excluding after-care) Hysteroscopy and myomectomy (excluding after-care) Hysteroscopy and myomectomy (excluding after-care) B B B	02434		Α	Α
102435 Hysterosalpingogram (excluding after-care). 102436 Hysteroscopy (excluding after-care). 102437 Hysteroscopy (excluding after-care). 102438 Hysteroscopy and D&C (excluding after-care). 102439 Hysteroscopy and removal of uterine septum (excluding after-care). 102439 Hysteroscopy and division of endometrial and endocervical bands (excluding after-care). 102440 Hysteroscopy and polypectomy (excluding after-care) 102441 Hysteroscopy and myomectomy (excluding after-care) 10245 Hysteroscopy and polypectomy (excluding after-care) 10246 Hysteroscopy and myomectomy (excluding after-care) 10247 Hysteroscopy and myomectomy (excluding after-care) 10248 Hysteroscopy and myomectomy (excluding after-care) 10249 Hysteroscopy and myomectomy (excluding after-care)	Hysterosc			
102436 Hysteroscopy (excluding after-care). 102437 Hysteroscopy and D&C (excluding after-care). 102438 Hysteroscopy and D&C (excluding after-care). 102439 Hysteroscopy and removal of uterine septum (excluding after-care). 102439 Hysteroscopy and division of endometrial and endocervical bands (excluding after-care). 102440 Hysteroscopy and polypectomy (excluding after-care) 102441 Hysteroscopy and myomectomy (excluding after-care) 10245 Hysteroscopy and myomectomy (excluding after-care) 10246 Hysteroscopy and myomectomy (excluding after-care) 10247 Hysteroscopy and myomectomy (excluding after-care) 10248 Hysteroscopy and myomectomy (excluding after-care) 10249 Hysteroscopy and myomectomy (excluding after-care)	•		Α	Α
102437 Hysteroscopy and D&C (excluding after- care). 102438 Hysteroscopy and D&C (excluding after- care). 102439 Hysteroscopy and removal of uterine septum (excluding after-care). 102439 Hysteroscopy and division of endometrial and endocervical bands (excluding after- care). 102440 Hysteroscopy and polypectomy (excluding after-care) 102441 Hysteroscopy and myomectomy (excluding after-care) 10245 B 10246 B 10247 B 10248 B 10249 B				
102438 Hysteroscopy and removal of uterine septum (excluding after-care). 102439 Hysteroscopy and division of endometrial and endocervical bands (excluding after-care). 102440 Hysteroscopy and polypectomy (excluding after-care) 102441 Hysteroscopy and myomectomy (excluding after-care) 10245 B 10246 B 10247 B 10248 B 10249 B 1			Α	8
102439 Hysteroscopy and division of endometrial and endocervical bands (excluding after-care). 102440 Hysteroscopy and polypectomy (excluding after-care) 102441 Hysteroscopy and myomectomy (excluding after-care) 102441 B 102442 B 102443 B 102444 B 102445 B 102446 B 102446 B 102446 B 102447 B 102447 B 102448 B 1			В	В
02440 Hysteroscopy and polypectomy (excluding after-care) B B B Hysteroscopy and myomectomy (excluding after-care) B B		Hysteroscopy and division of endometrial and endocervical bands (excluding after- care).	Α	В
02441 Hysteroscopy and myomectomy (excluding after-care) B B			В	В
			В	В
			Α	Α

Evacuation	on of uterus	Proc Grp	Ana Grp
Evacuation	on of uterus		
02443	D&C: (excluding after-care).	Α	A
02444	Fractional D&C (excluding after-care).	Α	Α
02445	Evacuation of uterus: Incomplete abortion: Before 12 weeks gestation	Α	В
02447	Evacuation of uterus, incomplete abortion: After 12 weeks gestation.	В	В
02448	Termination of pregnancy before 12 weeks.	Α	13
02449	Evacuation: Missed abortion: Before 12 weeks gestation	Α	13
02451	Evacuation: Missed abortion: After 12 weeks gestation	В	B
02452	Termination of pregnancy after 12 weeks - administration of intra/extra amniotic prostaglandin.	Α	В
02453	Evacuation hydatidiform mole.	В	В
02455	Evacuation uterus post-partum.	Α	В
02461	Ventrosuspension.	В	В
02463	Uteroplasty: Strassman.	В	Č
02465	Uteroplasty: Tompkins.	В	Č
02467	Myomectorny.	В	Č
02469	Subtotal hysterectomy with or without unliateral or bilateral salpingo-oopherectomy.	В	В
02471	Total abdominal hysterectomy: With or without unilateral/ bilateral salpingo-cophorectomy - uncomplicated	Ċ	В
02473	Total abdominal hysterectomy plus vaginal cuff with or without unitateral or bilateral salpingo-oophorectomy	č	8
02475	Radical abdominal hysterectomy with bilateral lymphadenectomy (Wertheim).	Ď	Č
02477	Abdominal hysterotomy with or without sterilisation	Č	В
02478	Non-surgical endometrial destruction, any method, not utilising hysteroscopic instrumentation or assistance.	Č	8
02479	Surgical endometrial destruction: Any method, utilising hysteroscopic instrumentation or assistance.	Č	В
Fallopian	· · · · · · · · · · · · · · · · · · ·	· ·	U
02480	Laparoscopy by second gynaecologist during RaFEA procedure (item 2478) or hysteroscopy and endometrial ablation (item	B	
02481	Insufflation Falloplan tubes (excluding after-care).	Ā	Α
02483	Salpingolysis.	В	В
02485	Salpingostomy.	C	Č
02487	Tuboplasty tubal anastamosis or re-implantation.	č	Ċ
02489	Ectopic pregnancy under 12 weeks (salpingectomy)	В	Ċ
02490	Ectopic pregnancy under 12 weeks (salpingostomy)	Č	č
02491	Ectopic pregnancy - after 12 weeks.	Č	Č
02492	Salpingectomy: Uni- or bilateral or sterilisation for accepted medical reasons	В	В
Laparosc			_
02493	Laparoscopy (excluding after-care).	В	В
02496	Plus aspiration of a cyst (excluding after-care).	В	В
02497	Plus sterilisation.	В	В
02499	Plus biopsy (excluding after-care).	В	В.
02500	Plus ablation of endometriosis by laser, harmonic scalpel or cautery	В	В
02501	Plus cauterisation and/or lysis of adhesions.	В	В
02502	Plus aspiration of follicles (IVF) (excluding after-care)	·B	В
02503	Plus overian drilling: add	В	. В
02504	Plus Gamete intra fallopian tube transfer(includes follicle aspiration) (GIFT).	Ċ	В
02505	Plus laparoscopic uterosacral nerve ablation: add	В	В
02506	Transcervical gamete/embryo intra-fallopian tube transfer (TET/TEST)	Ā	
Ovaries		¥ •	
02525	Wedge resection of ovaries, unilateral or bilateral.	В	В
02527	Removal of ovarian tumour or cyst.	В	В
02529	Oophorectomy: Uni- or bilateral	В	В.
02531	Ovarian carcinoma debulking and omentectomy.	. D	C
3227			•

Diagnost	ic procedures	Proc Grp	Ana Grp
02709	Full spinogram including bilateral median and posterior-tibial studies	В	MIO OID
02711	Electro-encephalography - Taking of record	. A	
02712		· A	
Sleep ele	ctro-encephalography	•••	
02713	Lumbar puncture and/or intrathecal injections.	A	
02714	Cistemal puncture and/or intrathecal injections.	Ä	
02716	8 Hour ambulatory EEG monitoring (Holter): Interpretation	A	
06001	Sleep electro-encephalography - infants that fit into a perambulator - taking of record.	A	
06002	Sleep electro-encephalography - infants that fit into a perambulator - interpretation.	Α	
06003	Sleep electro-encephalography - adults and children over infant age - taking of record.	A	
06004	Sleep electro-encephalography - adults and children over infant age - interpretation.	Α	
Electrom	yography.	•	•
02717	First	. В	
02718	Subsequent	В	
02720		A	
02722	Daytime polysomnogram: Interpetation.	A	
02723	Multiple sleep latency test - interpretation.	В	
02724	Overnight continuous positive airways pressure (CPAP) titration	С	
	phy carotis		
02725	Unilateral.	A	В
02726	Bilateral.	A	13
02727 02729	Vertebral arteny: Direct needling.	A	13
	Vertebral catheterisation.	A	B
	halography and posterior fossa tomography		
02731	Injection of air (independent procedure).	A	19
02735 02737	Posterior fossa tomography attendance by clinician	A	•
	Visual field charting on Bjerrum Screen. ar needling without burring	A	
		_	
02739 02741	Tapping only.	A	В
	Plus introduction of air and/or contrast dye for ventriculography.	A	13
Subdural		_	
02743	First sitting.	A .	Ą
02745	Subsequent . ion of burr holes for:	A	A
		_	
02747	Ventriculography.	C	В
02749 02751	Catheterisation for ventriculography and/or drainage	C	B
02751	Biopsy of brain turnor. Subdural haematoma or hygroma.	C C	8 B
02755	Subdural empyema.	C	B
02757	Brain abscess.	C ≆	13
Nerve blo	psy:		
02759	Peripheral.	Α	A
02763	Craniai nerves: Extra-craniai	Ä	Ä
02765	Nerve conduction studies (see item 0733 and 3285)	A	13
Botulinun	n toxin injections		•
06005	For blepharospasm (+ item 0201+ item 0202)	Α	
06006	For hemifacial spasm (+ item 0201 + item 0202)	Ä	
06007	For adductor dysphonia (+ item 0201 + item0202)	A	

Detulinum	Apula in locations	Dee - Can	A O
	toxin injections	Proc Grp	Ana Grp
06008	In extra-ocular muscles (+ item 0201 + item0202)	A	
06009	For spasmodic torticollis and/or cranial dystonia (+ item 0201 + item 0202).	Α	
-	air or suture :	_	_
02767	Suture brachial plexus (see also items 2837 and 2839)	D	С
Suture: la	rge nerve:		
02769	Primary.	В	В
02771	Secondary.	С	В
Digital ner	ve:		
02773	Primary.	В	В
02775	Secondary.	В	В
Nerve gra	ft:		
02777	Simple.	С	С
Fascicula	r:		
02779	First fasciculus.	С	С
02781	Each additional fasciculus.	С	C -
02783	Nerve flap: To include all stages.	С	В
02785	Facio-accessory or facio-hypoglossal anastomosis	В	C
02787	Grafting of facial nerve.	С	С
Trigemina	I ganglion :		
02789	Injection of alcohol.	С	Α
02791	Injection of cortisone.	В	Α
02793	Coagulation through high frequency.	С	Α
Procedure	es for pain relief :		
02799	Intrathecal injections for pain.	Α	Α
02800	Plexus nerve block.	Α	В
02801	Epidural injection for pain. (See modifier 0045 for post-operative pain relief) (refer to modifier 0021 for epidural anaestheric).	Α	
02802	Peripheral nerve block.	A	Α
Alcohol-in	Jection in peripheral nerves for pain:		
02803	Unilateral.	Α	Α
02805	Bilateral.	Α	Α
02809	Peripheral nerve section for pain.	Α	Α
02811	Pudendal neurectomy: Bilateral.	В	Α
02813	Obturator or Stoffels.	В	В
02815	Interdigital.	A	В
02825	Excision: Neuroma: Peripheral.	В	С
	ve procedures :	_	_
02827	Transposition of ulnar nerve.	В	C
Neurolysis			
02829	Minor.	Α	В
02831	Major.	В	В
02833	Digital.	8	В
02835	Scalenotomy.	B	B
02837 02839	Brachial plexus, suture or neurolysis (Item 2767) Total brachial plexus exposure with graft neurolysis and transplantation	D D	Ç
02841	Carpat Tunnel.	В	В
	mpathectomy:	_	~
		·C	В
02843 02845	Unilateral. Bilateral	.C	8
ULU73	energy Mr.	_	~

Cervical sympathectomy: Catalog	BB AAA CC CC CCC CC
	B A A A C C C C C C C C C C C C C C C C
Sympathetic block: other levels:	A A A C C C C C C C C C C C C C C C C C
02849s Unilateral. A 02851 Bilateral A 02852 Diagnostio/Therapeutic nerve block (unassociated with surgery) - either intercostal, or brachial, or peripheral, or stellate A Removal of skull tumour: with or without plastic repair: 02855 Small. C 02857 Major. C 02858 Major. C 02859 Major. C 02861 Small. C 02862 Major. C 02863 Small. C 02864 Small. C 02865 Major. D 02861 Small. C 02862 Major. D 02863 Cranioplasty. D 02864 Encephalocoele (excluding frontal). C C C 02865 Few sutures. D 02867 Multiple sutures D 02873 Ventriculo-catemostomy. D 02873<	A A C C C C C C C C C C C C C C C C C C
Diagnostic/Therapeutic nerve block (unassociated with surgery) - either intercostal, or brachial, or peripheral, or stellate A	A A C C C C C C C C C C C C C C C C C C
O2853 DiagnosticTherapeutic nerve block (unassociated with surgery) - either intercostal, or brachial, or peripheral, or stellate A	A
Removal of skull tumour: with or without plastic repair: C 02855 Small. C 02857 Major. C Cepair of depressed fracture of skull: without brain laceration: 02859 Major. C 02800 Small. C CWith brain lacerations: 02861 Small. C 02862 Major. D 02863 Canloplasty. D 02864 Encephalocoele (excluding frontal). C Craniostarrossis 02865 Few sutures. C 02867 Few sutures. C 02868 Ventriculo-cistemostomy. D 02869 Ventriculo-cistemostomy. D 02871 Ventriculo-caval shunt. D 02873 Ventriculo-caval shunt. D 02875 Theoperitoneal C.S.F. shunt. D Aneurysm: repair: 02876 Repair of aneurysms or arteriovenous anomalies (Intracranial) Extracranial to intracranial vessel. D	
02855 Small. C 02857 Major. C Repair of depressed fracture of skull: without brain laceration: 02859 Major. C 02860 Small. C With brain lacerations: 02861 Small. C 02862 Major. D 02863 Cranioplasty. D 02864 Encephalocoele (excluding frontal). C Craniosterosis: 02865 Few sutures. C 02867 Multiple sutures C Shunt procedures: 02869 Ventriculo-cistemostomy. D 02869 Ventriculo-cistemostomy. D 02871 Ventriculo-caval shunt. D 02873 Ventriculo-caval shunt. D 02875 Theco-peritoneal C.S.F. shunt. D Aneurysm repair: 02876 Repair of aneurysms or arteriovenous anomalies (Intracranial) D 02877 Extracranial to intracranial vensel. D <td>c</td>	c
02857 Major. C Repair of depressed fracture of skull: without brain laceration: 02859 Major. C 02860 Small. C With brain lacerations: 02861 Small. C 02862 Major. D 02863 Cranioplasty. D 02864 Encephalocoele (excluding frontal). C Cranioplasty. D 02865 Few sutures. C 02867 Multiple sutures D Shunt procedures: 02869 Ventriculo-cisternostomy. D 02871 Ventriculo-caval shunt. D 02873 Ventriculo-peritoneal Shunt. D 02875 Theco-peritoneal C.S.F. shunt. D Aneurysm repair: 02876 Repair of aneurysms or arteriovenous anomalies (Intracranial) D 02877 Extracranial to Intracranial vessel. D 02878 Posterior fossa arteriovenous anomalies. D Neurectomy: 02879 Glossopharyngeal nerve. D	c
Repair of depressed fracture of skull: without brain laceration: 02859 Major. C 02860 Small . C With brain acerations: 02861 Small . C 02862 Major. D 02863 Craniplesty. D 02864 Encephalocoele (excluding frontal). C Craniosterosis: 02865 Few sutures. C 02867 Multiple sutures D Shunt procedures : 02869 Ventriculo-cisternostomy. D 02871 Ventriculo-peritoneal shunt. D 02873 Ventriculo-peritoneal shunt. D 02875 Theco-peritoneal C.S.F. shunt. D Aneurysm repair : D 02876 Repair of aneurysms or arteriovenous anomalies (Intracranial) . D 02877 Extracranial to intracranial vessel. D 02878 Posterior fosse arteriovenous anomalies. D Neuroctomy: 02879 Giossopharyng	00000000
02859 Major. C 02860 Small . C With brain Jacerations: 02861 Small. C 02862 Major. D 02863 Cranicolasty. D 02864 Encephalocoele (excluding frontal). C Cranicosteriosis: 02865 Few sutures. C 02867 Multiple sutures D Shunt procedures: 02869 Ventriculo-cisternostomy. D 02871 Ventriculo-cisternostomy. D 02872 Ventriculo-peritoneal shunt. D 02873 Ventriculo-peritoneal C.S.F. shunt. D Aneurysm repair: 02876 Repair of aneurysms or arteriovenous anomalies (Intracranial) D 02877 Extracranial to intracranial vessel. D 02878 Posterior fossa arteriovenous anomalies. D Neurectomy: O	0 0000 00
02860 Small . C With brain lacerations: 02861 Small . C 02862 Major. D 02863 Cranioplasty. D 02864 Encephalocoele (excluding frontal). C Craniosteriosis: 02865 Few sutures. C 02867 Multiple sutures D Shunt procedures : 02869 Ventriculo-cistemostomy. D 02871 Ventriculo-caval shunt. D 02873 Ventriculo-peritoneal shunt. D 02875 Theco-peritoneal C.S.F. shunt. D Aneurysm repair : 02876 Repair of aneurysms or arteriovenous anomalies (Intracranial) . D 02877 Extracranial to intracranial vessel. D 02878 Posterior fossa arteriovenous anomalies. D Neurectomy : D 02879 Glossopharyngeal nerve. D	0 0000 00
With brain lacerations: 02861 Small. C 02862 Major. D 02863 Cranioplasty. D 02864 Encephalocoele (excluding frontal). C Craniosterrosis: Case of multiple sutures. C 02867 Multiple sutures. D Shunt procedures: 02869 Ventriculo-cistemostomy. D 02871 Ventriculo-caval shunt. D 02873 Ventriculo-peritoneal shunt. D 02875 Theco-peritoneal C.S.F. shunt. D Aneurysm repair: 02876 Repair of aneurysms or arteriovenous anomalies (Intracranial) D 02877 Extracranial to intracranial vessel. D 02878 Posterior fossa arteriovenous anomalies. D Neurectomy: 02879 Giossopharyngeal nerve. D	0000
02861 Small. C 02862 Major. D 02863 Cranioplasty. D 02864 Encephalocoele (excluding frontal). C Craniosterosis: 02865 Few sutures. C 02867 Multiple sutures D Shunt procedures: 02869 Ventriculo-cistemostomy. D 02871 Ventriculo-peritoneal shunt. D 02873 Ventriculo-peritoneal S.F. shunt. D Aneurysm repair: 02876 Repair of aneurysms or arteriovenous anomalies (Intracranial) D 02877 Extracranial to intracranial vessel. D 02878 Posterfor fossa arteriovenous anomalies. D Neurectomy: 02879 Glossopharyngeal nerve. D	c c c
02863 Cranioplasty. D 02864 Encephalcocele (excluding frontal). C Craniosterosis: 02865 Few sutures. C 02867 Multiple sutures D Shunt procedures: 02869 Ventriculo-cistemostomy. D 02871 Ventriculo-caval shunt. D 02873 Ventriculo-pertioneal shunt. D 02875 Theco-peritoneal C.S.F. shunt. D Aneurysm repair: 02876 Repair of aneurysms or arteriovenous anomalies (Intracranial) D 02877 Extracranial to intracranial vessel. D 02878 Posterior fossa arteriovenous anomalies. D Neurectomy: 02879 Glossopharyngeal nerve. D	c c c
02863 Cranioplasty. D 02864 Encephalcocele (excluding frontal). C Craniosterosis: 02865 Few sutures. C 02867 Multiple sutures D Shunt procedures: 02869 Ventriculo-cistemostomy. D 02871 Ventriculo-caval shunt. D 02873 Ventriculo-pertioneal shunt. D 02875 Theco-peritoneal C.S.F. shunt. D Aneurysm repair: 02876 Repair of aneurysms or arteriovenous anomalies (Intracranial) D 02877 Extracranial to intracranial vessel. D 02878 Posterior fossa arteriovenous anomalies. D Neurectomy: 02879 Glossopharyngeal nerve. D	c c c
Craniostenosis: 02865 Few sutures. 02867 Multiple sutures Count procedures: 02869 Ventriculo-cistemostomy. 02871 Ventriculo-caval shunt. 02873 Ventriculo-peritoneal shunt. 02875 Theco-penitoneal C.S.F. shunt. Aneurysm repair: 02876 Repair of aneurysms or arteriovenous anomalies (Intracranial). 02877 Extracranial to intracranial vessel. 02878 Posterior fossa arteriovenous anomalies. Neurectomy: 02879 Glossopharyngeal nerve.	c c c
Craniostenosis: 02865 Few sutures. C 02867 Multiple sutures C 02869 Ventriculo-cistemostomy. C 02871 Ventriculo-caval shunt. C 02873 Ventriculo-peritoneal shunt. C 02875 Theco-penitoneal C.S.F. shunt. C 02876 Repair of aneurysms or arteriovenous anomalies (Intracranial). C 02877 Extracranial to intracranial vessel. C 02878 Posterior fossa arteriovenous anomalies. C 02879 Glossopharyngeal nerve. C 02879 Glossopharyngeal nerve.	C
02865 Few sutures. C 02867 Multiple sutures D Shunt procedures: 02869 Ventriculo-cistemostomy. D 02871 Ventriculo-caval shunt. D 02873 Ventriculo-peritoneal shunt. D 02875 Theco-peritoneal C.S.F. shunt. D Aneurysm repair: 02876 Repair of aneurysms or arteriovenous anomalies (Intracranial) D 02877 Extracranial to intracranial vessel. D 02878 Posterior fossa arteriovenous anomalies. D Neurectomy: 02879 Glossopharyngeal nerve. D	C
02867 Multiple sutures Shunt procedures: 02869 Ventriculo-cisternostomy. D 02871 Ventriculo-paritoneal shunt. D 02873 Ventriculo-peritoneal shunt. D 02875 Theco-peritoneal C.S.F. shunt. D Aneurysm repair: 02876 Repair of aneurysms or arteriovenous anomalies (Intracranial) D 02877 Extracranial to intracranial vessel. D 02878 Posterior fossa arteriovenous anomalies. D Neurectomy: 02879 Glossopharyngeal nerve. D	C
Shunt procedures: 02869 Ventriculo-cisternostomy. 02871 Ventriculo-caval shunt. 02873 Ventriculo-peritoneal shunt. 02875 Theco-peritoneal C.S.F. shunt. Aneurysm repair: 02876 Repair of aneurysms or arteriovenous anomalies (Intracranial). 02877 Extracranial to intracranial vessel. 02878 Posterior fossa arteriovenous anomalies. Descriptions of the procedure of the proced	
02869 Ventriculo-cistemostomy. D 02871 Ventriculo-caval shunt. D 02873 Ventriculo-peritoneal shunt. D 02875 Theco-peritoneal C.S.F. shunt. D Aneurysm repair: 02876 Repair of aneurysms or arteriovenous anomalies (Intracranial) D 02877 Extracranial to intracranial vessel. D 02878 Posterior fossa arteriovenous anomalies. D Neurectomy: 02879 Glossopharyngeal nerve. D	С
O2871 Ventriculo-caval shunt. D O2873 Ventriculo-peritoneal shunt. D O2875 Theco-peritoneal C.S.F. shunt. D Aneurysm repair: O2876 Repair of aneurysms or arteriovenous anomalies (Intracranial) . D O2877 Extracranial to intracranial vessel. D O2878 Posterior fossa arteriovenous anomalies. D Neurectomy: O2879 Glossopharyngeal nerve. D	С
02873 Ventriculo-peritoneal shunt. D 02875 Theco-peritoneal C.S.F. shunt. D Aneurysm repair: 02876 Repair of aneurysms or arteriovenous anomalies (Intracranial) D 02877 Extracranial to intracranial vessel. D 02878 Posterior fossa arteriovenous anomalies. D Neurectomy: 02879 Glossopharyngeal nerve. D	_
102875 Theco-peritoneal C.S.F. shunt. Aneurysm repair: 102876 Repair of aneurysms or arteriovenous anomalies (Intracranial)	C C
Aneurysm repair: 02876 Repair of aneurysms or arteriovenous anomalies (Intracranial)	C
02876 Repair of aneurysms or arteriovenous anomalies (Intracranial) D 02877 Extracranial to intracranial vessel. D 02878 Posterior fossa arteriovenous anomalies. D Neurectomy: 02879 Glossopharyngeal nerve. D	•
02877 Extracranial to intracranial vessel. D 02878 Posterior fossa arteriovenous anomalies. D Neurectomy: 02879 Glossopharyngeal nerve. D	c
12878 Posterior fossa arteriovenous anomalies. Neurectomy: 02879 Glossopharyngeal nerve. D	C
Neurectomy: 02879 Glossopharyngeal nerve.	č
02879 Glossopharyngeal nerve. D	
Ozor b Ozobopius jilgozi Novo.	С
	_
_	С
02881 Intracranial. D	C.
02884 Subtemporal section of the trigeminal nerve.	Ċ
02885 Trigeminal tractotomy.	C
O2886 Posterior fossa decompression with or without laminectomy with or without dural Insert in for Amold Chiari malformation or obstructive cysts e.g. Dandy Walker or parasites	С
02887 Vestibular nerve.	С
Posterior fossa tumour removal :	
O2889 Acoustic neuroma, benign cerebello-pontine tumours, meningioma, clivus meningioma, chordoma, chordoma, chordoma, cholesteatoma	.c
02891 Glioma, secondary deposits.	С
02893 Abscess.	-C
Excision of tumour of glomus jugulare:	
02895 Intracranial.	C
02897 Extracranial.	·C
02898 Hemispherectomy.	,C

Supratent	orial procedures :	Proc Grp	Ana Grp
Supratent	orial procedures :		
02899	Craniectomy for extra-dural haematoma or empyema	Ð	С
Craniotom	y for :		
02900	Extra-dural orbital decompression or excision of orbital tumour.	D	C
02901	Osteoplastic Flap for removal of: Meningioma, basal extracerebral mass, intra ventricular tumours, Pineal tumours, pituitary adenoma, total excision cranio-pharyngioma/ pharyngioma	D	С
02903	Abscess, Glioma.	D	C
02904	Haematoma, foreign body: Cerebral or cerebellar.	D	C
02905	Focal epilepsy: Excision of cortical scar.	D	C
02906	With anterior fossa meningocoele and repair of bony skull defect.	D D	C
02907	Temporal lobectomy.	D	C C
02908 02909	Torkildsen anastomosis. CSF-leaks.	Ď	č
02909	Removal of artenovenous malformation.	D	Č
	etic cerebral and spinal cord procedures:		
		D	В
02911 02913	First sitting. Repeat.	Č	В
02915	Transnasal hypophysectomy	Đ	Ċ
02916	Transfrontal hypophysectomy.	D	C
02917	Transnasal hypophyseal implants	С	С
Spinal op			
•	Laminectomy for spinal stenosis: At multiple levels	D	С
Laminecto			
02921	One level	С	С
02921	Multiple levels	Č	Č
Chordoto	·		
02923	Unilateral	С	С
02925	Open	Ď	C
Rhizotom	·		
02927	Extradural, but intraspinal	Đ	С
02928	Intradural:	D	Č
	of spinal cord tumour: intramedullar :		
02929	Posterior approach	D	С
02929	Antorio Interni proposeh	Ð	C
	ullary, but intradural:		
02931	Posterior approach	D	C
02932	Anterio-lateral approach	D	Č
02933	Intraspinal, but extradural: Posterior approach.	Ð	C
02935	Transcutaneous chordotomy .	С	С
02937	Repair of meningocele, involving nerve tissue	С	С
02938	Simple .	C	C
02939	Excision of arterial vascular malformations and cysts of the spinal cord	D	C
02940	Lumbar osteophyte removal	C	C
02941	Cervical or thoracic osteophyte removal	Đ	С
Carotis:		_	_
02951	Trauma	В	C
02953	For aneurysm (A.V. anomaly)	C C	C
02955	Removal of carotid body turnour (without vascular reconstruction).	Ų.	. •

Physical t	reatment methods:	Proc Grp	Ana Gŋp
Physical t	reatment methods:		
02970	Electro-convulsive treatment (ECT): Each time (See rule Va.).	A	В
02971	Intravenous anti-depressive medication through infusion: Per push in (Maximum 1 push in per 24 hours)	A	_
Psychiatr	c examination methods :		
02972	Narco-analysis (Maximum of 3 sessions per treatment): Per session	Α	
02973	Psychometry (specify examination): Per session (Maximum of 3 sessions per examination)	Α	
Thyroid:			
02983	Partial lobectomy.	С	С
02985	Total lobectomy.	С	С
02987	Subtotal thyroidectomy.	C	C
02989	Total thyroidectomy.	С	C
02991	Thyroglossal cyst or fistula excision.	8	B
Parathyro	id:		
02993	Exploration of parathyroid glands for hyperparathyroidism including removal.	D	С
Adrenals			
02995	Adrenalectomy: Unilateral.	C	С
02997	Bilateral exploration of adrenal glands: Including removal	D	С
Hypophys	is:		
02999	Transethmoidal hypophysectomy.	D	·C
03000	Transnasal hypophysectomy (see item 2915).	D	С
General:			
03001	Implantation of pellets (excluding cost of material) (excluding after-care).	Α	
Procedure	es performed in rooms :		
03002	Gonioscopy.	Α	•
03003	Fundus contact lens or 90 D lens examination	. A	
03004	Peripheral fundus examination with indirect ophthalmoscope	A	
03005	Endothelial cell count.	A	
03006	Keratometry.	A	
03007 03008	Potential acuity measurement	A A	
03010	Contrast sensitivity test. Orthoptic consultation.	Ä	
03011	Orthoptic subsequent sessions.	A	
03012	Pre-surgical retinal examination before retinal surgery	. A	•
03013	Ocular motility assessment comprehensive examination	Α	
03014	Tonometry per test with maximum of 2 tests for provocative tonometry (one or both eyes)	Α	
03015	Charting of visual field with manual perimeter.	A	
03016	Retinal threshold test without storage facilities	A	
03017	Retinal threshold test inclusive of computer disc storage for Delta or Statpak programs.	В	
03018	Retinal threshold trend evaluation (additional to item 3017)	A	
03019	Ocular muscle function with Hess screen or perimeter e investigations:	^	
•	•	Α	
03020 03021	Pachymetry: Only when own instrument is used, per eye. Only in addition to comeal surgery. Retinal function assessment including refraction after ocular surgery (within four months), maximum two examinations	Â	
03021	Digital fluorescein video angiography	В	В
03022	Digital indocyanine video anglography	B	В
03025	Electronic tonography.	A	
03027	Fundus photography.	, A	
03029	Anterior segment microphotography.	A	

		Drag Com	1 - a C - a
•	re investigations :	Proc Grp	Ana Grp
03031	Fluorescein angiography, for one or both eyes in one sitting (excluding colour photography).	A	
03032	Eyelid and orbit photography.	A	
03033	Interpretation of items 3022, 3023 and 3031 referred by other clinician	A	
03034	Determination of lens implant power per eye.	A	
03035	Where a minor procedure usually done in the consulting rooms requires a general anaesthetic or use of an operating theatre, an additional fee may be charged	A	
03036	Comeal topography: For pathological comeas only on special motivation. For refractive surgery - may be charged once pre-operative and once post-operative per sitting (for one or both eyes)	A	
Retina:			
03037	Surgical treatment of retinal detachment including vitreous replacement but excluding vitrectomy.	D	С
03039	Prophylaxis and treatment of retina and choroid by cryotherapy and/or diathermy and/or photocoagulation and/or laser per eye	В	В
03041	Pan retinal photocoagulation (per eye): done in one sitting.	С	В
03044	Removal of encircling band and/or buckling material	В	В
Cataract:	•		
03045	Intra-capsular.	C	В
03047	Extra-capsular (including capsulotomy).	С	В
03049	Insertion of lenticulus in addition to item 3045 or item 3047 (cost of lens excluded) (modifier 0005 not applicable)	Α	·B
03051	Needling or capsulotomy.	В	В
03052	Laser capsulotomy.	В	Α
03057	Removal of lenticulus.	С	В
03059	Insertion of lenticulus when item 3045 or item 3047 was not executed (cost of lens excluded).	С	₿
Glaucoma	ı:		
03061	Drainage operation.	С	B
03062	Implantation of aqueous shunt device/seton in glaucoma (procedural)	8	Α
03063	Cyclocryotherapy or cyclodiathermy.	В	В
03064	Laser trabeculoplasty.	В	В
03065	Removal of blood from anterior chamber.	В	В
03067	Goniotomy.	С	В
Intra-ocul	ar foreign body:		
03071	Anterior to Iris.	В	В
03073	Posterior to Iris (including prophylactic thermal treatment to retina)	С	В
Strabismu	is:		
03074	Adjustment of sutures if not done at the time of the operation. Additional fee for sterile tray (see item 0202)	Α	
03075	Operation on one or two muscles.	С	₿
03076	Operation on three or four muscles.	С	В
03077	Subsequent operation one or two muscles.	В	8
03078	Subsequent operation on three or four muscles	С	8
Globe:			
03079	Transcleral biopsy.	В	В
03080	Examination of eyes under general anaesthetic where no surgery is done	В	Α
03081	Treatment of minor perforating injury	В	В
03083	Treatment of major perforating injury	C	В
03085	Fnucleation or Evisceration	В	В
03087	Enucleation or Evisceration with mobile implant: Excluding cost of implant and prosthesis	C	В
03088	Hydroxyapetite insertion (additional to item 3087):	A	Α
03089	Subconjunctival injection if not done at time of operation	A	A
03091	Retrobulbar injection (if not done at time of operation)	A	Α
03092	External laser treatment for superficial lesions	A	_
03093	Treatment of tumors of retina or choroid by radioactive plaque and/or diathermy and/or cryotherapy and/or laser therapy and/or	С	-8
	photocoagulation		

Globe:		Proc Grp	Ana Grp
03095	Biopsy of vitreous body or anterior chamber contents	В	В
03096	Adding of air or gas in vitreous as a post-operative procedure or pneumoretinopexy	В	В
03097	Anterior vitrectomy	D	8
03098	Removal of silicon from globe	D	В
03099	Posterior vitrectomy including anterior vitrectomy, encircling of globe and vitreous replacement	Ď	C
03100	Lensectomy done at time of posterior vitrectomy	Ā	В
	Lensectorny durie at time of posterior vibostorny		-
Orbit:		_	_
03101	Drainage of orbital abscess	В	B .
03103	Removal of tumour	C	C
03105	Exenteration	D	C
03107	Orbitotomy requiring bone flap	C	C
03108	Eye socket reconstruction	C	В
03109	Hydroxyapetite implantation in eye cavity when evisceration or enucleation was done previously	D	C
03110	Second stage hydroxyapetite implantation	В	В
Cornea:			
03113	Fitting of contact lenses and instuctions to patient: Includes eye examination, first fitting of the contact lenses and further	С	
	post-fitting visits for 1 year	•	
03115	Fitting of only one contact lens and instructions to the patient: eye examination, first fitting of the contact lens and further post-fitting visits for one year included	С	
03118	Curettage of comea after removal of foreign body	Α	
03119	Tattooing.	Α	В
03121	Graft (Lamellar of fullthickness)	D	C
03122	Epikeratophakia.	D .	
03123	Insertion of intra-comeal or intrascleral prosthesis for refractive surgery.	С	В
03124	Removal of comeal stitches under microscope (maximum of 2 procedures) Additional fee for sterile tray (see item 0202)	Α	
03124	Keratectomy or conjuctival flap.	В	В
03127	Cauterization of comea (by chemical, thermal or cryotherapy methods).	Α	A
03128	Radial keratotomy or keratoplasty for astigmatism (cosmetic unless medical reasons can be proved).	С	В
03120	Pteryglum or conjunctival cyst or conjunctival tumor	Α	В
03131	Paracentesis	A ·	В
03132	Lamellar keratectomy (per eye) for refractive surgery (LK, ALK, MLK)	C	В
Ducts:	Equipped to detection () (but a) of the transfer of a series of the transfer		
	man () and the second of the	Α	Α
03133	Probing and/or syringing, per duct	Â	В
03135	Insertion of polythene tubes (additional): Unilateral	В	В
03137	Excision of lacrimal sac: Unliateral	Č	В
03139	• • •	Ä	Ā
03141	Sealing of punctum.	Ä	A
03143	Three-snip operation.	••	
Repair of	canaliculus:	ь	В
03145	Primary procedure.	В	R
03147	Secondary procedure.		U
Iris:		_	_
03149	Indectomy or indotomy by open operation as isolated procedure.	В	В
03151	Excision of iris tumour.	C	В
03153	iridectomy or iridotomy by laser or photo-coagulation as isolated procedure (maximum one procedure)	В	. B
03155	iridocyclectomy for tumour.	D	C
03157	Division of anterior synechiae as isolated procedure	В	В
Lids:			
03161	Тагѕоппарћу.	Α	. В
55.51			

			·
Lids:		Proc Grp	Ana-Grp
03163	Excision of superficial lid tumour.	A	В
03165	Repair of skin lacerations of the lid.	Ā	В
03167	Diathermy to wart on lid margin.	A	Ä
03169	Electrolysis of any number of eyelashes (per eye)	A	• •
03171	Excision of Meibomian cyst. Addisional fee for sterile tray (see item 0202).	A	Α
03173	Epicanthal folds.	В	В
03174	Botulinum toxin Injection for blepharospasm (+ item 0201 + item 0202)	Α	
03175	Botulinum toxin injection in extra-ocular muscles (+ item 0201+ item 0202)	Α	
03176	Lid operation for facial nerve paralysis including tarsormaphy but excluding cost of material.	С	В
Entropior	or ectropion by:		
03177	Cautery.	Α	Α
03179	Suture.	Α	В
03181	Open operation.	В	В
03183	Free skin, mucosal grafting or flap	С	В
Staged pr	ocedures for partial or total loss of eyelid		
03185	First stage.	С	С
03187	Subsequent stage.	С	С
03189	Full thickness eyelid laceration for tumour or injury: Direct repair	В	В
03191	Blepharoplasty: upper lids for improvement in function	В	B
Ptosis:			
03193	Repair by superior rectus, levator or frontalis muscle operation	С	В
Ptosis: by	lesser procedure e.g. sling operation:		
03195	Unilateral.	В	В
03197	Bilateral.	Ç	В
Conjuncti	va:		
03199	Repair of conjunctive by grafting.	В	В
03200	Repair of lacerated conjunctiva.	A	В
Major con	genital deformity reconstruction of external ear:		
03267	Unilateral	В	С
03269	Bilateral	č	Č
03270	Excision of superficial pre-auricular fistula	Ä	В
03272	Excision of complicated pre-auricular fistula.	В	В
External e			
03205	Removal of foreign body under general anaesthetic	Α	Α
Meatus at	resia:		
03215	Repair of stenosis of cartilaginous portion	С	В
03217	Congenital	Ď	Č
03219	Removal of osteoma from meatus: Solitary.	В	В
03221	Removal of osteoma from meatus: Multiple.	С	В
Middle ear	•		
03207	Unilateral myringotomy.	Α	В
03209	Bilateral myringotomy.	Α	В
03211	Unilateral myringotomy with insertion of ventilation tube	Α	8
03212	Bilateral myringotomy with insertion of unilateral ventilation tube.	Α	В
03213	Bilateral myringotomy with insertion of bilateral ventilation tubes.	В	В
03237	Exploratory tympanotomy	A	8
03243	Myringoplasty	В	В
03245	Functional reconstruction of tympanic membrane	D	С

Middle ear		Proc Gro	Ana Grp
03249	Stapedotomy and stapedectomy.	D	В
03257	Cortical mastoidectomy.	В	C
03259	Radical mastoidectomy (excluding minor procedures)	C,	C
03261	Muscle grafting to mastoid cavity without tympanoplasty	C	C
03263	Autogenous bone graft to mastoid cavity	C	C
03264	Tympanomastoidectomy.	D	C
03265	Reconstruction of posterior canal wall, following radical mastoid	D	C
03266	Gentamycin instillation into the middle ear for Méniére's disease (myringotomy and cost of material excluded)	Α	В
Facial ner	ve tests:		
03223	Percutaneous stimulation of the facial nerve.	Α	В
03224	Electroneurography (ENOG).	В	В
Exploration	on of facial nerve:		
03227	Exploration of tympanomastiod segment.	Ð	C
03228	Grafting of the tympanomastoid segment (including item 3227)	D	С
03230	Extratemporal grafting of the facial nerve.	D	C
03232	Facto-accessory or facto-hypoglossal anastomosis	В	С
Audiomet	ry:		
02691	Short latency brainstem evoked potentials (A.E.P.) neurological examination, single decibel unilateral	Α	
02692	Bilateral.	В	
02693	A.E.P. Audiological examination: unilateral at a minimum of 4 decibels	Ā	
02694	Silateral	В	
02695	Audiology 40Hz response: unilateral.	A	
02696	Bilateral.	A	
02697	Mid- and long latency auditory evoked potentials: unilateral .	Ä	
02698	Bilateral.	A	
02699	Electro-cochleography: unilateral	Α	•
02700	Bilateral	В	
02702	Total fee for audiological evaluation including bilateral A.E.P. and bilateral electro-cochleography	В	
03250	Otoacoustic emission (high risk patients only)	Α	
03273	Pure tone audiometry (air conduction)	Α	
03274	Pure tone audiometry (bone conduction with masking).	Α	
03275	Impedance audiometry (tympanometry).	Α	
03276	Impedance audiometry (stapedial reflex) - no charge for volume, compliance etc.	Α	
03277	Speech audiometry: Inclusive fee (speech audiogram, speech reception threshold, discrimination score).	Α	
03278	Recruitment tests: Inclusive fee (Bekesy, Fowler, etc.)	Α	
Balance to			
03251	Minimal caloric test (excluding consultation fee).	Α	
03252	Bithermal Halpike caloric test (excluding consultation fee)	A	
03253	Electro-nystagmography for spontaneous and positional nystagmus.	A	
03254	Video nystagmoscopy (monocular).	A	
03255	Caloric test done with electronystagmography	В	
03256	Video nystagmoscopy (binocular)	A	
03258	Otolith repositioning manoevre	A	Α
Inner ear	•		
03233	Labyrinthectomy via the middle ear or mastoid.	D	С
03240	Endolymphatic sec surgery	Ō	Č
03240	Fenestration and occlusion of the posterior semicircular canal (F.O.S.) for benign paroxysmal positioning vertigo (BPPV)	D	Č
03244	Cochlear implant surgery	D	Č
UJZ7U	overnous improve outgoty	-	=

Middel for	ssa approach (i.e transtemporal or supralabyrinthine):	Proc Grp	Ana Grp
Middel for	ssa approach (i.e transtemporal or supralabyrinthine):		
03229	Facial nerve: Exploration of the labyrinthine segment	D	С
05221	Facial nerve: Grafting of labyrinthine segment (graft removal and exploration of labyrinthine segment included)	Đ	Č
05222	Facial nerve surgery inside the internal auditory canal (if grafting required and harvesting of graft included)	D	C
05223	Vestibular neurectomy, removal of supralabyrinthine tumours, or similar procedures	D	C
05224	Removal of acoustic neuroma via the middle fossa approach	D	С
Translaby	rinthine approach:		
03239	Acoustic neuroma removal translabyrinthine	D	,C
05227		D	С
05229	Facial nerve surgery in the internal auditory canal, translabyrinthine (if grafting and graft removal included)	D	С
Transotic	approach to the cerebellopontine angle:		
05232	Removal of acoustic neuroma or cyst of the internal auditory canal	D	C
Infratemp	oral fossa approach type a:		
05235	Removal of tumour for the jugular foramen, internal carotid artery, petrous apex and large intratemporal tumours	D	С
Infratemp	oral fossa approach type b:		
05238	Removal of tumour of the petrous apex	Ð	С
05239	Removal of turnour of the clivus	D	С
Infratemp	oral approach type c:		
=	Removal of nasopharyngeal angiofibroma or carcinoma	D	С
05243	Removal of turnour from the infratemporal fossa, pterygopalatine fossa, parasellar region or nasopharynx	D	C
Subtotal p	petrosectomy:		
05246	Subtotal petrosectomy for removal of temporal bone tumour	D	∕C
05247	Subtotal petrosectomy for CSF leak and/or for total obliteration of the mastoid cavity	Ð	C
	omy and radical dissection of petromandibular fossa:		
05250	Partial mastoido-tympanectomy for malignancy of the deep lobe of the parotid gland.	D	-C
05251	Total mastoido-tympanectomy for more extensive malignancy of the deep lobe of the parotid gland	Ð	С
05252	Extended petrosectomy for extensive malignancy of the deep lobe of the parotid gland	Ð	С
Physical t	reatment:		
03279	Domiciliary or nursing home treatment (only applicable where a patient is physically incapable of attending the rooms, and the equipment has to be transported to the patient)	Α	
03280	Consultation units for specialists in physical medicine when treatment is given (per treatment)	Α	
03281	Ultrasonic therapy.	Α	
03282	Shortwave diathermy.	Α	
03284	Sensory nerve conduction studies	A	
03285	Motor nerve conduction studies	A	
03287	Spinal joint and ligament injection.	A	
03288	Epidural injection.	A A	
03289	Multiple injections - First joint.	A	
03290	Each additional joint.	Â	
03291 03292	Tendon or ligament injection. Aspiration of joint or intra-articular injection.	Ä	
03292	Aspiration or injection of bursa or ganglion	A	
03294	Paracervical nerve block.	A	
03295	Paravertebral root block - unilateral.	Α	
03296	Paravertebral root block - bilateral.	Α	
03297	Manipulation of spine performed by a specialist in Physical Medicine.	Α	
03298	Spinal traction.	Α	
03299	Manipulation of large joints under general anaesthesia: Hip	A	Α
03301	Muscle fatigue studies	Α	

Physical	treatment:	Proc Grp	Ana Grp
03302	Strength duration curve per session	Α	
03303	· · · · · · · · · · · · · · · · · · ·	В	
03304	All other physical treatments carried out: Complete physical treatment: Specify treatment (For subsequent treatments by a general practitioner, for the same condition within 4 months after initial treatment: A fee for the treatment only, is applicable: See general rules L and M)	A	
Interven	tional radiological procedures:		
05002	Percutaneous transluminal angioplasty: Aortic/IVC	В	В
05004	· · · · · · · · · · · · · · · · · · ·	В	В
05006	· · · · · · · · · · · · · · · · · · ·	8	В
05008	The state of the s	C	В
05010		Ċ	В
05014	• · · · · · · · · · · · · · · · · · · ·	D	
05016		C	
05018	· · · · · · · · · · · · · · · · · · ·	C	Α
05022		С	В
05030		Ċ	В
05031		В	Α
05033	•	Α	
05035	. , , , , , , , , , , , , , , , , , , ,	Α	
05036	y:	В	В
05037		В	
05038		D	С
05039		С	В
05040		D	C
05041	· · · · · · · · · · · · · · · · · · ·	С	В
05042	Carotico/Cavernous fistula/Head and neck AV fistula embolisation.	Ð	С
05043	Intracranial angioplasty	D	В
05044		С	В
05045	Hepatic arterial infusion catheter insertion	С	Α
05046	·	С	В
05047	Combined internal/external biliary drainage	B	В
05048	Biliary stent insertion.	D	В
05049	Percutaneous gall bladder drainage	Ç	В
05050	Percutaneous or renal gall bladder stone removal.	D	В
05058	Stent insertion: Aortic/IVC - including percutaneous transluminal angioplasty (PTA)	С	В
05060	Stent insertion: Illiac/subclavian/AV fistula - including percutaneous transluminal angioplasty (PTA)	C.	В
05062		C	В
05064	Stent insertion: Sub-popliteal - including percutaneous transluminal angiography (PTA)	С	В
05066	Stent insertion: Renal/Visceral/Brachiocephali - including percutaneous transluminal angioplasty (PTA)	Ð	В
05070	Stent insertion: Aorto-illiac stent graft - including percutaneous transluminal angioplasty (PTA)	D	В
05072		В	Α
05074		C	В
05076		D	В
05078	· · · · · · · · · · · · · · · · · · ·	B	A
05080		D	В
05082	• •	В	В
05084		C	Α
05086	·	A	
05088	Oesophageal stent insertion in radiology suite	В	A
05090	Tracheal stent insertion	В	Α

Interventional radiological procedures:		Proc Grp	Ana Grp
05091	GIT Balloon dilatation under fluoroscopy	В	Α
05092	Other GIT stent insertion	B	A
05093	Percutaneous gastrostomy in radiology suite	В	• •
05094	Cutting needle biopsy with image guidance	Ā	
05095	Chest drain insertion in radiology suite	A	
05096	Percutaneous cyst or tumour ablation (non aspiration)	B"	

AMENDMENT OF ITEMS OF SCHEDULE B

7. Items of Schedule B is hereby amended by the substitution thereof of the following Annexure:

"[Items of Schedule] <u>ANNEXURE 2 TO SCHEDULE</u> B

Item 1: Theatre fees [with] in respect [to] of a private and a private hospital patient[s], excluding an externally funded patient:

		[Community] Level 1 and 2 hospitals	[Regional and academic] <u>Level 3</u> hospitals
(a)	In-patients:		
	Basic Plus: per minute:	R144.00	R144.00
	First 60 minutes	R 6.00	R 7.50
	More than 60 minutes	R 8.14	R 10.00
<i>(b)</i>	[Out-patients] Outpatients: Basic Plus: (30 minutes regardless	R 70.00	R 70.00
	duration of operation)	R 54.00	R 54.00
(c)	After-hours levy:	R 89.00	R 89.00
	(In-patients and [out-patients] outpatients: Weekdays from 17:00 to 07:00 and Saturdays, Sundays and public holidays)	per operation	per operation

- Item 2: Radiology Services to a private and a private hospital patient[s] . excluding an externally funded patient: According to the scale of benefits.
- Item 3: After-hours levy is payable in respect of an [out-patients] outpatient attendance, and treatment in an emergency case[s], by a private and a private hospital patient, excluding an externally funded patient: During weekdays from 17:00 to 07:00 and Saturdays, Sundays and public holidays the levy amounts to 50% of the applicable tariff.
- Item 4: Intensive Care: A private and a private hospital patient, excluding an externally funded patient:
- Item 5: High Care: A private and a private hospital patient, excluding an externally funded patient:
- Item 6: The supply to a private and a private hospital patient, including a patient admitted to a closed hospital contemplated in section 58 (2) of the Ordinance, of orthopaedic and surgical appliances and sundry non-pharmaceutical items which have not been made available by the superintendentgeneral for supply to such a patient: Cost plus 30%.
- Item 7: The supply to
 - (a) a private and a private hospital patient, including a patient admitted to a closed hospital contemplated in section 58 (2) of the Ordinance, but excluding an externally funded patient, of medicine which has not been made available by the superintendent-general for supply to such a patient: Cost plus 100%;
 - (b) a private and a private hospital patient, excluding an externally funded patient, who is admitted as an in-patient to an academic hospital and treated by a medical practitioner who is on duty in

- the service of such hospital, of professional services: 30% of the general ward tariff for the full period of stay in the hospital;
- (c) a private and a private hospital patient, including a patient admitted to a closed hospital contemplated in section 58 (2) of the Ordinance, [if] of implanted prostheses which have not been made available by the superintendent-general for supply to such patient: Cost plus 15%;
- (d) a private and a private hospital patient, excluding an externally funded patient, of Occupational, Speech and Physiotherapy services: The scale of benefits;
- (e) a hospital patient, a private and a private hospital patient of orthotic or [prothetic] prosthetic aids: Tariffs as [approved] prescribed by the [Administrator] member of the Executive Council for Health;
- (f) a resident baby, resident child or lodger in respect of a private and a private hospital patient. excluding an externally funded patient; A daily tariff equal to the [out-patient] outpatient tariff applicable to a private patient at an [academic/regional] level 3 hospital;
- (g) a private and a private hospital patient, excluding an externally funded patient, of the taking of an [alactrocardiogram] electrocardiogram; The scale of benefits;
- (h) a private and a private hospital patient, excluding an externally funded patient, of the taking of an electro-encephalography: The scale of benefits;
- (i) a private and a private hospital patient, excluding an externally funded patient, of ultrasound examinations: The scale of benefits;
- (j) a patient companion of a hospital patient, a private and a private hospital patient, excluding an externally funded patient, of accommodation: A tariff equal to the tariff applicable to the patient being accompanied.
- (k) a foreign patient, excluding an externally funded patient, who visits the Republic of South Africa exclusively for medical treatment or the performance of elective procedures, of hospitalization: Double the tariff applicable to a private patient in terms of Schedule B of the Regulations.

Item 8: Use of hospital apparatus by a private [patients] and a private hospital patient[s] excluding an externally funded patient:

Croupettes: Per day or part thereof	R	8,00
Incubators: Per day or part thereof	R	14,00
Oxygen tents: Per day or part thereof	R	12,00
Bennett MA, Servo and Beares respirator, or equivalent (in ICU and high care ward only Per day or part thereof		14 00
Ter day or part mercor		17,00
CUSA	R5:	52,00
Lasers Argon (ophthalmic)	R17	71,00
Lasers – Co2 (surgical)	R2:	21,00
Oximeters (in theatre only)	R	24,00
Occutomes	R '	73,00
Lasers – YAG (ophthalmic)	R19	93,00
Lasers – YAG (surgical)	R24	40,00
Gastroscope (Fibreoptic/flexible only)	R 3	37,00

Monitors (3 channel) in ICU only:	
Per day or part thereof	R 36,00
Ventilators (Bennett PR2 or equivalent):	,
Per day or part thereof	R 26,00
Duodenoscope (Fibreoptic/flexible only)	R 37,00
Sigmoidoscope (Fibreoptic/flexible only)	R 37,00
Bronchoscope (Rigid or flexible)	R 19,00
Laringoscope (except when used for intubation)	R 19,00
Sinoscope (Fibreoptic/flexible only)	R 19,00
Electro-encephalography apparatus	R 68,00
Oesophagoscope	R 19,00
Laparoscope	R 19,00
Hysteroscope	R 19,00
Colposcope	R 19,00
Cysto Urethroscope	R 19,00
Arthroscope (with closed circuit television facilities and power tools)	R 37,00
Arthroscope (without the additional tools listed above)	R 19,00
Urological screening table (including all radiographical equipment)	R162,00

Item 9: Radiotherapy to a private and a private hospital patient[s]: According to the scale of benefits."


Application of regulations

- 8. The provisions of these regulations shall not apply to a person
 - (a) who is an in-patient on the day immediately preceding 1 November 2000; or
 - (b) whose admission and classification as an in-patient had been approved before 1 November 2000, and for the period ending on the date upon which he or she is discharged from the hospital concerned.

Short title and commencement

9. These regulations shall be called the Amendment Regulations relating to the classification of and fees payable by patients at provincial hospitals, and shall be deemed to have come into operation on 1 November 2000.





Department of Environmental Affairs and Tourism

Dog ate your Gazette? ... read it online



www.SA GdZettes.co.za

A new information Portal keeping you up to date with news, legislation, the Parliamentary programme and which is the largest pool of SA Gazette information available on the Web.

- · Easily accessible through the www!
 - Government Gazettes from January 1994
 - Compilations of all Indexes pertaining to the past week's Government Gazettes
 - All Provincial Gazettes from September 1995
 - Parliamentary Bills as of January 1999
- · Available in full-text, with keyword searching
- Sabinet Online scans, formats, edits and organize information for you. Diagrams and forms included as images.
- · No stacks of printed gazettes all on computer. Think of the storage space you save.
- · Offers Bill Tracker complementing the SA Gazettes products.

For easy electronic access to full-text gazette info, subscribe to the SA Gazettes from Sabinet Online. Please visit us at www.sagazettes.co.za



Tel: (012) 643-9500, Fax: (012) 663-3543, Toll free: 0800 11 8595, e-mail: corporate@sabinet.co.za, www: http://corporate.sabinet.co.za

IMPORTANT NOTICE

The

Gauteng Provincial Gazette Function

will be transferred to the

Government Printer in Pretoria

as from 2nd January 2002

NEW PARTICULARS ARE AS FOLLOWS:

Physical address:

Government Printing Works
149 Bosman Street
Pretoria

Postal address:

Private Bag X85 Pretoria 0001

New contact persons: Awie van Zyl Tel.: (012) 334-4523

Mrs H. Wolmarans Tel.: (012) 334-4591

Fax number: (012) 323-8805

E-mail address: awvanzyl@print.pwv.gov.za

Contact persons for subscribers:

Mrs S. M. Milanzi Tel.: (012) 334-4734 Mrs J. Wehmeyer Tel.: (012) 334-4753 Fax.: (012) 323-9574

This phase-in period is to commence from **November 2001** (suggest date of advert) and notice comes into operation as from **2 January 2002**.

Subscribers and all other stakeholders are advised to send their advertisements directly to the **Government Printing Works**, two weeks before the 2nd January 2002.

In future, adverts have to be paid in advance before being published in the Gazette.

HENNIE MALAN

Director: Financial Management Office of the Premier (Gauteng)



Looking for back copies and out of print issues of the Government Gazette and Provincial Gazettes?

The National Library of SA has them!

Let us make your day with the information you need ...

National Library of SA, Pretoria Division PO Box 397 0001 PRETORIA

Tel.:(012) 321-8931, Fax: (012) 325-5984

E-mail: infodesk@nlsa.ac.za



Soek u ou kopieë en uit druk uitgawes van die Staatskoerant en Provinsiale Koerante?

Die Nasionale Biblioteek van SA het hulle!

Met ons hoef u nie te sukkel om inligting te bekom nie ...

Nasionale Biblioteek van SA, Pretoria Divisie Posbus 397 0001 PRETORIA

Tel.:(012) 321-8931, Faks: (012) 325-5984

E-pos: infodesk@nlsa.ac.za

Printed by the Government Printer, Bosman Street, Private Bag X85, Pretoria, 0001, for the **Gauteng Provincial Administration**, Johannesburg Gedruk deur die Staatsdrukker, Bosmanstraat, Privaat Sak X85, Pretoria, 0001, vir die **Gauteng Provinsiale Administrasie**, Johannesburg