

## North West Noordwes

### **EXTRAORDINARY • BUITENGEWOON**

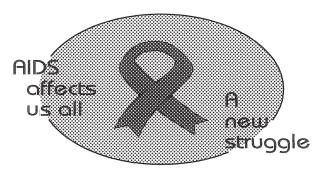
# PROVINCIAL GAZETTE PROVINSIALE KOERANT

**MAHIKENG** 

27 October 2021

27 Oktober 2021

### We all have the power to prevent AIDS



Prevention is the cure

AIDS HEWUNE

No: 8283

0800 012 322

DEPARTMENT OF HEALTH

N.B. The Government Printing Works will not be held responsible for the quality of "Hard Copies" or "Electronic Files" submitted for publication purposes

Vol: 264





#### **IMPORTANT NOTICE:**

THE GOVERNMENT PRINTING WORKS WILL NOT BE HELD RESPONSIBLE FOR ANY ERRORS THAT MIGHT OCCUR DUE TO THE SUBMISSION OF INCOMPLETE / INCORRECT / ILLEGIBLE COPY.


No future queries will be handled in connection with the above.

#### Contents

| No. | PROVINCIAL NOTICES • PROVINSIALE KENNISGEWINGS   | Gazette<br>No. | Page<br>No. |
|-----|--|----------------|-------------|
| 182 | North West Provincial Government: 2018/2019 North West MSA Sec 47 Report: Bokone Bophirima | 8283           | 3           |

## PROVINCIAL NOTICES • PROVINSIALE KENNISGEWINGS PROVINCIAL NOTICE 182 OF 2021





## **TABLE OF CONTENTS**

| Section 1  |     |
|--|-----|
| 1.1 Foreword by the MEC  |     |
| 1.2 Executive summary by the Head of Department                                    | 3   |
| 1.3 Legislative Background   | 4   |
| 1.4 Objective of the report  | 7   |
| 1.5 Source of information  |     |
| 1.6 Limitations in provincial reporting  |     |
| 1.7 SPATIAL PLANNING AND LAND USE  |     |
|  |     |
| Section 2  |     |
| 2.1 KPA 1: Basic Service Delivery and Infrastructure Development                   | 16  |
| 2.2 Service Delivery Access Levels   |     |
| 2.3 Road and Storm Water Infrastructure  |     |
| 2.4 Detailed 2018/19 analysis report on allocations, roll over and expenditure and | 25  |
|  |     |
| Dora and provincial allocation compliance of service delivery conditional grants   | 24  |
| (MIG)  |     |
| 2.4.1 Municipalities that have spent 100% of their 2018/19 MIG allocation          | 26  |
| 2.4.2 Municipalities affected by stopping of some of their MIG allocation during   | ~ ~ |
| 2018/2019 FY   |     |
| 2.4.3 Municipalities who received an extra allocation                              |     |
| 2.4.4 Municipalities that could not spent 100% and overall reasons thereof         |     |
| 2.4.5 Municipalities with balances to apply for roll-over                          | 28  |
| 2.5 Criteria for measuring under-performance Municipalities that under spent       |     |
| MIG below 80%  |     |
| 2.5.1 Status of Infrastructure and Project Management unit per municipality        | 29  |
| 2.5.2 PIG Expenditure  |     |
| 2.6 Criteria for measuring overall underperformance                                | 31  |
| 2.7 Impact of water services authorities and other service authorities             |     |
| (Eskom, Botshelo, etc)   | 32  |
| 2.8 Support Provided 2018/19   | 33  |
| 2.9 Overall Challenges encountered in 2018/19 and corrective measures undertaken   | 33  |
| 2.10 Future support plan for 2019/20   |     |
| 2.11 Human Settlement  |     |
|  |     |
| 3. KPA 2: Municipal Institutional Development and Transformation                   | 35  |
| 3.1 Human Resource Management  |     |
| 3.2 State of Disciplinary Action   |     |
| 3.3 Support Provided   |     |
| 3.4 Future Support   |     |
| 4. KPA 3: Local Economic Development (LED)   |     |
| 4.1 Status of LED Strategies and structures  | 40  |
| 4.2 Number of jobs created through LED initiatives and capital projects (MIG)      | 47  |
| 4.3 LED Support Achievements   | 48  |
| 4.4 Future Support   | 49  |
| 5 KPA 4: Municipal Financial Viability and Management                              | 50  |
|  |     |
| 5.1 Financial Management   |     |
| 5.1.1 Municipal Property Rates (MPRA)  | 50  |
| 5.1.2 COMPLIANCE TO MPRA: IN TERMS OF SECTION 14(2) FOR 2018/2019                  | E2  |
| FINANCIAL YEAR NORTH WEST PROVINCE: (18)2018/19 FINANCIAL YEAR                     | 52  |

| 5.1.3 Support Provided   | 56        |
|--|-----------|
| 5.1.4 Overall challenges encountered in 2018/19 and corrective measures undertaken | 56        |
| 5.1.5 Intended Support to remedy the challenges (support plan for 2019/20)         | 57        |
| 5.2 REVENUE MANAGEMENT   | 57        |
| 5.2.1 2018/19 Budget Outcomes  | 57        |
| 5.2.2 Cash Flow  | 60        |
| 5.2.3 Creditors Management   | 61        |
| 5.2.4 Debtors Management   | 62        |
| 5.3 Overall Under-Performance  |           |
| 5.4 Support Provided on Revenue Management   | 64        |
| 5.5 Conclusion   | 64        |
| 6. KPA 5: Good Governance and Public Participation                                 | 65        |
| 6.1.1 Integrated development plan (IDP) assessment                                 | 65        |
| 6.1.2 Ward Committees  |           |
| 6.1.3 ADOPTION OF POLICIES BY MUNICIPALITIES                                       | 83        |
| 6.1.4 Support Provided 2018/19   | 84        |
| 6.1.5 Future Intervention  | 84        |
| 6.1.6 CONCLUSION   |           |
| 6.1.7 RECOMMENDATIONS  | 84        |
| 6.2.1 MPAC functionality   | 85        |
| 6.2.2 MFMA SECTION 131 REPORT: ASSESSMENT OF MUNICIPAL AUDIT                       |           |
| ACTION PLANS   |           |
| 6.3 Support Provided   | 94        |
| 6.4 FUTURE INTERVENTION  |           |
| 6.5 Conclusion   |           |
| 6.6 Recommendations  |           |
| 6.7.SUPPORT PROVIDED TO ASSIST WITH SECTION 32 PROCESSES                           |           |
| 6.7.1 Circular 68/ Section 32 processes workshop and work sessions                 |           |
| 6.7.2 Methodology  | 18        |
| 6.7.3 Reasons for failure to comply with MFMA Section 32                           | 18        |
| 6.8 Tabling and Submission Of The Oversight Report                                 |           |
| 6.9 Conclusion   |           |
| 6.10 Anti-Corruption   |           |
| 6.11 Overall Challenges  |           |
| 6.12 Conclusion  |           |
| 6.13 Overall Under- Performing Municipalities on Good Governance 1                 |           |
| 6.14 DISASTER MANAGEMENT   |           |
| 7. Plan Of Action  |           |
| 7.1 Basic Service Delivery and Infrastructure Development                          |           |
| 7.2 Municipal Institutional Development and Transformation                         |           |
| 7.3 Local Economic Development (LED)   |           |
| 7.4 Municipal Financial Viability and Management                                   |           |
| 7.5 Good Governance and Public Participation                                       |           |
| 7.6 Disactor Management  | <b>F7</b> |

## **ACRONYMS**

| A               |   |        |  |
|-----------------|---|--------|--|
| AFS             | Annual Financial<br>Statements                | SDF    | Small Enterprise<br>Development Agency       |
| AGSA            | Auditor General of South<br>Africa            | SLA    | Service Level<br>Agreement                   |
| APP<br>AR       | Annual Performance Plan<br>Annual Report      | SMME   | Small Medium and<br>Micro Enterprise         |
| ARTG            | Analytical Reporting Template                 | SPLUMA | Spatial Planning and land use Management Act |
| <b>C</b><br>CWP | Community Work Programme                      | SOE    | State owned<br>Enterprise                    |
|                 | -   | T      |  |
| <b>D</b><br>DM  | District Municipality                         | TOR    | Terms of Reference                           |
| DORA            | Division of Revenue Act                       | М      |  |
| DRKK            | Dr Kenneth Kaunda                             | MTSF   | Medium Term Strategic                        |
| DRRSMDM         | Dr Ruth Segomotsi                             | 11131  | Framework                                    |
| ויוטויוכאאט     |   | MPAC   | Municipal Public                             |
|                 | Mompati District                              | MPAC   | Accounts Committee                           |
| _               |   | MCA    |  |
| F               | E: 11V  | MSA    | Municipal System Act                         |
| FN              | Financial Year                                | MISA   | Municipal                                    |
| I               |   |        | Infrastructure support Agency                |
| IDP             | Integrated Development Planning               | MEC    | Member of executive<br>Council               |
| IA              | Internal Audit                                | MM     | Municipal Manager                            |
|                 | The man radio                                 | MSCOA  | Municipal Standards                          |
|                 |   |        | Chart of Accounts                            |
| K               |   | MIG    | Municipal                                    |
| KPA             | Key Performance Areas                         |        | Infrastructure Grant                         |
| KPI             | Key Performance Indicator                     | MFMA   | Municipal Finance                            |
| KRA             | Key Result Area                               | MIS    | Management Act                               |
|                 |   | MPRA   | Management                                   |
| L               |   |        | Information System                           |
| LED             | Local Economic                                |        | Municipal Property                           |
|                 | Development                                   |        | Rates Act                                    |
| LG              | Local Government                              | N      |  |
| LUS             | Land Use Scheme                               | NMMDM  | Ngaka Modiri Molema                          |
| LGAS            | Local Government Anti                         |        | District Municipality                        |
| 20/10           | Corruption Strategy                           | NT     | National Treasury                            |
| S               | Corruption Strategy                           | NDP    | National Development<br>Plan                 |
| SALGA           | Couth African Local                           | NCOD   | National Council of                          |
|                 | South African Local<br>Government Association | NCOP   | Province                                     |
| SCM             | Supply Chain Management                       |        |  |
| SDBIP           | Service Delivery and                          | 0      |  |
|                 | Budget Implementation                         | OOP    | Office of the Premier                        |
|                 |   |        |  |

## **SECTION 1**

#### 1.1 Foreword by the MEC



The National Development Plan (NDP) envisions that by 2030 South Africa will have a state that is capable of playing a developmental and transformative role. In broad terms such a state intervenes to support and guide development in such a way that benefits accrues across society (especially the marginalised and poor). Drawing from the NDP chapter on a Capable and Developmental State, by 2030 North West Province will have a Developmental Local Government that is accountable, transparent, healthy and focused on citizen's priorities and capable of delivering high-quality services consistently and sustainably through cooperative governance and participatory democracy.

The Department's priority is to achieve the targets and priorities set out by the Local Government's Back to Basics Programme and as well as Municipalities must strive towards obtaining unqualified audit opinions. Of the 22 municipalities in the North West Province, 8 received Qualified, 11 Disclaimer, 1 Adverse and 2 Outstanding Audit. However, despite all the challenges faced by our Municipalities, the Local Government in the Province is striving within its capacity to improve the provision of basic services such as water, electricity, sanitation and refuse removal.

For the year under review, the Department has also registered significant progress in terms of implementation of outcome 9 and Back to Basics establishment phase, the highlights are summarized as follows:

#### Back to Basics Pillar 1: Public Participation: Putting People First

The Department believes that the people centred-approach to governance and development is a core part of building developmental state. On average, 100% ward committees in the province are functional.

Community Works Programme is implemented in 18 Municipalities and it created 8018 work opportunities for the year under review.

#### Back to Basics Pillar 2: Creating conditions for decent living

89% of households have access to a basic level of water, 88% households have access to a basic level of electricity, 62% households basic access to a basic level of sanitation while 66% households with access to a basic level of Solid Waste.

Back to Basics Pillar 3: Good Governance

All 22 Municipalities submitted their Integrated Development Plan (IDP) during the year under review.

#### **Back to Basics Pillar 4 : Sound Financial Management**

All the Local (18) municipalities were assisted with the implementation of the Local Government: Municipal Property rates Act, 2004. Eight (8) municipalities have not submitted their Oversight Reports on the Annual reports for 2018/19 financial year.

1

#### **Back to Basics Pillar 5: Building Capable Institutions and Administrations**

Six (6) Municipal Manager and eight (8) Chief Financial Officers were vacant for 2018/19. This is report on the performance of Municipalities in the North West Province in respect of the 2018/19 Financial year, it has been compiled in accordance with the provisions of the Section 47of the Local Government: Municipal Systems Act(Act 32 of 2000). It is a consolidated report that is, to a large extent based on the Annual Reports prepared by individual Municipalities in terms of Section 121 Municipal Finance Management Act and Secondary Information from Department and AGSA.

Hon.

MEC for cooperative governance, human settlement and traditional affairs

#### 1.2 Executive summary by the Head of Department



The report presents an analysis conducted and a comparison of past and current progress on municipal performance. This is followed by a brief assessment summary Analysis of Performance and best-Practices Identified.

This Annual Performance Report for 2018/19 financial year is in compliance with section 47 of the Local Government Municipal Systems Act. (Act No. 32 of 2000).

The report measures the progress made by the Local Government Provincially in meeting its constitutional mandate to, namely:

- (a) To provide a democratic and accountable government for local communities;
- (b) Ensure that services are provided to the community in a sustainable manner;
- (c) Promote social and economic development;
- (d) Promote safe and healthy environment; and
- (e) Encourage the involvement of communities and community organizations in the matters of Local Government [section 152 (1) RSA Constitution 1996]

The overall performance was measured based on three (3) Key Performance Areas (KPA) which are as follows:

#### **SERVICE DELIVERY**

Municipal Infrastructure Grant (MIG): The total budget for Municipalities for the province for the period 2018/2019 amounted to R1 723 707 000 (2017:2018 R1 790 650 000) with a total expenditure of R1 563 107 464 (2017:2018 R1 586 751 949) amounting to 91% of the budget spent and which increased as compared to 17/18 which was 89%. MIG Expenditure per district ranges from average 82% - 94%.

#### **COMMUNITY ENGAGEMENTS**

Ward committees functionality has increased as compared to the previous years, 100% during the year under review 2018/19 at 100%, 2017/18 at 79%

Number of Community Works Programme (CPW) work opportunities created in the province by Municipalities are 8018 as compared to 2017/2018.

#### **FINANCIAL MANAGEMENT**

Creditors Dr. Kenneth Kaunda District Municipality have the highest creditors in the province followed by Bojanala Platinum District Municipality. All 22 municipalities submitted their Integrated Development Plan (IDP's).

Thank you

MR. PE MOTOKO HEAD OF DEPARTMENT

3

HOUSE NO. 1 LOWE COMPLEX, OLD PARLIAMENT, MMABATHO, 2735 CHIEF DIRECTORATE: TRADITIONAL AFFAIRS PRIVATE BAG X2005, MMABATHO, 2735

2ND FLOOR WEST WING, UNIVERSITY DRIVE GARONA BUILDING PRIVATE BAG X 2145, MMABATHO, 2735


3366 BESEMMER STR TELKOM BUILDING INDUSTRIAL SITE MAFIKENG, 2745 PRIVATE BAG X 2145, MMABATHO, 2735

NWDC CNR, UNIVERSITY & PROVIDENT DRIVE PRIVATE BAG X 2145, MMABATHO, 2735


TEL: +27 (18) 388 4824/5 FAX: +27 (18) 388 4913

#### 2018/2019 NORTH WEST MSA SEC 47 REPORT

BOKONE BOPHIRIMA CONSOLIDATED PERFORMANCE REPORT ON MUNICIPALITIES



http://www.nwpg.gov.za/humansettlements/site/documents/reports/
North West MSA SEC47 Report 2018 2019.pdf



Printed by and obtainable from the Government Printer, Bosman Street, Private Bag X85, Pretoria, 0001.

Contact Centre Tel: 012-748 6200. eMail: info.egazette@gpw.gov.za

Publications: Tel: (012) 748 6053, 748 6061, 748 6065

Also available at the *North-West Province*, Private Bag X2036, Mmabatho, 8681. Tel. (0140) 81-0121.